



Stephen A. Malizia, Town Administrator · smalizia@hudsonnh.gov · Tel: 603-886-6024 • Fax: 603-598-6481

- To: Board of Selectmen
- From: Steve Malizia

Date: October 12, 2016

Re: FY 2018 Town Operating Budget

At the budget parameter setting meeting in August, the Board of Selectmen directed department heads to submit budgets with a zero percent increase (0%). Other major items or new initiatives were to be addressed separately for the Board's consideration, either as a request outside of the department budget or in the form of a warrant article. The department heads submitted an operating budget that equals \$31,231,236 including sewer, water and library budget requests. Offsetting non-property tax revenues have been budgeted in the amount of \$14,442,908. The operating budget as prepared by the department heads yields an estimated Town tax rate of \$6.30 per thousand, a \$0.03 cent decrease compared to this year's estimated Town tax rate of \$6.33 per thousand. There are also several warrant articles that have been submitted and they add an additional \$0.04 cents to the tax rate per thousand.

The Town is also negotiating successor contracts with the Hudson Police Employees Association and the Hudson Highway Department. The costs for these contracts have not been included in this budget document as an agreement has not been reached with these bargaining units.

/A#	Warrant Articles	Budget Request	Board of Selectmen Changes	BOS Proposed FY2018	Current Year Tax Impact	Tax Rate Impact	Funding Source
Α	General Fund Operating Budget (includes Libr and Cons)	25,186,313	0	25,186,313	16,788,328	\$6.30	
В	Sewer Fund Operating Budget	1,908,513		1,908,513		\$0.00	Sewer Fund
С	Water Fund Operating Budget	4,136,410		4,136,410		\$0.00	Water Fund
D	Wage and Benefit Increase for Town Clerk/Tax Collector	1,307		1,307	1,307	\$0.00	
Ε	Wage and Benefit Increase for FT Employees of Rodgers Mem Library	8,925		8,925	8,925	\$0.00	
F	Part-time to Full-time for Senior Services Coordinator	19,807		19,807	19,807	\$0.01	
G	Funding for CRF from Unassigned Fund Balance	357,000		357,000		\$0.00	From UFB
Η	Discontinue Old CRF	0		-		\$0.00	
Ι	Construction of New Fire Station	2,979,405		2,979,405	79,405	\$0.03	Bond
J	Ambulance Replacement	200,000		200,000		\$0.00	CRF
K	Pumper Replacement	550,000		550,000		\$0.00	CRF/UFB
\mathbf{L}				-		\$0.00	
Μ				-		\$0.00	
Ν				-		\$0.00	
	Total Warrant Articles	35,347,680	-	35,347,680	16,897,772	\$6.34	0.1%

State Code	e Dept #	DEPARTMENT	Actual Expenditures FY 2016	Approved Budget FY 2017	Dept. Head Request FY 2018	Board of Selectmen Changes FY 2018	Board of Selectmen Proposed FY 2018	% Increase	% of Tax \$
	General								
4199		Trustees of Trust Funds	2,363	3,870	3,871		3,871	0.0%	
4195	5025	Cemetery Trustees	604	1,260	1,260		1,260	0.0%	
4140	5030	Town Clerk/Tax Collector	364,219	359,816	378,033		378,033	5.1%	
4140		Moderator	13,206	23,603	10,810		10,810	-54.2%	
4140	5042	Supervisor of The Checklist	2,718	4,662	4,888		4,888	4.8%	
4199	5045	Cable Utility Committee (trnsf to Comm TV Revolving Fund)	301,001	0	0		0	0.0%	
4199	5050	Town Treasurer	8,074	8,074	8,074		8,074	0.0%	
4199	5055	Sustainability Committee	940	4,400	4,400		4,400	0.0%	
4520	5063	Benson Park Committee	15	1,200	1,200		1,200	0.0%	
4199		Municipal Budget Committee	730	927	925		925	-0.2%	
4199		IT - Town Clerk/Tax Collector	4,558	2,700	3,000		3,000	11.1%	
4199	5080	Ethics Committee	0	100	100		100	0.0%	-
		TOTAL TOWN OFFICERS	698,429	410,612	416,561	0	416,561	1.4%	2%
4130	5110	Board of Selectmen/Administration	361,717	348,138	357,143		357,143	2.6%	
4194	5120	Town Hall Operations	93,943	90,127	89,861		89,861	-0.3%	
4194		Hudson Community Center	57,055	51,480	51,520		51,520	0.1%	
4194	5135	Senior Center Facility	14,035	17,550	17,550		17,550	0.0%	
4442	5151	Town Poor	61,319	100,900	90,000		90,000	-10.8%	
4130	5177	IT - Town Admin	775	700	700		700	0.0%	
		TOTAL ADMINISTRATION	588,844	608,895	606,774	0	606,774	-0.3%	2%
4153	5200	LEGAL	162,760	156,500	154,660		154,660	-1.2%	1%
4150	5310	Finance Administration	171,681	177,315	180,677		180,677	1.9%	
4150	5320	Accounting	243,511	254,514	260,541		260,541	2.4%	
4150	5377	IT - Finance	1,801	1,800	1,800		1,800	0.0%	
		TOTAL FINANCE	416,993	433,629	443,018	0	443,018	2.2%	2%
4150	5330	INFORMATION SERVICES	587,509	596,747	635,284		635,284	6.5%	3%
4152	5410	Assessing	407,266	347,521	353,167		353,167	1.6%	
4152	5477	IT - Assessing	12,462	12,400	12,400		12,400	0.0%	_
		TOTAL ASSESSING	419,729	359,921	365,567	0	365,567	1.6%	1%

State Code	Dept #	DEPARTMENT	Actual Expenditures FY 2016	Approved Budget FY 2017	Dept. Head Request FY 2018	Board of Selectmen Changes FY 2018	Board of Selectmen Proposed FY 2018	% Increase	% of Tax \$
(212			55.005	50.145	55 (10)		55 (10)	5.00/	
4312	5515	Highway Facility	55,227	59,145	55,648		55,648	-5.9%	
4312	5551	Highway Administration	240,873	231,366	234,020		234,020	1.1%	
4312	5552	Streets	2,670,801	2,773,432	2,680,503		2,680,503	-3.4%	
4312	5553	Equipment Maintenance	441,678	387,037	419,315		419,315	8.3%	
4312	5554	Drainage	507,977	502,205	513,945		513,945	2.3%	
4321	5555	Solid Waste Management	248	0	0		0	0.0%	
4312	5556	Grounds Maintenance	35,029	20,000	20,000		20,000	0.0%	
4312	5563	Benson Park Operations	50,200	47,122	47,998		47,998	1.9%	
4312	5577	IT - Highway	481	2,200	2,200		2,200	0.0%	
		PUBLIC WORKS DEPT.	4,002,515	4,022,507	3,973,629	0	3,973,629	-1.2%	16%
4191	5571	Planning	195,993	196,670	216,722		216,722	10.2%	
4191	5572	Planning Board	8,203	10,050	10,050		10,050	0.0%	
4311	5585	Engineering	311,252	317,472	303,769		303,769	-4.3%	
4191		IT - Land Use	4,104	5,300	5,300		5.300	0.0%	
11/1	5211	LAND USE DIVISION	519,551	529,492	535,841	0	535,841	1.2%	2%
4210	5610	Police Administration	290,436	295,119	310,623		310,623	5.3%	
4210	5615	Police Facility Operations	273,977	259,811	258,505		258,505	-0.5%	
4210	5620	Police Communications	649,245	633,436	644,938		644,938	1.8%	
4210	5630	Police Patrol	5,420,691	5,369,477	5,550,771		5,550,771	3.4%	
4210	5640	Investigations	8,529	9,200	14,670		14,670	59.5%	
4414	5650	Animal Control	97,355	105,686	108,478		108,478	2.6%	
4210	5660	Information Services	232,344	237,194	241,857		241,857	2.0%	
4210	5671	Support Services	78,200	79,875	79,875		79,875	0.0%	
4210	5672	Crossing Guards	53,944	55,352	55,352		55,352	0.0%	
4210	5673	Prosecutor	221,735	255,303	283,541		283,541	11.1%	
4210	5677	IT - Police	77,822	85,045	85,045		85,045	0.0%	
		POLICE DEPARTMENT	7,404,278	7,385,498	7,633,655	0	7,633,655	3.4%	31%

			riscal Year 2018 I	Suagei					
State Code	• Dept #	DEPARTMENT	Actual Expenditures FY 2016	Approved Budget FY 2017	Dept. Head Request FY 2018	Board of Selectmen Changes FY 2018	Board of Selectmen Proposed FY 2018	% Increase	% of Tax \$
4220	5710	Fire Administration	608 852	606 010	645 714		645 714	6 60/	
4220	5710	Fire Facilities	608,853 154,350	606,010 123,123	645,714 116,432		645,714 116,432	6.6% -5.4%	
4220	5720	Fire Communications	326,117	334,484	360,670		360,670	-3.4%	
4220	5720	Suppression	4,034,577	4,003,767	4,155,742		4,155,742	3.8%	
4220	5730 5740	Inspectional Services (combined)	354,458	385,185	4,135,742		4,135,742	4.6%	
4220	5740	Zoning	127,486	136,654	137,025		137,025	0.3%	
4220	5745	Zoning Board of Adjustments	5,610	5,000	5,900		5,900	18.0%	
4220	5750	Ambulance	128,088	193,861	194,352		194,352	0.3%	
4220		Fire Alarm	2,925	4,586	3,746		3,746	-18.3%	
4220	5770	Emergency Management	4,963	8,870	8,943		8,943	0.8%	
4220		IT - Fire	29,910	38,077	38,077		38,077	0.0%	
1220	5111	FIRE DEPARTMENT	5,777,336	5,839,617	6,069,345	0	6,069,345	3.9%	24%
4520	5810	Recreation Administration	141,761	134,774	162,358		162,358	20.5%	
4520	5815	Merrifield Park	869	1,060	960		960	-9.4%	
4520	5815	Supervised Play	114,002	103,121	106,271		106,271	3.1%	
4520	5822	Robinson Pond	2,750	3,583	3,643		3,643	1.7%	
4520	5824	Ballfields	31,564	25,315	25,265		25,265	-0.2%	
4520	5825	Instructional Tennis	4,330	4,906	4,396		4,396	-10.4%	
4520	5826	Lacrosse	14,236	14,966	14,111		14,111	-5.7%	
4520	5831	Winter Basketball	51,632	51,323	52,733		52,733	2.7%	
4520	5834	Soccer League	11,433	12,781	13,193		13,193	3.2%	
4520	5835	Senior Operations	36,213	36,523	36,220		36,220	-0.8%	
4520	5836	Teen Dances	1,557	2,040	2,040		2,040	0.0%	
4520	5839	Community Activities	6,018	5,840	5,990		5,990	2.6%	
4520		IT - Recreation	1,433	1,836	1,836		1,836	0.0%	
		RECREATION DEPARTMENT	417,799	398,068	429,016	0	429,016	7.8%	2%
4196	5910	Insurance	454,632	458,000	503,000		503,000	9.8%	
4199		Community Grants	90,893	88,026	88,026		88,026	0.0%	
4583		Patriotic Purposes	4,745	5,600	5,600		5,600	0.0%	
4199	5940	Other Expenses	92,308	189,800	167,850		167,850	-11.6%	
4220	5960	Hydrant Rental	276,970	277,000	277,000		277,000	0.0%	
4321	5970	Solid Waste Contract	1,518,019	1,556,395	1,556,395		1,556,395	0.0%	
		TOTAL NON DEPARTMENTAL	2,437,568	2,574,821	2,597,871	0	2,597,871	0.9%	10%
	TOTAL	GENERAL FUND BUDGET	23,433,310	23,316,307	23,861,221	0	23,861,221	2.3%	1
4326	5561	Sewer Billing & Collection	145,973	148,927	152,061		152,061	2.1%	
4326	5562	Sewer Operation & Maintenance	967,749	931,075	955,452		955,452	2.6%	
4326	5564	Sewer Capital Projects	519,688	421,000	801,000		801,000	90.3%	-
	TOTAL	SEWER FUND BUDGET	1,633,410	1,501,002	1,908,513	0	1,908,513	27.1%	
4332	5591	Water - Administration	228,016	224,250	232,358		232,358	3.6%	
4332	5592	Water - Ops & Maintenance	1,188,509	1,157,417	1,584,051		1,584,051	36.9%	
4335	5593	Water - Supply	1,183,800	703,075	858,902		858,902	22.2%	
4711/4721		Water - Debt Service	1,566,947	1,513,699	1,461,099		1,461,099	-3.5%	_
	TOTAL	WATER FUND BUDGET	4,167,272	3,598,441	4,136,410	0	4,136,410	15.0%	
4550	5060	Library	1,004,779	1,021,411	1,076,927		1,076,927	5.4%	4%
4619	5586	Conservation Commission	99,220	46,763	48,863		48,863	4.5%	0%
		TOTAL BUDGET	30,337,991	29,483,924	31,031,934	0	31,031,934	5.3%	100%

		Actual Expenditures	Approved Budget	Dept. Head Request	Board of Selectmen Changes	Board of Selectmen Proposed		
State Code Dept	# DEPARTMENT	FY 2016	FY 2017	FY 2018	FY 2018	FY 2018	% Increase	% of Tax \$
WA#	Warrant Articles							
A	General Fund Operating Budget (includes Libr and Cons)	24,537,308	24,384,481	24,987,011	0	24,987,011		
В	Sewer Fund Operating Budget	1,633,410	1,501,002	1,908,513	0	1,908,513		
С	Water Fund Operating Budget	4,167,272	3,598,441	4,136,410	0	4,136,410		
D	Wage and Benefit Increase for Town Clerk/Tax Collector			1,307		1,307		
Ε	Wage and Benefit Increase for FT Employees of Rodgers N	Aem Library		8,925		8,925		
F	Part-time to Full-time for Senior Services Coordinator	2		19,807		19,807		
G	Funding for CRF from Unassigned Fund Balance			357,000		357,000		
Н	Discontinue Old CRF			-		0		
I	Construction of New Fire Station			2,979,405		2,979,405		
J	Ambulance Replacement			200,000		200,000		
К	Pumper Replacement			550,000		550,000		
L						0		
Μ						0		
Ν						0		
						0		
	Anticipated 11% Increase to Health Insurance			199,302		199,302		
	PRIOR Warrant Articles not in Operating Budget							
603	2 Dev. Of Benson Prop		98,000.00					
605	-		85,343.00					
605			79,829.00					
606			78,662.00					
606	-		32,562.00					
620			23,982.00					
620	4 PT IT Entry Level Tech		28,073.00					
620	5 Lining Central St. Bridge		160,000.00					
620	6 CRF for Water Utility (from WUFB)		100,000.00					
620	7 Funding CRF from Unassigned FB		285,000.00					
	TOTAL APPROPRIATIONS	30,337,991	30,455,375	35,347,680	0	35,347,680		
			-					
	TAX IMPACT ANALYSIS							
	Less: Non-Property Tax Revenue		(14,486,375)	(19,198,908)		(19,198,908)		
	Add: Overlay		200,000	200,000		200,000		\$0.07
	Add: War Service Credits	_	549,000	549,000		549,000		\$0.21
	NET TAX IMPACT	=	16,718,000	16,897,772	0	16,897,772		_
	TOWN VALUATION		2,641,720,555	2,666,720,555		2,666,720,555	0.9%	\$0.06
	ESTIMATED TOWN TAX RATE		\$6.33	\$6.34		\$6.34	\$0.01	
	Town Tax Rate Percent Increase/(Decrease)			0.1%		0.1%		

_			7		J NIT					
				Cown of Hu	,					
]	Fiscal Yea	r 2018 Pere	cent Change	Report				
		Labor and	Benefits all	(100's)	Oper	ating Expen	ses	Board of Selectmen Preliminary Bu		
					<u> </u>	01				
		FY17	<u>FY18</u>	% Change	FY17	FY18	% Change	<u>FY17</u>	<u>FY18</u>	% Change
General F	und									
5020	Trustees of Trust Funds	754	754	0%	3,116	3,117	0%	3,870	3,871	0.0%
5025	Cemetery Trustees				1,260	1,260	0%	1,260	1,260	0.0%
5030	Town Clerk/Tax Collector	307,906	326,423	6%	51,910	51,610	-1%	359,816	378,033	5.1%
5041	Moderator	10,603	3,085	-71%	13,000	7,725	-41%	23,603	10,810	-54.2%
5042	Supervisor of The Checklist	4,166	4,392	5%	496	496	0%	4,662	4,888	4.8%
5050	Town Treasurer	8,074	8,074	0%				8,074	8,074	0.0%
5055	Sustainability Committee				4,400	4,400	0%	4,400	4,400	0.0%
5063	Benson Park Committee			ļ ļ	1,200	1,200	0%	1,200	1,200	0.0%
5070	Municipal Budget Committee			 	927	925	0%	927	925	-0.2%
5077	IT - Town Officers				2,700	3,000	11%	2,700	3,000	11.1%
5080	Ethics Committee			201	100	100	0%	100	100	0.0%
	TOTAL TOWN OFFICERS	331,503	342,728	3%	79,109	73,833	-7%	410,612	416,561	1.4%
5110	Board of Selectmen/Administration	307,868	316,866	3%	40,270	40,277	0%	348,138	357,143	2.6%
5110	Town Hall Operations	45,577	46,961	3%	40,270	40,277	-4%	90.127	89.861	-0.3%
5120	Hudson Community Center	20,290	21,120	3% 4%	31,190	30,400	-4%	51,480	51,520	-0.5%
5135	Senior Ctr/Cable Facility	20,290	21,120	4 70	17,550	17,550	-3%	17,550	17,550	0.1%
5155	Town Poor				100,900	90.000	-11%	100,900	90.000	-10.8%
5177	IT - Town Admin				700	700	0%	700	700	0.0%
5177	TOTAL ADMINISTRATION	373,735	384,947	3%	235,160	221,827	-6%	608,895	606,774	-0.3%
		010,100	201,217	570	200,100	221,027	070	000,052	000,774	0.070
5200	LEGAL				156,500	154,660	-1%	156,500	154,660	-1.2%
					, í	,		,	/	
5310	Finance Administration	133,615	136,978	3%	43,700	43,699	0%	177,315	180,677	1.9%
5320	Accounting	243,814	249,841	2%	10,700	10,700	0%	254,514	260,541	2.4%
5377	IT - Finance				1,800	1,800	0%	1,800	1,800	0.0%
	TOTAL FINANCE	377,429	386,819	2%	56,200	56,199	0%	433,629	443,018	2.2%
5330	INFORMATION SERVICES	357,385	397,173	11%	239,362	238,111	-1%	596,747	635,284	6.5%
5410	Assessing	270,870	277,114	2%	76,651	76,053	-1%	347,521	353,167	1.6%
5477	IT - Assessing				12,400	12,400	0%	12,400	12,400	0.0%
	TOTAL ASSESSING	270,870	277,114	2%	89,051	88,453	-1%	359,921	365,567	1.6%
5515		14.045	11.040		11.000	11.000	001	50.145	FF (10)	E 004
5515	Highway Facility	14,845	11,348	10/	44,300	44,300	0%	59,145	55,648	-5.9%
5551	P.W. Administration	225,731	228,385	1%	5,635	5,635	0%	231,366	234,020	1.1%
5552	Streets	1,136,657	1,102,944	-3% 0%	1,636,775 189,050	1,577,559 221,050	-4% 17%	2,773,432 387,037	2,680,503 419,315	-3.4% 8.3%
5553 5554	Equipment Maintenance Drainage	197,987 416,589	198,265 401,195	-4%	85,616	112,750	32%	502,205	513,945	2.3%
5556	Grounds Maintenance	410,389	401,195	-4%	20,000	20,000	32% 0%	20,000	20,000	0.0%
5563	Benson Park Operations	14,722	15,848	8%	32,400	32,150	-1%	47,122	47,998	1.9%
5577	IT - Highway	14,122	13,040	0 /0	2,200	2,200	-1%	2,200	2,200	0.0%
5511	PUBLIC WORKS	2,006,531	1,957,985	-2%	2,200	2,200	0%	4,022,507	3,973,629	-1.2%

			ſ	own of Hu	dson, NH					
		I	Fiscal Year	2018 Perc	ent Change	Report				
		Labor and	l Benefits all	(100's)	's) Operating Expenses			Board of Selectmen Preliminary Budge		
		FY17	FY18	% Change	FY17	FY18	% Change	FY17	FY18	% Change
5571	Planning	172,871	192,923	12%	23,799	23,799	0%	196,670	216,722	10.2%
5572	Planning Board				10,050	10,050	0%	10,050	10,050	0.0%
5585	Engineering	243,458	232,486	-5%	74,014	71,283	-4%	317,472	303,769	-4.3%
5277	IT - Community Development				5,300	5,300	0%	5,300	5,300	0.0%
	LAND USE DIVISION	416,329	425,409	2%	113,163	110,432	-2%	529,492	535,841	1.2%
5610	Police Administration	244,187	259.245	6%	50,932	52,278	3%	295,119	310.623	5.3%
		/	258,345		,	,	2%	, .	,	
5615	Police Facility Operations	83,351	79,243	-5%	176,460	179,262		259,811	258,505	-0.5%
5620	Police Communications	623,450	634,952	2%	9,986	9,986	0%	633,436	644,938	1.8%
5630	Police Sworn Officers	5,059,657	5,245,271	4%	309,820	305,500	-1%	5,369,477	5,550,771	3.4%
5640	Investigations				9,200	14,670	59%	9,200	14,670	59.5%
5650	Animal Control	95,956	98,748	3%	9,730	9,730	0%	105,686	108,478	2.6%
5660	Information Services	236,994	241,657	2%	200	200	0%	237,194	241,857	2.0%
5671	Support Services				79,875	79,875	0%	79,875	79,875	0.0%
5672	Crossing Guards	54,352	54,352	0%	1,000	1,000	0%	55,352	55,352	0.0%
5673	Prosecutor	252,203	280,317	11%	3,100	3,224	4%	255,303	283,541	11.1%
5677	IT - Police				85,045	85,045	0%	85,045	85,045	0.0%
	TOTAL POLICE	6,650,150	6,892,885	4%	735,348	740,770	1%	7,385,498	7,633,655	3.4%
5710		5 47 280	500 557	80/	59 701	57.159	20/	(0(010	645 714	6.60/
5710	Fire Administration	547,289	588,556	8%	58,721	57,158	-3%	606,010	645,714	6.6%
5715	Fire Facilities	5,002	5,110	2%	118,121	111,322	-6%	123,123	116,432	-5.4%
5720	Fire Communications	303,366	329,552	9%	31,118	31,118	0%	334,484	360,670	7.8%
5730	Suppression	3,677,328	3,838,818	4%	326,439	316,924	-3%	4,003,767	4,155,742	3.8%
5740	Inspectional Services	375,720	393,029	5%	9,465	9,715	3%	385,185	402,744	4.6%
5747	Zoning	110,179	110,550	0%	26,475	26,475	0%	136,654	137,025	0.3%
5748	Zoning Board of Adjustments			0%	5,000	5,900	18%	5,000	5,900	18.0%
5750	Fire - Ambulance	24,266	24,757	2%	169,595	169,595	0%	193,861	194,352	0.3%
5765	Fire Alarm				4,586	3,746	-18%	4,586	3,746	-18.3%
5770	Emergency Management				8,870	8,943	1%	8,870	8,943	0.8%
5777	IT - Fire				38,077	38,077	0%	38,077	38,077	0.0%
	TOTAL FIRE	5,043,150	5,290,372	5%	796,467	778,973	-2%	5,839,617	6,069,345	3.9%

		Fiscal Yea	r 2018 Pero	cent Change	Report								
	I abor an		Fiscal Year 2018 Percent Change Report										
	l ahor on	1.15 01/ 11											
		d Benefits al	(100's)	Ope	rating Expen	ses	Board of Sele	ctmen Prelimin	ary Budget				
	<u>FY17</u>	<u>FY18</u>	% Change	<u>FY17</u>	<u>FY18</u>	<u>% Change</u>	<u>FY17</u>	<u>FY18</u>	% Change				
	110 511	100.004	2.424	22.220			101551	1 (2 2 2 2	20.50				
Recreation Administration	112,544	139,026	24%	22,230	23,332 960	5%	134,774	162,358 960	20.5%				
Merrifield Park	74 129	75 679	20/			-9%	1,060		-9.4%				
									1.7%				
									-0.2%				
									-10.4%				
									-5.7%				
									2.7%				
									3.2%				
Senior Activities						-8%			-0.8%				
Teen Dances	640	640	0%	1,400	1,400	0%	2,040	2,040	0.0%				
	640	640	0%			3%			2.6%				
IT - Recreation	-			1,836	1,836	0%	1,836	1,836	0.0%				
RECREATION DEPARTMENT	231,124	258,630	12%	166,944	170,386	2%	398,068	429,016	7.8%				
Insurance	225,000	253,000	12%	233,000	250,000	7%	458,000	503,000	9.8%				
Community Grants				88,026	88,026	0%	88,026	88,026	0.0%				
Patriotic Purposes				5,600	5,600	0%	5,600	5,600	0.0%				
Other Expenses				189,800	167,850	-12%	189,800	167,850	-11.6%				
Hydrant Rental				277,000	277,000	0%	277,000	277,000	0.0%				
Solid Waste Contract				1,556,395	1,556,395	0%	1,556,395	1,556,395	0.0%				
TOTAL NON DEPARTMENTAL	225,000	253,000	12%	2,349,821	2,344,871	0%	2,574,821	2,597,871	0.9%				
ENERAL FUND BUDGET	16,283,206	16,867,062	4%	7,033,101	6,994,159	-1%	23,316,307	23,861,221	2.3%				
ND													
	72 977	76761	4.0/	75.050	75 200	00/	148 027	152.061	2.1%				
	,								2.1%				
	284,439	274,202	-4%						90.3%				
				421,000	301,000	9070	421,000	301,000	90.370				
A 9													
WER FUND BUDGET	358,336	350,963	-2%	1,142,666	1,557,550	36%	1,501,002	1,908,513	27.1%				
IND													
	90,305	98.413	9%	133.945	133.945	0%	224,250	232.358	3.6%				
Water - Ops & Maintenance	3,827	4,121	8%	1,153,590	1,579,930	37%	1,157,417		36.9%				
Water - Supply		,		703,075	858,902	22%	703,075	858,902	22.2%				
Water - Debt Service				1,513,699	1,461,099	-3%	1,513,699	1,461,099	-3.5%				
Water - Capital Projects													
ATER FUND BUDGET	94,132	102,534	9%	3,504,309	4,033,876	15%	3,598,441	4,136,410	15.0%				
Library	789,916	827,977	5%	231,495	248,950	8%	1,021,411	1,076,927	5.4%				
Conservation Commission	0	0	0%	46,763	48,863	4%	46,763	48,863	4.5%				
TOTAL BUDGET	17,525,590	18,148,536	4%	11,958,334	12,883,398	8%	29,483,924	31,031,934	5.3%				
	Teen Dances Community Activities T - Recreation RECREATION DEPARTMENT Insurance Community Grants Patriotic Purposes Other Expenses Hydrant Rental Solid Waste Contract TOTAL NON DEPARTMENTAL ENERAL FUND BUDGET ND Sewer Billing & Collection Sewer Operation & Maintenance Sewer Capital Projects Otarnic Pond Coop Sewer Project IT - Sewer Fund VER FUND BUDGET ND Otarnic Pond Coop Water Project Water - Administration Water - Ops & Maintenance Water - Capital Projects TER FUND BUDGET Library Conservation Commission	Robinson Pond2,293Ballfields1,292Instructional Tennis4,306Lacrosse646Winter Basketball6,405Soccer League2,207Senior Activities640Community Activities640Community Activities640T - Recreation RECREATION DEPARTMENT RECREATION DEPARTMENT231,124Insurance225,000Community Grants225,000Community Grants0Patriotic Purposes0Other Expenses16,283,206WD16,283,206ND28ewer Billing & CollectionSewer Billing & Collection73,877Sewer Operation & Maintenance284,459Sewer Capital Projects0Otarnic Pond Coop Sewer Project17 - Sewer FundVER FUND BUDGET358,336ND0Otarnic Pond Coop Water Project0Water - Administration90,305Water - Ops & Maintenance3,827Water - Debt Service0Water - Capital Projects16,283,206Conservation Commission0Otarnic Pond Coop Water Project0Mater - Administration90,305Water - Capital Projects14,132TER FUND BUDGET94,132Capital Projects16,283,206Water - Capital Projects16,283,206Conservation Commission0	Robinson Pond 2,293 2,293 Ballfields 1,292 1,292 Instructional Tennis 4,306 3,796 Lacrosse 646 646 Winter Basketball 6,405 6,405 Soccer League 2,207 1,669 Senior Activities 26,023 26,545 Teen Dances 640 640 Community Activities 640 640 Community Cartat 231,124 258,630 Insurance 225,000 253,000 Community Grants 90 90 Patriotic Purposes 90 253,000 Cher Expenses 14,947 16,283,206 16,867,062 ND 90 9	Robinson Pond 2,293 2,293 0% Ballfields 1,292 1,292 0% Instructional Tennis 4,306 3,796 -12% Lacrosse 646 646 0% Winter Basketball 6,405 6,405 0% Soccer League 2,207 1,669 -24% Senior Activities 26,023 26,545 2% Teen Dances 640 640 0% Community Activities 640 640 0% Tr - Recreation	Robinson Pond 2,293 2,293 0% 1,290 Ballfields 1,292 1,292 0% 24,023 Instructional Tennis 4,306 3,796 -12% 600 Lacrosse 646 646 0% 14,320 Winter Basketball 6,405 6,405 0% 14,320 Soccer League 2,207 1,669 -24% 10,570 Secior Activities 26,023 26,545 2% 10,500 Teen Dances 640 640 0% 1,400 Community Activities 640 640 0% 5,200 Community Activities 640 640 0% 5,200 Community Grants 233,000 12% 233,000 12% Community Grants 253,000 12% 233,000 12% 233,000 Community Grants 253,000 12% 2,349,821 277,000 1,556,395 TOTAL NON DEPARTMENTAL 225,000 253,000 1,2% 2,349,821	Robinson Pond 2.293 2.293 0% 1.290 1.350 Ballfields 1.292 1.292 0% 24.003 23.973 Instructional Tennis 4.306 3.795 -12% 600 600 Lacrosse 646 646 0% 14.320 13.465 Winter Baskethall 6.405 6.405 0% 44.918 46.328 Soccer Lague 2.207 1.669 -24% 10.574 11.524 Senior Activities 26.023 26.545 2% 10.500 9.675 Teen Dances 640 640 0% 5.200 5.350 Tr. Recreation 1.836 1.836 1.836 1.836 Insurance 225,000 253.000 12% 233.000 250.000 Community Grants 255.030 12% 2.349.821 2.344.871 Community Grants 1.556.395 1.556.395 1.556.395 1.556.395 FOTAL NON DEPARTMENTAL 225.000 253.000 12% <td>Robinson Pond 2,293 2,293 0% 1,290 1,350 5% Ballfields 1,292 1,292 0% 24,023 23,973 0% Instructional Tennis 4,306 3,796 -12% 600 600 0% 600 600 0% 600 600 0% 13,465 -6% 5% 44,918 46,328 3% 5occer League 2,207 1,669 -24% 10,574 11,524 9% 5% 640 640 0% 1,400 1,400 1,400 1,400 1,400 1,400 1,400 1,400 1,400 1,653 3% 5% 6% 1,2% 166,944 170,386 2% 16,535 1,836 0% 1,345 0% 1,55,035 1,56,00 5,600 7% 1,56,395 1,56,305 1,56,00 5,600 0% 1,2% 1,2% 1,2% 1,2% 1,2% 1,2% 1,2% 1,2% 1,2% 1,2% 1,2% 1,2% 1,2%</td> <td>Rohinson Pond 2.293 2.293 0% 1.290 1.350 5% 3.583 Ballields 1.292 1.2% 600 600 0% 4.906 Lacrosse 646 646 0% 14.320 13.465 -6% 14.966 Winter Baskerball 6.405 6.405 0% 44.918 46.328 3% 51.323 Soccer Lague 2.207 1.669 -24% 10.574 11.524 9% 12.781 Senior Activities 640 640 0% 1.400 9.675 3% 5.840 Community Activities 640 640 0% 5.300 3% 5.840 Community Activities 640 640 0% 5.200 3% 1.836 Insurance 225.000 225.000 12% 166.944 170.386 2% 398.068 Insurance 225.000 253.000 12% 1.556.395 0.560 0% 2.5000 Darine Kontract</td> <td>Robinson Pond 2,293 2,293 0% 1,290 1,320 5% 3,583 3,643 Bullichds 1,292 1,292 0% 24,003 23,073 0% 25,315 25,265 Instructional Tennis 4,306 3,796 -12% 600 0% 4,4906 4,306 Carrosce 664 646 0% 14,421 13,445 -6% 14,966 14,111 Winter Baskethall 6,405 6,405 0% 44,918 46,328 3% 51,323 52,273 Soccer League 2,207 1,669 -24% 10,570 11,24 9% 12,711 13,193 Community Activities 640 640 0% 5,200 5,350 3% 5,840 5,990 Tr. Recreation 8 1,236 1,2% 166,944 170,986 2% 398,068 429,016 Instruction 23,1124 258,630 12% 23,300 2%0,000 7% 458,000 5</td>	Robinson Pond 2,293 2,293 0% 1,290 1,350 5% Ballfields 1,292 1,292 0% 24,023 23,973 0% Instructional Tennis 4,306 3,796 -12% 600 600 0% 600 600 0% 600 600 0% 13,465 -6% 5% 44,918 46,328 3% 5occer League 2,207 1,669 -24% 10,574 11,524 9% 5% 640 640 0% 1,400 1,400 1,400 1,400 1,400 1,400 1,400 1,400 1,400 1,653 3% 5% 6% 1,2% 166,944 170,386 2% 16,535 1,836 0% 1,345 0% 1,55,035 1,56,00 5,600 7% 1,56,395 1,56,305 1,56,00 5,600 0% 1,2% 1,2% 1,2% 1,2% 1,2% 1,2% 1,2% 1,2% 1,2% 1,2% 1,2% 1,2% 1,2%	Rohinson Pond 2.293 2.293 0% 1.290 1.350 5% 3.583 Ballields 1.292 1.2% 600 600 0% 4.906 Lacrosse 646 646 0% 14.320 13.465 -6% 14.966 Winter Baskerball 6.405 6.405 0% 44.918 46.328 3% 51.323 Soccer Lague 2.207 1.669 -24% 10.574 11.524 9% 12.781 Senior Activities 640 640 0% 1.400 9.675 3% 5.840 Community Activities 640 640 0% 5.300 3% 5.840 Community Activities 640 640 0% 5.200 3% 1.836 Insurance 225.000 225.000 12% 166.944 170.386 2% 398.068 Insurance 225.000 253.000 12% 1.556.395 0.560 0% 2.5000 Darine Kontract	Robinson Pond 2,293 2,293 0% 1,290 1,320 5% 3,583 3,643 Bullichds 1,292 1,292 0% 24,003 23,073 0% 25,315 25,265 Instructional Tennis 4,306 3,796 -12% 600 0% 4,4906 4,306 Carrosce 664 646 0% 14,421 13,445 -6% 14,966 14,111 Winter Baskethall 6,405 6,405 0% 44,918 46,328 3% 51,323 52,273 Soccer League 2,207 1,669 -24% 10,570 11,24 9% 12,711 13,193 Community Activities 640 640 0% 5,200 5,350 3% 5,840 5,990 Tr. Recreation 8 1,236 1,2% 166,944 170,986 2% 398,068 429,016 Instruction 23,1124 258,630 12% 23,300 2%0,000 7% 458,000 5				

	Town of Hudson, NH										
	FY 2018 BO	S Recom	nended Reven								
				FY 2017	FY 2018						
			FY 2016	Recommended	Proposed						
<u>GF#</u>	Description	<u>X-Ref</u>	<u>Actual</u>	<u>Budget</u>	<u>Budget</u>						
4120	Yield Taxes and Interest	3185	2,887	4,000	3,000						
4115	Payment In Lieu of Taxes	3186	12,158	12,158	12,158						
4121	Excavation Activity Tax	3187	15,195	5,000	1,000						
4127	Boat Tax	3189	7,830	6,000	6,000						
4203	Charges on Property Taxes	3190	8,916	20,000	10,000						
4204	Interest on Property Taxes	3190	283,383	300,000	300,000						
4201	Motor Vehicle Permits	3220	4,975,134	4,550,000	4,700,000						
4216	Certificate of Occupancy Permit	3230	15,800	12,000	13,500						
4218	Building Permits	3230	301,622	225,000	225,000						
4209	Excavation Permits	3290	3,375	4,000	4,000						
4214	Driveway Permits	3290	1,550	1,000	1,000						
4217	Health Permit Fees	3290	50	150	150						
4219	Blasting Permits	3290	(20)	0	0						
4221	Pistol Permits	3290	6,620	4,000	6,000						
4233	Oil & Kerosene Permits	3290	51	0	0						
4238	Police Alarm Permits	3290	2,720	3,000	2,800						
4239	Place of Assembly Permit	3290	2,105	1,500	2,000						
4254	Resid/Comm Fire Alarm Permits	3290	1,948	5,500	2,000						
4312	Zoning Application Fees	3290	6,126	4,000	5,000						
4313	Planning Board Fees	3290	17,617	35,000	20,000						
4315	Sewer Service Permit Fees	3290	3,800	3,000	3,000						
4321	UCC Filings	3290	3,510	3,500	3,500						
4322	Vital Statistics	3290	9,285	7,000	7,000						
4323	Police Fines, Forfeit, Court	3290	790	1,000	800						
4325	Animal Control Fines & Court Re	3290	7,658	10,000	7,700						
4326	Notary Fees	3290	10	300	300						
4327	Parking Violation Fines	3290	1,610	2,000	1,700						
4328	St. Acceptance/Opening Fees	3290	50	0	0						
4334	Construction Insp Fees	3290	18,735	12,000	15,000						
4335	Animal Boarding Fees	3290	1,050	1,500	1,100						
4343	Copy Fees & Sale of Books	3290	1,441	2,000	2,000						
4347	Bad Check Fees	3290	1,664	2,500	2,500						
4354	Fire Alarm Fines	3290	15	0	0						
4356	Police False Alarm Fines	3290	10,750	9,500	10,000						
4381	Septic Inspection Fees	3290	5,575	4,000	5,000						
4421	Marriage Licenses	3290	5,554	2,500	4,000						

	Town of Hudson, NH									
	FY 2018 BO	S Recom	nended Reven							
				FY 2017	FY 2018					
			FY 2016	Recommended	Proposed					
<u>GF#</u>	Description	<u>X-Ref</u>	<u>Actual</u>	<u>Budget</u>	<u>Budget</u>					
4422	Hawker/Peddler License	3290	815	500	500					
4428	Pole Licenses	3290	30	0	0					
4430	Scrap Metal License	3290	50	50	50					
4450	Animal Control Licenses	3290	20,239	16,500	18,000					
4656	Grants - Police	3319	32,955	26,000	26,000					
4657	Grants - Fire	3319	351	0	0					
4659	Grants - Other	3319	589,661	10,000	10,000					
4841	Shared Rev - Meals & Rental Tax	3352	1,186,258	1,186,258	1,186,258					
4610	Highway Block Grant	3353	532,809	532,809	532,809					
4300	Sewer Utility Admin. Fee	3379	44,000	44,000	44,000					
4301	Water Utility Admin. Fee	3379	66,000	66,000	66,000					
4309	Corridor Match Funds	3379	70,903	0	0					
4311	Zoning Book Fees	3401	5	100	200					
4324	Police Record Fees	3401	6,412	8,500	7,500					
4342	Sale of Check Lists	3401	562	500	500					
4708	Welfare Reimbursement	3401	8,438	1,000	1,000					
4720	Police Outside Detail	3401	99,077	65,000	75,000					
4729	Contracted Services Litchfield	3401	28,851	55,000	30,000					
4730	Ambulance Net Revenues	3401	686,583	750,000	750,000					
4732	Fire Reports	3401	538	1,000	1,000					
4745	Hudson Cable Franchise Fees	3401	392,713	74,000	80,000					
4747	Hudson Cable Janitorial	3401		6,000	0					
4746	Police Testing and Appl Fees	3401	2,375	3,000	2,500					
4748	Insurance Reimbursement	3401	243,363	0	0					
4756	Misc Revenues - Police	3401	3,274	500	500					
4757	Misc Revenues - Fire	3401	1,535	500	500					
4758	Misc Revenues - Recreation	3401	0	500	500					
4759	Misc Revenues - Other	3401	7,321	3,500	3,500					
4761	Rec Revenue - Basketball	3401	50,953	45,000	50,000					
4762	Rec Revenue - Supervised Play	3401	140,196	130,000	130,000					
4764	Rec Revenue - Soccer	3401	32,220	25,000	25,000					
4765	Rec Revenue - Tennis	3401	4,680	5,000	5,000					
4766	Rec Revenue - Teen Dances	3401	5,555	5,000	5,000					
4767	Rec Revenue - Adult Softball	3401	11,535	12,000	11,500					
4768	Rec Revenue - Lacrosse	3401	13,666	15,000	14,000					
4769	Rec Revenue - Comm Activities	3401	13,310	10,107	10,000					

	Т	'own of H	Hudson, NH		
	FY 2018 BOS	S Recom	mended Revenu	ıe Detail	
				FY 2017	FY 2018
			FY 2016	Recommended	Proposed
<u>GF#</u>	Description	<u>X-Ref</u>	<u>Actual</u>	Budget	<u>Budget</u>
4714	Civil Engineering Income	3401	100	0	0
4704	Sale of Town Property	3501	366,865	20,000	40,000
4702	Bank Charges	3502	(14,478)	(10,000)	(15,000)
4703	Interest on Investments	3502	24,865	19,000	25,000
4373	Rents of Town Property	3503	3,050	2,000	2,000
4556	Donations - Police	3509	1,545	0	0
4557	Donations - Fire	3509	2,624	0	0
4558	Donations - Recreation	3509	2,921	0	0
4559	Donations - Other	3509	95	0	0
4999	Use of Fund Balance	3934	600,000	600,000	600,000
	General Fund Operating Revenue		11,021,386	8,982,432	9,116,025
4913	From Land Use Change Tax Fund	3912	103,278		
4922	From CRF - Ambulance	3915	252,001		200,000
4922	From CRF - Fire Apparatus	3915			200,000
4996	Voted from Surplus - CRF	3934		285,000	357,000
4996	Voted from Surplus - Ambulance	3934	50,000		
4996	Voted from Surplus - Fire Renovation	3934	900,000		
4996	Voted from Surplus-Fire Apparatus	3934			350,000
4998	Proceeds From Bonds	3935			2,900,000
	General Fund One Time Revenues	5	1,305,279	285,000	4,007,000
4914	Sewer Fund	3914-02	1,479,804	1,501,002	1,908,513
	Grants - Water Pollution (Sewer)	3354			• •
4914	Water Fund	3914-03	4,136,797	3,598,441	4,136,410
4999	Water - Use of Fund Balance	3934		100,000	• •
4914	Library Fund	3912	22,265	19,500	30,960
	Total Revenues		\$17,965,530	\$14,486,375	\$19,198,908

Town of Hudson, NH NHRS Employer Normal Contribution Rates

	Prior <u>Percentage</u>	Effective <u>July 1, 2017</u>	Percentage <u>Points</u>	<u>Increase</u>
<u>Group I</u>				
Employees	11.17%	11.38%	0.21%	1.88%
Teachers	15.67%	17.36%	1.69%	10.78%
<u>Group II</u>				
Police	26.38%	29.43%	3.05%	11.56%
Fire	29.16%	31.89%	2.73%	9.36%

Town of Hudson, NH Gas and Diesel Costs

				FY18	FY15	FY16	
		<u>Gallons</u>	<u>Rate</u>	Budget	<u>Actual</u>	<u>Actual</u>	
Gas							
	Assessing	600	2.50	1,500	1,202	795	5410-304
	Highway	25,000	2.50	62,500	53,815	34,626	5552-304
	Benson	280	2.50	700	-	700	5563-304
	Engineering	625	2.50	1,563	241	857	5585-304
	Police	36,800	2.50	92,000	82,640	58,923	5630-304
	Fire	3,400	2.50	8,500	9,917	6,361	5710-304
	Recreation	260	2.50	650	650	650	5810-304
	Library	40	2.50	100	127	57	5060-304
Diesel							
	Highway	35,000	2.50	87,500	92,265	42,399	5552-305
	Fire	9,600	2.50	24,000	28,668	18,140	5730-305
	Total	111,605		279,013	269,525	163,508	

			Capital R	eserve/Trust l	Funds					
			<u> </u>	al Year 2018						
				Year End	Budgeted	Anticipated	FY17 Projected	Agents/	Town	
Date of				Balance	Additions	Withdrawals	Balance before	Authority	Proposed	
Creation	Fund	Department	Name of Trust	06/30/16	FY17	FY17	Expenditures	to Expend	FY2018	
19-Aug-94	GF	5750-450	Ambulance CRF	19,138	100,000		119,138	Vote	100,000	
13-Feb-99	GF		Benson's Land CRF	72,560			72,560	BOS		
13-Mar-01	GF	5045-450	Cable Access Center (TV) CRF	9,638			9,638	Vote		WA to discontinue CRF
12-Mar-13	GF	5940-450	Communications Equip & Infrastructure	234,521	105,000		339,521	BOS	119,000	\$119k on Special WA
13-Mar-01	GF		Conservation Land CRF	562,151			562,151	Vote		
16-Jun-94	GF	5940-450	Employees Earned Time	574,768	50,000		624,768	BOS	60,000	
14-Mar-00	GF	5730-450	Fire Apparatus CRF	105,533	50,000		155,533	Vote	50,000	
11-Mar-08	GF	5730-450	Fire Apparatus Refurb & Repair CRF	106,851	20,000		126,851	BOS	20,000	
08-Mar-11	GF	5730-450	Fire Equipment CRF	60,058	20,000		80,058	BOS	20,000	
11-Mar-08	GF	5410-450	Future Property Revaluations CRF	115,444	15,000		130,444	BOS	15,000	
10-Mar-09	GF	5940-450	Future Senior Center CRF	689			689	Vote		WA to discontinue CRF
14-Mar-06	GF	5330/5660/5677	Information Services CRF	41,450	81,000		122,450	BOS	81,000	
30-Jun-87	GF	5060-450	Library Expansion CRF	206			206	LIB		WA to discontinue CRF
27-Jan-89	GF		Lowell/River Road CRF	4,363			4,363	Vote		WA to discontinue CRF
11-Mar-14	GF	5045-450	(Town Buildings) Major Repair CRF	39,004	110,000		149,004	BOS	119,000	\$119k on Special WA
15-Apr-92	GF		Merrifield Park Pond CRF	1,514			1,514	BOS		WA to discontinue CRF
01-Jul-95	GF		Merrimack River Boat Ramp	19,541			19,541	BOS		WA to discontinue CRF
18-Mar-95	SF	5564-450	Nashua WWT CRF	2,906,378			2,906,378	BOS		
13-Mar-07	GF	5630-450	Police Bullet Proof Vest Repl CRF	61,803	4,000		65,803	BOS		
13-Mar-07	GF	5630-450	Police Duty Weapons Repl CRF	91,141			91,141	BOS		
09-Mar-10	GF/CC	5586-450	Pond Reclamation CRF	23,022	12,313		35,335	BOS	12,313	
12-Mar-02	GF	5810-450	Rec Facility Land Purchase CRF	155,213			155,213	Vote		
11-Mar-14	GF	5810-450	Recreation Equipment CRF	5,139			5,139	BOS		
11-Mar-14	GF	5824-450	Recreation Field Construction CRF	1	95,000		95,001	BOS	119,000	\$119k on Special WA
28-Nov-97	SF		Sewer Capital Assessment	6,874,953			6,874,953	BOS		
16-Sep-95	SF	5564-450	Sewer Pump Repair CRF	131,452			131,452	BOS		
14-Mar-06	GF/SF	5554/5562-450	VacCon Truck Replacement	154,161	30,000		184,161	Vote	30,000	
12-Mar-02	WF	5592-450	Water Utility Improvement CRF	2,323,950	175,000		2,498,950	BOS	175,000	
12-Mar-02	WF	5592-450	Water Utility Capital Repair CRF	414,038			414,038	BOS		
08-Mar-16	WF	5592-450	Water Utility Infrastructure and Capital CRF	0	100,000		100,000	BOS		
		BOS = Board of	f Selectmen	15,108,677	967,313		16,075,990		920.313	
				10,100,077	,,,,,,,,,,,,,,,,,,,,,,,,,,,,,,,,,,,,,,,		10,070,000		,,,,,,,,,,,,,,,,,,,,,,,,,,,,,,,,,,,,,,,	
		$\frac{1}{\text{Vote} = 1}$	tees of the Trust Fund							
		LIB = Library T	6							

Town of Hudson, NH Fiscal Year 2018 (July 1, 2017 to June 30, 2018) BOS Budget Schedule

Approved by	7 BOS 9/6/16					
Tuesday	8/9			Budget Parameters Se	t by Selectmen	
Friday	9/16			Budget Screens Availa	able	
Friday	10/7			Budget Packages Due	to Finance	
Friday	10/14			Budget Books to Selec	etmen	
Tuesday	10/18	7:00pm	BOS	Selectmen's Budget Re	eview	
				5515, 5551-5556	Highway	Kevin Burns
				5970	Solidwaste	Kevin Burns
				5063, 5563	Benson	Jim Barnes
				5030	Town Clerk/Tax Collector	Patti Barry
				5041	Moderator	Paul Inderbitzen
				5330, 5X77's	IT	Lisa Nute
				5710-5770	Fire, Zoning & Zoning Board	Chief Rob Buxton
Thursday	10/20	7:00pm	BOS	Selectmen's Budget Re	eview	
				5020	Trustees of Trust Fund	KC for Len Lathrop
				5025	Cemetery Trustees	KC for Dave Alukonis
				5042	Supv of Checklist	KC for Sandra Levasseur
				5050	Treasurer	Kathy Carpentier
				5055	Sustainability Committee	Linda Kipnes
				5070	Budget Committee	Malcolm Price
				5080	Ethics Committee	KC for Diane Emmanuelson
				5571-5572	Planning & Planning Board	John Cashell
				5585	Engineering	Elvis Dhima
				5561, 5562, 5564	Sewer Fund	David Shaw
				5591-5594	Water Fund	David Shaw
				5586	Conservation Comm	Ken Dickinson
				5060	Library	Robin Rodgers
				5110 - 5135	BOS/Town Bldgs	Steve Malizia
				5151	Town Poor	Steve Malizia
				5200	Legal	Steve Malizia
				5310 & 5320	Finance	Kathy Carpentier
				5910	Insurance	Kathy Carpentier
				5920	Community Grants	Steve Malizia
				5930	Patriotic Purposes	Steve Malizia
				5940	Other Expenses	Kathy Carpentier
				5960	Hydrant Rental	Steve Malizia
Thursday	10/27	7:00pm	BOS	Selectmen's Budget Re	eview	
				5410	Assessing	Jim Michaud
				5610-5673	Police	Chief Jay Lavoie
				5810-5845	Recreation	Dave Yates
Tuesday	11/1	7:00pm	BOS	Selectmen's Budget Re	· · ·	OS workshop)
Friday	11/4			Budget Books Prepare		
Friday	11/11	7:00pm	CD	Books to Budget Com		
Tuesday	1/10			deadline to place ad in		ing
Tuesday	1/17	7:00pm	BOS	last day for Bond Hear	ring (if applicable)	
Saturday	2/4	9:00am	HCC	Deliberative Session		

updated by: K. Carpentier 8/29/2016

					udget Cor	dule for FY18				
	1				alive Sche					
	A	004.0								
	Approved 9/7/	2016	_							
					School/					
	Day of Week	Date	Time	Location	Town	Subject	Dept #'s	Speaker	WA	.pdf pg #
										<u></u>
1	Friday Wednesday	<u>11/11</u> 11/16	7:00pm	BCR	School/Town School	FY18 Budgets to Budget Com Intro, Revenue, WA Straw Vot				
2	Monday	11/21	7:00pm	BCR	School	Alvirne High School				
3	Wednesday	11/30	7:00pm	BCR	School	Memorial Middle and Elementa	arv Schools			
4	Thursday	12/1	7:00pm	BCR	School	If Needed				
5	Wednesday	12/7	7:00pm	BCR	Town	Intro, Revenue, WA Straw Vot	e	Steve Malizia		
			•			Highway	5515, 5551-5556	Kevin Burns		
						Solidwaste	5970	Kevin Burns		
						Benson	5063, 5563	Jim Barnes		
						Sewer Fund	5561, 5562, 5564	Steve Malizia		
						Water Fund	5591-5594	Steve Malizia		
	+ +					Planning & Planning Board Engineering	5571-5572 5585	Steve Malizia Elvis Dhima		
						Conservation Comm	5586	Ken Dickinson		
6	Monday	12/12	7:00pm	BCR	Town	Assessing	5410	Jim Michaud		
<u> </u>		16/16	7.00pm		- i Swii	Town Clerk/Tax Collector	5030	Patti Barry		
						Moderator	5041	Paul Inderbitzen		
						Supv of Checklist	5042	Kathy Carpentier		
						Fire, Zoning, & Zoning Board	5710-5770	Chief Rob Buxton		
						IT	5330, 5X77's	Lisa Nute		
						BOS/Town Bldgs	5110 - 5135	Steve Malizia		
						Town Poor	5151	Kathy Carpentier		
						Legal	5200	Steve Malizia		
						Finance	5310 & 5320	Kathy Carpentier		
						Insurance Community Grants	5910 5920	Kathy Carpentier Steve Malizia		
						Patriotic Purposes	5930	Steve Malizia		
						Other Expenses	5940	Kathy Carpentier		
						Hydrant Rental	5960	Steve Malizia		
7	Thursday	12/15	7:00pm	BCR	Town	Trustees of Trust Fund	5020	Kathy Carpentier		
			•			Cemetery Trustees	5025	Kathy Carpentier		
						Treasurer	5050	Kathy Carpentier		
						Sustainability Committee	5055	Linda Kipnes		
						Budget Committee	5070	Malcolm Price		
						Ethics Committee	5080	Kathy Carpentier		
						Police	5610-5673	Chief Jay Lavoie		
						Recreation Library	5810-5845	Dave Yates		
8	Tuesday	12/20	7:00pm	BCR	Town	If Needed	5060	Robin Rodgers		
9	Wednesday	12/20	7:00pm	BCR	School	Default Budget, Collective Bar	 naining & Wran			
10	Wednesday	1/4	7:00pm	BCR	Town	Default Budget, Collective Bar	gaining & Wrap-	-up -un		
11	Monday	1/9	7:00pm	BCR	Both	Wrap-up (if needed)		~r		
12	Wednesday	1/11	7:00pm	HCC	Both	Public Hearing		s/b after the last	date f	or petition
13	Tuesday	1/17	7:00pm	HCC	Both	Public Hearing (if needed)				
14	Thursday	1/19	7:00pm	BCR	Both	BC meeting (sign forms)				
15	Saturday	2/4	9:00am	HCC	Town	Deliberative Session				
16	Saturday	2/11	9:00am	HCC	School	Deliberative Session				
17	Tuesday	3/14		HCC		Voting Day				
	Notes:									
	Tuesday	1/10			oned Warrant Ar					
	Tuesday	1/10			ective Bargaining	Agreements				
	Tuesday Tuesday	<u>1/10</u> 1/17	Last day to post							
	,		Last day to hold	Fublic Hearin						
	HCC = Hudson									
	BCR = Buxton	Conforance I	Deem	1	1	Í.	1	1	1	1



SB2 TOWNS & SCHOOLS ANNUAL MEETING (MARCH) TIMELINE

Date*	Action	RSA §	Parameters*
January 6	Last day for petitioned bond articles over \$100,000	40:13, II-a (b), 33:8-a	"the second Tuesday in January, provided however, that if a petitioned article proposes a bond governed by RSA 33:8-a, the deadline shall be the preceding Friday."
January 10	Last day to post notice of January 17 th budget hearing	40:13, II-a (a), 32:5, I	"the second Tuesday in January"
January 10	Last day to post notice of bond hearing	40:13, II-a (a), 33:8-a	"the second Tuesday in January"
January 10	Last day for petitioned warrant articles (schools and towns)	40:13, II-a (b), 39:3	"the second Tuesday in January"
January 10	Last day for negotiated cost items to be finalized	40:13, II-a (b), 273-A:1	"the second Tuesday in January"
January 17	Last day to hold at least one budget hearing	40:13, II-a (c)	"on or before the third Tuesday in January."
January 17	Last day for bond hearing	40:13, II-a (c), 33:8-a	"on or before the third Tuesday in January."
January 26	Last day for budget committee to deliver budget and warrant article recommendations to the governing body for posting	40:13, II-a (c), 32:16, IV	"the Thursday before the last Monday in January"
January 30	Last day to post warrant, budget and default budget (schools and towns)	40:13, II-a (d), 39:5, 197:7	"on or before the last Monday in January."
February 4 through February 11 <i>(inclusive)</i>	First Session – Deliberative	40:13, III	"between the first and second Saturdays following the last Monday in January, inclusive of those Saturdays"
March 7	Annual Report with final budget and ballot questions made available to the legislative body	40:13, II	"at least one week before "
March 14	Second Session – Voting by Ballot	40:13, VII	"the second Tuesday in March, the second Tuesday in April, or the second Tuesday in May, as applicable."
April 3	Submit signed and completed forms to DRA through the MTRSP	21-J:34	"within 20 days of the close of the meeting"

* Dates are calculated in accordance with RSA § 21:35.

2017 IMPORTANT DATES FOR SB2 MARCH TOWN MEETING

NOVEMBER, 2016

Monday, November 14, 2016

First day to accept petitions to amend zoning ordinance, historic district ordinance or building code for consideration at the 2017 town meeting. [RSA 675:4; 40:13, VII].

DECEMBER, 2016

Tuesday, December 6, 2016

Last day for voters to present application to select board to call special town meeting prior to annual meeting if your deliberative session is held on the first Saturday. Petition must be received no later than 60 days before the next annual meeting, so deadline depends on date of First Session. Number of petitioners required depends on size of town. [RSA 39:3; 40:13, III].

Wednesday, December 14, 2016

Last day to accept petitions to amend zoning ordinance, historic district ordinance or building code for consideration at the 2017 town meeting. [RSA 675:4; 40:13, VII].

JANUARY, 2017

Thursday, January 5, 2017

Last day to post and publish notice for first hearing on January 16 for proposed adoption or amendment of zoning ordinance, historic district ordinance or building code if a second hearing is anticipated. [RSA 675:3, 7]

Friday, January 6, 2017

Last day for voters to petition select board to include an article in the warrant proposing a bond governed by RSA 33:8-a. [RSA 40:13, II-a(b)]

Tuesday, January 10, 2017

Last day for select board to publish notice of time, place and subject of public hearing on bond or note issue over \$100,000. Hearing must be held at least 15 days but not more than 60 days before First Session. [40:13, II-a(a); RSA 33:8-a, I]

Tuesday, January 10, 2017

Last day for giving notice of January 17 public hearing on annual budget. [RSA 32:5, I; 40:13, II-a (a)]

Tuesday, January 10, 2017

Last day for voters to petition select board to include an article in the town meeting warrant, provided that if a petitioned article proposes a bond governed by RSA 33:8-a, the deadline is the preceding Friday, January 6. [RSA 39:3; 40:13, II-a(b)]

Tuesday, January 10, 2017

Budget submission date for collective bargaining. Last day to finalize collective bargaining agreement "cost items" for submission to annual meeting. [RSA 40:13, II-a (b); 273-A:1, III]

Friday, January 13, 2017

Last day for governing body to vote to extend polling hours at March 14 elections. [RSA 659:4-a, IV]. (Reduction of polling hours requires vote of legislative body.)

Monday, January 16, 2017

Last day to hold first public hearing by Planning Board on proposed adoption or amendment of zoning ordinance, historic district ordinance or building code if a second public hearing is anticipated, since final proposal must be included in warrant and posted by January 25. [RSA 675:3] (See note for January 30. It is strongly recommended that first hearing be held before this date.)

Tuesday, January 17, 2017

Last day to hold at least one public hearing on annual budget. [RSA 32:5, I and V; 40:13, II-a (c)]

Tuesday, January 17, 2017

Last day to hold public hearing on bond or note issue over \$100,000. Hearing can be held no earlier than 60 days before First Session. [RSA 33:8 a, I; 40:13, II-a (c)]

Tuesday, January 17, 2017

Last day to publish notice of January 24 session for correction of the checklist (required on day before opening of candidate filing period). Notice must be posted in 2 appropriate places one of which shall be the city's or town's Internet website, if such exists, or shall be published in a newspaper of general circulation at least 7 days prior to the session. [RSA 654:27; 669:5]

Thursday, January 19, 2017

Last day to post and publish notice for last hearing on January 30 for proposed adoption or amendment of zoning ordinance, historic district ordinance or building code. [RSA 675:7.]

Saturday, January 21, 2017

Last day to notify affected landowners if town meeting warrant contains an article to discontinue a highway if the First Session is to be held on February 4. Notice must be given no later than 14 days before First Session. [RSA 231:43; 40:13, III].

Saturday, January 21, 2017

If the session to correct the checklist will be on January 28, this is the last day to post and publish newspaper notice of the day, hour and place. Notice must be posted in 2 appropriate places one of which shall be the city's or town's Internet website, if such exists, or shall be published in a newspaper of general circulation at least 7 days prior to the session. [HB 1468, amending RSA 654:27 - :28; RSA 669:5]

*Tuesday, January 24, 2017

Supervisors must hold a session for no less than 30 minutes to correct the checklist on day before opening of candidate filing period. [RSA 669:5; 654:27]

Wednesday, January 25, 2017

First day for candidates in towns with non partisan official ballot system to file declarations of candidacy with town clerk. [RSA 669:19; 652:20; 40:13, VII]

Thursday, January 26, 2017

Last day for the official budget committee (if adopted in the town) to deliver copies of the final budget and recommendations to the governing body. [RSA 32:16, IV; 40:13, II-a(c)]

Saturday, January 28, 2017

If the First Session (deliberative session) of your meeting falls on February 4, this is the date the supervisors meet to correct the checklist, for no fewer than 30 minutes. Checklist to be posted by midnight on February 3. If the First Session is on February 10, the supervisors may meet on this date or on February 4. [RSA 669:5; 654:27–:28]

Saturday, January 28, 2017

If the session to correct the checklist will be on February 4 in your town, this is the last day to post and publish newspaper notice of the day, hour and place. Notice must be posted in 2 appropriate places one of which shall be the city's or town's Internet website, if such exists, or shall be published in a newspaper of general circulation at least 7 days prior to the session. [RSA 669:5; 654:27–:28; 40:13, II-d]

Monday, January 30, 2017

Last day for planning board to hold final public hearing on adoption or amendment of zoning ordinance, historic district ordinance or building code, because any proposed ordinance or amendment must be included in warrant, which must be posted today. [NOTE: For this reason, it is strongly recommended that the final hearing be held before this date.] Planning board must also determine final form. An official copy of any final proposal must be placed on file in the town clerk's office not later than the fifth Tuesday before town meeting (town meeting is March 14, fifth Tuesday before is February 7). [RSA 675:3]

Monday, January 30, 2017

Last day for select board to post warrant and budget at all polling places and at clerk's office or town hall. Warrant shall state place, day and hour for each of the two separate sessions. For the Second Session, the warrant shall also state the hour of the election, hour polls open and close, and which items are to be voted on by ballot. [RSA 40:13, II and II-a (d)]

FEBRUARY, 2017

Friday, February 3, 2017

Last day for filing declaration of candidacy with town clerk in towns with non-partisan official ballot system. Town clerk's office must be open at least from 3 to 5 p.m. [RSA 669:19; 652:20; 40:13, VII]

Friday, February 3, 2017

Last day for party caucus to nominate candidates for town office in towns using partisan system. [RSA 669:39; 40:13, VII]

Saturday, February 4, 2017

Earliest date to hold First Session of town meeting. Governing body sets date. [RSA 40:13, III]

Saturday, February 4, 2017

If the First Session of your meeting falls on February 11, this is the date the supervisors meet to correct the checklist, for no fewer than 30 minutes. Checklist to be posted by midnight on February 10. If the First Session is on February 10, the supervisors may meet on this date or on January 28. [RSA 669:5; 654:27-:28]

Tuesday, February 7, 2017

Last day for official copy of final proposal to adopt or amend zoning ordinance, historic district ordinance or building code to be placed on file at town clerk's office. [RSA 675:3, V.] (See entry for January 30 above-must be ready by that date.)

Saturday, February 11, 2017

Last day to hold First Session of town meeting. [RSA 40:13, III]

Saturday, February 25, 2017

Last day to publish notice, in a newspaper of general circulation in the town, of March 4 session for checklist correction. [RSA 654:27; 669:5; 40:13, VII]

Monday, February 27, 2017

Last day to hold public hearing on question of establishing a special revenue fund. Hearing must be held at least 15 but not more than 30 days prior to meeting where question will be voted on. Notice of the hearing shall be posted in at least 2 public places and published in a newspaper at least 7 days before the hearing. [RSA 31:95-d, I (b)]

MARCH, 2017

Saturday, March 4, 2017

Last day for town clerk to accept voter registration applications for Second Session of annual meeting. (Voters may register on election day for all town, city, school district and village district elections.) [RSA 654:8; 40:13, VII; 654:27]

Tuesday, March 4, 2017

Supervisors to hold session for correction of checklist for Second Session of annual meeting for no fewer than 30 minutes. No corrections or additions may be made after this session until election day, except as provided in RSA 659:12. [RSA 654:27; 654:28; 669:5; 40:13, II-d, VII]

Saturday, March 4, 2017

Reports of transfer, death and removal of names to be acted on by supervisor of the checklist. [RSA 654:27; 654:36-:37; 654:44]

Tuesday, March 7, 2017

Annual town report with final budget and ballot questions must be available today. [RSA 40:13, II]

Tuesday, March 7, 2017

Last day to submit zoning ordinance protest petition to require 2/3 vote at town meeting. [RSA 675:5; 40:13, VII]

Friday, March 10, 2017

Last day for supervisors to post (by midnight) final corrected checklist. [RSA 654:28 - checklist to be posted on the Friday next following the checklist correction session on 3/4/17]

Friday, March 10, 2017

Certification of checklist; 2 copies filed with town clerk. [RSA 654:28-:29]

Tuesday, March 14, 2017

Last day for town clerk to accept completed absentee ballots; clerk, or clerk's designee, must be available at least between 3 and 5 p.m. No absentee ballots may be accepted after 5 p.m. [RSA 669:29; 657:22; 652:20; 40:13, VII]

Tuesday, March 14, 2017

Second Session of annual meeting to elect officers, to vote on all questions required by law to be on official ballot, and to vote on all warrant articles from First Session of annual meeting. Voters may register at the polls. [RSA 40:13, VII; 654:7-a]. If new tax collector is elected or appointed, select board audits accounts and issues a new warrant. [RSA 41:36] Votes taken at the second session shall not be reconsidered [RSA 40:13, XV]

Friday, March 17, 2017

Last day for any person for whom a vote was cast to apply to town clerk for a recount (to be conducted not earlier than 5 nor later than 10 days after receipt of the application). Town clerk must be available at least between 3 and 5 p.m. to receive application, and must provide at least 3 days' notice of recount date to candidates for that office. [RSA 669:30-:31; 652:20]

Monday, March 20, 2017

Select board must appoint town treasurer by today if annual meeting fails either to elect one or to vote to authorize the appointment rather than the election of the treasurer. [RSA 41:27; 41:26-e]

Tuesday, March 21, 2017

Last day for 10 voters of a town to petition clerk to recount ballots on any question printed on official ballot. [RSA 40:4-c]

Friday, March 24, 2017

Town clerk to forward to select board and treasurer certified copy of any vote to transfer surplus to capital reserve funds within 10 days of such vote. Surplus must be transferred by treasurer to trustees of trust funds immediately after receipt of order of select board. [RSA 35:11]

Friday, March 24, 2017

Last day for candidates for town office to remove political advertising, however, the requirement many no longer be enforceable in light of the NH Supreme Court decision in Reed v. Town of Gilbert, 135 S.Ct. 2218 (2015). [RSA 664:1; 664:17]

APRIL, 2017

Monday, April 3, 2017

Town clerk must report names and addresses of all town officers to commissioner of revenue administration after annual election. There is an ongoing duty to report changes as they occur. [RSA 41:19; Rev 1707.13]

Monday, April 3, 2017

Minutes and various reports must be filed with the Department of Revenue Administration within 20 days after the close of town meeting. [RSA 21-J:34]

Thursday, April 6, 2017

Town clerk to send 2 copies of town report to State Library and 1 copy of town report to UNH Library within 30 days. [RSA 41:22; 201-A:18]

Thursday, April 13, 2017

Within 30 days after town meeting, town clerk to report on town library to assistant state librarian. [RSA 41:20]

Thursday, April 13, 2017

Appointed municipal budget committee members must be named within 30 days after town meeting. [RSA 32:15, II]

MAY, 2017

Saturday, May 13, 2017*

Ballots and absentee voting materials for election of town officers at town meeting may be destroyed by the town clerk *until the contest is settled and all appeals have expired or at least 60 days after the election, whichever is longer. [657:16; 657:22; 659:100–:101; 669:25; 33-A:3-a].

Run: 10/14/16 12:01PM		FY1	8 Dept Hea Town of Huds	0			Page: kcarpentie ReportBudgettMF
		1 FY14 Actuals	2 FY15 Actuals	3 FY16 Actuals	4 FY17 Budget	5 FY18 Dept Head Budget	
		As of June 2014	As of June 2015	As of June 2016	As of June 2017	5	
General Fund							
5020 Trustees of Trust Fun	ds						
01-4199-5020-102-000	Trste of Trust Funds, Part Time Salary	700.00	0.00	700.00	700.00	700.00	
01-4199-5020-108-000	Trste of Trust Funds, Fica Medi Tax	53.55	0.00	53.55	54.00	54.00	
01-4199-5020-208-000	Trste of Trust Funds, Telephone	1.80	0.00	0.60	0.00	0.00	
01-4199-5020-233-000	Trste of Trust Funds, Mileage Reim.	50.40	0.00	49.24	75.00	75.00	
01-4199-5020-235-000	Trste of Trust Funds, Registration Fees	0.00	0.00	0.00	35.00	30.00	
01-4199-5020-238-000	Trste of Trust Funds, Postage	48.60	31.76	57.00	50.00	60.00	
01-4199-5020-252-000	Trste of Trust Funds, Outside Hire	1,938.00	1,564.00	1,343.00	2,856.00	2,652.00	
01-4199-5020-268-000	Trste of Trust Funds, Investment Exper	0.00	15,590.25	0.00	0.00	0.00	
01-4199-5020-303-000	Trste of Trust Funds, Office Supplies	84.99	0.00	159.26	100.00	300.00	
Trustees of Trust Funds To	otal	2,877.34	17,186.01	2,362.65	3,870.00	3,871.00	

Comdty	5020 - Trustees of Trust Funds	# of Units	Price p/Unit	Sub TTL	FY17	FY18	% Change
1XX	Salary and Benefits Salary & FICA for the Trustees of Funds Bookkeeper			754	754	754	0.0%
233	Mileage Reimbursement			75	75	75	0.0%
235	Registration Fees			30	35	30	-14.3%
238	Postage			60	50	60	20.0%
252	Other Professional Services Clerk to the Trustees \$17 per hour 13 hours per month			2,652	2,856	2,652	-7.1%
303	Office Supplies			300	100	300	200.0%
	Summary Salary and Benefits Operating Budget				754 3,116	754 3,117	0.0% 0.0%
	Total			-	3,870	3,871	0.0%

Town of Hudson Employee Wage & Benefit Detail Fiscal Year 2018 Budget

Department 5020 Trustees of the Trust Funds

Employee Name	Employee Title	Annual Wages	Flex	FICA/ Medicare	Pension	Health Insurance	Dental Insurance	Life & Disability Insurance	Total Benefits	Total Wage & Benefits
PART TIME EMPLOY	EES									
Trustees of Trust Funds	Bookkeeper	\$700	\$0	\$54	\$0	\$0	\$0	\$0	\$0	\$754
			••				1.0		1.0	
	Total Part Time # 102	\$700	<u>\$0</u>	\$54	<u>\$0</u>	<u>\$0</u>	<u>\$0</u>	<u>\$0</u>	<u>\$0</u>	\$754
TOTAL 5020		\$700	\$0	\$54	\$0	\$0	\$0	\$0	\$0	\$754

Run: 10/14/16 12:01PM		FY1	Page: 2 kcarpentier ReportBudgetMF				
		1 FY14 Actuals	2 FY15 Actuals	3 FY16 Actuals	4 FY17 Budget	5 FY18 Dept Head Budget	
		As of June 2014	As of June 2015	As of June 2016	As of June 2017		
5025 Cemetery Trustees							
01-4195-5025-233-000	Cemetery Trustees, Mileage Reim.	0.00	0.00	0.00	50.00	50.00	
01-4195-5025-238-000	Cemetery Trustees, Postage	51.36	3.84	3.83	10.00	10.00	
01-4195-5025-252-000	Cemetery Trustees, Prof. Services	950.00	1,550.00	600.00	1,200.00	1,200.00	
Cemetery Trustees Total		1,001.36	1,553.84	603.83	1,260.00	1,260.00	

Comdty	5025 - Cemetery Trustees	# of Units	Price p/Unit	Sub TTL	FY17	FY18	% Change
233	Mileage Reimbursement			50	50	50	0.0%
238	Postage			10	10	10	0.0%
252	Other Professional Services			1,200	1,200	1,200	0.0%
303	Office Supplies			0	0	0	0.0%
340	Small Operating Materials			0	0	0	0.0%
	Summary Salary and Benefits Operating Budget				0 1,260	0 1,260	<mark>0.0%</mark> 0.0%
	Total			-	1,260	1,260	0.0%

Run: 10/14/16 12:01PM		FY1	8 Dept Hea Town of Huds	0			Page: kcarpentie ReportBudgetMF
		1 FY14 Actuals	2 FY15 Actuals	3 FY16 Actuals	4 FY17 Budget	5 FY18 Dept Head Budget	
		As of June 2014	As of June 2015	As of June 2016	As of June 2017	Dudget	
5030 Town Clerk/Tax Colle	ctor						
01-4140-5030-101-000	TC/TC, Salaries	145,856.58	144,666.51	153,938.39	149,531.00	164,553.00	
01-4140-5030-105-000	TC/TC, Salaries Overtime	379.90	498.90	335.47	651.00	740.00	
01-4140-5030-108-000	TC/TC, Fica	18,641.17	17,861.21	18,774.65	18,451.00	19,607.00	
01-4140-5030-112-000	TC/TC, State Retirement	21,392.59	21,264.65	23,517.66	22,910.00	25,060.00	
01-4140-5030-119-000	TC/TC, Salary of Elected Official	52,395.20	52,129.84	55,968.69	54,921.00	54,921.00	
01-4140-5030-121-000	TC/TC, Flex Cash Benefits	45,521.67	37,520.08	36,785.18	36,091.00	36,091.00	
01-4140-5030-122-000	TC/TC, Insurance Benefits	24,875.02	20,999.54	24,674.14	25,351.00	25,451.00	
01-4140-5030-214-000	TC/TC, Notices/Newspaper Ads	837.60	245.00	588.00	400.00	400.00	
01-4140-5030-216-000	TC/TC, Deeds/Legal Documents	1,150.20	1,631.24	2,376.56	2,000.00	2,000.00	
01-4140-5030-217-000	TC/TC, Assoc. Dues, Fees	40.00	170.00	230.00	265.00	265.00	
01-4140-5030-233-000	TC/TC, Mileage Reim.	181.98	445.45	224.46	400.00	550.00	
01-4140-5030-234-000	TC/TC, Lodging	0.00	0.00	0.00	500.00	500.00	
01-4140-5030-235-000	TC/TC, Registration Fees	50.00	272.00	445.00	285.00	435.00	
01-4140-5030-238-000	TC/TC, Postage	25,759.16	32,822.36	31,267.37	30,200.00	31,000.00	
01-4140-5030-241-000	TC/TC, Printing	3,200.00	4,007.75	3,952.50	4,000.00	4,100.00	
01-4140-5030-252-000	TC/TC, Professional Services	10,034.57	7,917.96	7,900.34	10,500.00	9,000.00	
01-4140-5030-303-000	TC/TC, Office Supplies	1,610.04	2,260.34	2,413.05	2,500.00	2,500.00	
01-4140-5030-340-000	TC/TC, Sm. Operating Materials	767.36	809.61	828.00	860.00	860.00	
Town Clerk/Tax Collector T	otal	352,693.04	345,522.44	364,219.46	359,816.00	378,033.00	

Cmdty	5030 TOWN CLERK/TAX COLLECTOR	Unit	Price p/Unit	Sub TTL	FY17	FY18	% Change
1XX	Salary and Benefits Combined 5 Full Time Employees	Unit	Unit Price	326,423	307,906	326,423	6.0%
214	Notices/Newspaper Ads Notices for Elections, Filing Periods, Ads for positions			400	400	400	0.0%
216	Deeds/Legal Documents Property Tax Liens and Redemptions, filing fees, at Registry of Deeds			2,000	2,000	2,000	0.0%
217	Association Dues, Fees Association dues for Town Clerk & Tax Collector Associations, renewal fees for 1 Notary Public ar 2 Justice of the Peace	ıd		265	265	265	0.0%
233	Mileage Reimbursement For employees using their own vehicles for mandatory workshops/training sessions in Concord or other locales			550	400	550	37.5%
234	Lodging Lodging for Town Clerk Annual Conference and Tax Collector Annual Conference			500	500	500	0.0%
235	Registration Fees Fees for Annual Conferences & workshops.			435	285	435	52.6%
238	 Postage Postage for the following: 18,000 annual motor vehicle renewal letters (approx. 1500/month) 4,000 Annual Dog License Letters & 1800 Overdue Dog Notices 700-800 Delinquent Tax Notices 900 Certified Mail (Impending Lien Letters, Impending Deed Ltrs, Mortgage Notifications and Dog fines as required by NH State Law. 			31,000	30,200	31,000	2.6%
	 - 9,600 Semi Annual Tax Bills (19,200 total per year using lower bulk rate of \$0.39 avg) - 500/month miscellaneous mail 						

Cmdty	5030 TOWN CLERK/TAX COLLECTOR	Unit Price p/Unit	Sub TTL	FY17	FY18	% Change
241	Printing Printing costs of approx. 50,000 #10 window envelopes for tax bills, dog & motor vehicle notices, 25,000 #9 return envelopes, 25,000 #7 correspondence envelopes, and 25000 grey perforated paper for property tax bills.		4,100	4,000	4,100	2.5%
252	Professional Services Mortgage research for Liens/Deeds @ \$14 per parcel (approx. 350 parcels per year) and off-site storage of town records at \$310-\$330 per month. (<i>Mortgage research costs of \$14/parcel are charged back to the delinquent customers</i>).		9,000	10,500	9,000	-14.3%
303	Office Supplies		2,500	2,500	2,500	0.0%
340	Small Operating Materials Purchase of 4500 yearly dog licenses @ \$0.19/pc + shipping		860	860	860	0.0%
	Summary Salary and Benefits Operating Budget			307,906 51,910	326,423 51,610	6.0% -0.6%
	Total		0	359,816	378,033	5.1%

Town of Hudson Employee Wage & Benefit Detail Fiscal Year 2018 Budget Department 5030 Town Clerk / Tax Collector

Employee Name	Employee Title	Annual Wages	Flex	FICA/ Medicare	Pension	Health Insurance	Dental Insurance	Life & Disability Insurance	Total Benefits	Total Wage & Benefits
FULL TIME EMPI	OYEES									
Bisbing, Pamela Melanson, Donna Morrissette, Diane Ordway Jr, Roger	Assistant Town Clerk Deputy Town Clerk Assistant Town Clerk Assistant Town Clerk	\$42,750 \$43,599 \$40,390 \$37,814	\$2,053 \$10,078 \$10,593 \$0	\$3,427 \$4,106 \$3,900 \$2,893	\$4,865 \$4,962 \$4,596 \$4,303	\$13,122 \$0 \$0 \$7,910	\$533 \$1,031 \$0 \$533	\$458 \$467 \$421 \$392	\$14,113 \$1,498 \$421 \$8,835	\$67,209 \$64,243 \$59,901 \$53,845
	Total Full Time #101	\$164,553	\$22,724	\$14,327	\$18,726	\$21,032	\$2,097	\$1,738	\$24,868	\$245,198
OVERTIME										
Town Clerk	Overtime	\$740	\$0	\$57	\$84	\$0	\$0	\$0	\$0	\$881
	Total Overtime # 105	\$740	\$0	\$57	\$84	\$0	\$0	\$0	\$0	\$881
ELECTED OFFICI	ALS									
Barry, Patricia	Town Clerk/Tax Collector	\$54,921	\$13,367	\$5,224	\$6,250	\$0	\$0	\$583	\$583	\$80,345
	Total Elected Offl #119	\$54,921	\$13,367	\$5,224	\$6,250	<u>\$0</u>	<u>\$0</u>	\$583	\$583	\$80,345
TOTAL 5030		\$220,214	\$36,091	\$19,607	\$25,060	\$21,032	\$2,097	\$2,321	\$25,451	\$326,423

Run: 10/14/16 12:01PM	FY18 Dept Head Budget Town of Hudson, NH							
		1 FY14 Actuals As of June 2014	2 FY15 Actuals As of June 2015	3 FY16 Actuals As of June 2016	4 FY17 Budget As of June 2017	5 FY18 Dept Head Budget		
E077 IT Town Officers								
5077 IT - Town Officers 01-4140-5077-269-000	IT - Town Officers Software Mtce	773.00	802.00	209.00	0.00	0.00		
01-4140-5077-303-000		1,736.22	1,450.14	3,018.93	1,800.00	3,000.00		
01-4140-5077-325-000	IT - Town Officers Equipment Repairs F	0.00	0.00	166.25	0.00	0.00		
01-4140-5077-403-000	IT - Town Officers Small Equipment	0.00	0.00	1,164.00	0.00	0.00		
01-4140-5077-411-000	IT - Town Officers, Computer Equipmer	1,996.80	0.00	0.00	900.00	0.00		
01-4140-5077-412-000	IT Town Officers - Computer Software I	1,096.67	0.00	0.00	0.00	0.00		
IT - Town Officers Total		5,602.69	2,252.14	4,558.18	2,700.00	3,000.00		

Comdty	5077 IT - Town Officers	# of Units	Price p/Unit	Sub TTL	FY17	FY18	% Change
269	Software Maintenance Monthly maintenance fee for credit cards/online payments now being covered under general bank fees in the revenue account			0	0	0	0.0%
303	Other Office Supplies printer Cartridges for Town Clerk/Tax Collectors office			3,000	1,800	3,000	66.7%
325	Equipment Repair/Parts unexpected mv printer breakdowns to be covered by State DMV				0	0	0.0%
411	Computer Equipment				900	0	-100.0%
	Summary Salary and Benefits Operating Budget				0 2,700	0 3,000	0.0% 0.0%
	Total			-	2,700	3,000	0.0%



TOWN OF HUDSON MODERATOR



12 School Street • Hudson, New Hampshire 03051 • Tel: 603-886-6024 • Fax: 603-598-6481

October 10, 2016

To: Board of Selectmen From: Paul Inderbitzen, Moderator

RE: FY 2018 BUDGET

Ladies & Gentlemen,

The Moderator's FY 18 budget request includes my proposal to increase the hourly wage for the Poll Workers from \$ 7.25 per hour to \$ 9.00 per hour. As you know, these employees work a very long and tiring day of 15 hours. At the current rate, after taxes are deducted, most of them barely take home \$100.

At the proposed rate, the take home amount would increase to a little over \$124 after taxes. If the Town was paying overtime in excess of 8 hours, this would be equivalent to 8 hours at the current rate plus time & $\frac{1}{2}$ for the additional 7 hours. We currently pay the Counselors for the summer recreation program \$ 9.50 per hour.

Our Ballot workers are a dedicated group of people who provide a valuable service to the Town. I hope that you will support this modest increase.

Thank you for your consideration.

Run: 10/14/16 12:01PM	FY18 Dept Head Budget Town of Hudson, NH							
		1 FY14 Actuals	2 FY15 Actuals	FY16 Actuals	4 FY17 Budget	5 FY18 Dept Head Budget		
		As of June 2014	As of June 2015	As of June 2016	s of June 2016 As of June 2017			
5041 Moderator								
01-4140-5041-102-000	Moderator, Salaries Part Time	1,321.33	5,546.41	4,961.96	6,699.00	2,430.00		
01-4140-5041-108-000	Moderator, Fica	19.41	47.53	28.68	554.00	205.00		
01-4140-5041-119-000	Moderator, Salaries of Elected Official	253.69	621.31	375.00	500.00	250.00		
01-4140-5041-120-000	Moderator, Police Detail	0.00	0.00	0.00	2,850.00	200.00		
01-4140-5041-203-000	Moderator, Small Equip Repairs	0.00	185.00	0.00	500.00	500.00		
01-4140-5041-230-000	Moderator, Meals (In Town)	516.16	1,873.13	1,364.79	1,800.00	600.00		
01-4140-5041-241-000	Moderator, Printing	2,989.50	3,119.90	3,252.20	3,400.00	3,400.00		
01-4140-5041-252-000	Moderator, Professional Services	0.00	1,312.25	295.44	400.00	200.00		
01-4140-5041-257-000	Moderator, Equipment Programming	1,860.00	4,486.00	2,844.00	4,800.00	2,225.00		
01-4140-5041-303-000	Moderator, Office Supplies	0.00	14.97	83.94	200.00	200.00		
01-4140-5041-340-000	Moderator, Sm. Operating Mtls	3,340.33	0.00	0.00	1,900.00	600.00		
Moderator Total		10,300.42	17,206.50	13,206.01	23,603.00	10,810.00		

Comdty	5041 - Moderator	# of Units	Price p/Unit	Sub TTL	FY17	FY18	% Change
1XX	Salary and Benefits				10,603	3,085	-70.9%
				3,085	-)	-)	
203	Small Equipment Repairs				500	500	0.0%
	Repair and service for voting machines.			500			
230	Meals (In Town)				1,800	600	-66.7%
	Meals for Poll Workers (approx. 24 people per election).			600	,		
241	Printing				3,400	3,400	0.0%
	Ballots for Town Elections (assumes 2 pages).			3,400	0,100	0,100	0.070
252	Other Professional Services				400	200	-50.0%
232	Additional help for ballot counting and reconciliation if needed.			200	400	200	-30.070
257				2 225	4 000	2 225	52 (0)
257	Equipment Programming Election machine programming	1	1,100	2,225	4,800	2,225	-53.6%
	Annual maintenance fee	1 5	225				
		5	220				
303	Office Supplies			200	200	200	0.0%
340	Small Operating Materials				1,900	600	-68.4%
	2 sets of Voting Booths (\$857/set plus shipping)			600	,		
	Summary						
	Salary and Benefits				10,603	3,085	-70.9%
	Operating Budget				13,000	7,725	-40.6%
	Total			-	23,603	10,810	-54.2%

DEPARTMENT 5041 – MODERATOR

Fiscal Year 2018 Budget Request (7/1/17 – 6/30/18)

This budget assumes one (1) Town Election 3/13/2018) and one (1) Town Deliberative Session

Line Item	Description	Budget Request
102 Salaries Part Time	Salaries for Poll Workers*	\$ 2430
108 FICA	6.2% FICA + 1.45% Medicare	\$ 205
119 Salaries of Elected Officials	Moderator Salary (X 2 meetings)	\$ 250
120 Police Detail	Police services during elections	\$ 200
203 Small Equipment Repairs	Repair and service for voting machines	\$ 500
230 Meals (In Town)	Meals for Poll Workers (Approx. 24 people/election)	\$ 600
241 Printing	Ballots for Town Election (assumes 2 pages) \$.38/page (printing & collating) for 4500 ballots	\$ 3400
252 Professional Services	Additional help for ballot counting.	\$ 200
257 Equipment Programming	Election machine programming (\$1100/election) and Annual Maintenance Fee (\$ 1125) (5 machines)	\$ 2225
303 Office Supplies	Misc. supplies/film	\$ 200
340 Small Operating Materials	New podium	\$ 600
	Total FY 2018 Budget Request	\$ 10,810

*Election Poll Workers: (Proposed pay rate \$9.00/hr. X 15 hours)

- 8 Ballot Clerks
- 4 Assistant Moderators on Machines
- 2-3 Assistant Moderators/Selectmen
- 1 Moderator (\$ 125/election)
- 3 Supervisors of Checklist

Also present for meals:

- 1 Town Clerk
- 3 Selectmen (average)

Town Deliberative Session:

- 1 Moderator (\$ 125/election)
- 3 Supervisors of the Checklist

Town of Hudson Employee Wage & Benefit Detail Fiscal Year 2018 Budget Department 5041 Moderator

				FIGA		XX 1.1		Life &	T 1	T . 1 XY
Employee	Employee	Annual	Flex	FICA/	ъ :	Health	Dental	Disability	Total	Total Wage
Name	Title	Wages		Medicare	Pension	Insurance	Insurance	Insurance	Benefits	& Benefits
PART TIME EMPLOY	TEES									
Moderator	Election Workers	\$2,430	\$0	\$186	\$0	\$0	\$0	\$0	\$0	\$2,616
Note: Election workers a	re paid minimum wage of \$7.									
		-								
	Total Part Time # 102	\$2,430	\$0	\$186	\$0	\$0	\$0	\$0	\$0	\$2,616
ELECTED OFFICIAL	5									
		***	* •	\$10	\$ 0	42 co				
Moderator	Moderator	\$250	\$0	\$19	\$0	\$0	\$0	\$0	\$0	\$269
	Total Part Time # 119	\$250	\$0	\$19	\$0	\$0	\$0	\$0	\$0	\$269
		<u> </u>								φ 2 09
Police Detail										
Moderator		\$200	\$0		\$0	\$0	\$0	\$0	\$0	\$200
	Total Part Time # 120	\$200	\$0	\$0	\$0	\$0	\$0	\$0	\$0	\$200
TOTAL 5041		¢2 990	¢0.	¢205	¢0	ቀሳ	¢0.	¢0	¢0.	¢2 005
TOTAL 5041		\$2,880	<u>\$0</u>	\$205	\$0	\$0	<u>\$0</u>	<u>\$0</u>	<u>\$0</u>	\$3,085

Run: 10/14/16 12:01PM		FY1	Page: 5 kcarpentier				
		1 FY14 Actuals As of June 2014	2 FY15 Actuals As of June 2015	3 FY16 Actuals As of June 2016	4 FY17 Budget As of June 2017	5 FY18 Dept Head Budget	
5042 Supervisor of the Che	cklist						
01-4140-5042-108-000	Superv of Chklst, Fica	251.76	306.30	156.86	296.00	312.00	
01-4140-5042-119-000	Superv of Chklst, Salaries of Elected O	3,293.63	4,004.15	2,050.66	3,870.00	4,080.00	
01-4140-5042-238-000	Superv of Chklst, Postage	11.46	25.69	22.86	196.00	196.00	
01-4140-5042-241-000	Superv of Chklst, Printing	0.00	0.00	124.80	200.00	200.00	
01-4140-5042-303-000	Superv of Chklst, Office Supplies	131.27	26.16	362.96	100.00	100.00	
01-4140-5042-411-000	Superv of Chklst, New Computers	500.00	0.00	0.00	0.00	0.00	
Supervisor of the Checklist	t Total	4,188.12	4,362.30	2,718.14	4,662.00	4,888.00	

Comdty	5042 - Supervisor of the Checklist	# of Units	Price p/Unit	Sub TTL	FY17	FY18	% Change
1XX	Salary and Benefits Salary & FICA for the three (3) elected Supervisors. Each is paid \$1,000 per year. 120 hours of temporary labor at \$9.00 per hour to assist with election activities.			4,392	4,166	4,392	5.4%
238	Postage 400 pieces of mail @ \$0.49 each.			196	196	196	0.0%
241	Printing			200	200	200	0.0%
303	Office Supplies			100	100	100	0.0%
	Summary Salary and Benefits Operating Budget				4,166 496	4,392 496	5.4% 0.0%
	Total			-	4,662	4,888	4.9%

Town of Hudson Employee Wage & Benefit Detail Fiscal Year 2018 Budget Department 5042 Supervisors of the Checklist

								Life &		
Employee	Employee	Annual	Flex	FICA/		Health	Dental	Disability	Total	Total Wage
Name	Title	Wages		Medicare	Pension	Insurance	Insurance	Insurance	Benefits	& Benefits
PART TIME EMPLOYEI	ES									
Supervisors of the Checklist	Supervisor	\$1,000	\$0	\$77	\$0	\$0	\$0	\$0	\$0	\$1,077
Supervisors of the Checklist	Supervisor	\$1,000	\$0	\$77	\$0	\$0	\$0	\$0	\$0	\$1,077
Supervisors of the Checklist	Supervisor	\$1,000	\$0	\$77	\$0	\$0	\$0	\$0	\$0	\$1,077
Supervisors of the Checklist	Election Activities	\$1,080	\$0	\$83	\$0	\$0	\$0	\$0	\$0	\$1,163
	Total Elected Official # 119	\$4,080	<u>\$0</u>	\$312	<u>\$0</u>	<u>\$0</u>	<u>\$0</u>	<u>\$0</u>	<u>\$0</u>	\$4,392
TOTAL 5042		\$4,080	\$0	\$312	\$0	\$0	\$0	\$0	\$0	\$4,392

Run: 10/14/16 12:01PM		FY1	8 Dept Hea Town of Huds	0			Page: 8 kcarpentier ReportBudgetMF
		1 FY14 Actuals	2 FY15 Actuals	3 FY16 Actuals	4 FY17 Budget	5 FY18 Dept Head Budget	
		As of June 2014	As of June 2015	As of June 2016	As of June 2017	Duagot	
5050 Town Treasurer							
01-4199-5050-108-000	Town Treas., Fica	573.72	573.72	573.72	574.00	574.00	
01-4199-5050-119-000	Town Treas., Salary of Elected Official	7,500.00	7,500.00	7,500.00	7,500.00	7,500.00	
Town Treasurer Total		8,073.72	8,073.72	8,073.72	8,074.00	8,074.00	

Comdty	5050 - Town Treasurer	# of Units	Price p/Unit	Sub TTL	FY17	FY18	% Change
1XX	Salary and Benefits Salary & FICA for the Town Treasurer. This elected position pays \$7,500 per year.			8,074	8,074	8,074	0.0%
	Summary Salary and Benefits Operating Budget				8,074 0	8,074 0	0.0% 0.0%
	Total			-	8,074	8,074	0.0%

Town of Hudson Employee Wage & Benefit Detail Fiscal Year 2018 Budget Department 5050 Town Treasurer

Employee Name	Employee Title	Annual Wages	Flex	FICA/ Medicare	Pension	Health Insurance	Dental Insurance	Life & Disability Insurance	Total Benefits	Total Wage & Benefits
PART TIME EMPI	LOYEES									
Town Treasurer	Treasurer	\$7,500	\$0	\$574	\$0	\$0	\$0	\$0	\$0	\$8,074
	Total Elected Official # 119	\$7,500	<u>\$0</u>	\$574	<u>\$0</u>	<u>\$0</u>	<u>\$0</u>	<u> </u>	<u>\$0</u>	\$8,074
TOTAL 5050		\$7,500	<u>\$0</u>	\$574	\$0	<u>\$0</u>	<u>\$0</u>	<u> </u>	\$0	\$8,074

Run: 10/14/16 12:01PM		Page: 9 kcarpentier					
		1 FY14 Actuals	2 FY15 Actuals	3 FY16 Actuals	4 FY17 Budget	5 FY18 Dept Head Budget	
		As of June 2014	As of June 2015	As of June 2016	As of June 2017	Dudget	
5055 Sustainability Commi	ttee						
01-4199-5055-214-000	Sustainability Comm, News Ads	0.00	0.00	130.40	200.00	200.00	
01-4199-5055-217-000	Sustainability Comm, Dues and Fees	0.00	0.00	0.00	200.00	200.00	
01-4199-5055-233-000	Sustainability Comm, Mileage Reimb	88.98	0.00	0.00	100.00	100.00	
01-4199-5055-241-000	Sustainability Comm, Printing	151.00	0.00	233.97	700.00	700.00	
01-4199-5055-252-000	Sustainibility Comm, Prof. Services	0.00	0.00	0.00	100.00	100.00	
01-4199-5055-266-000	Sustainability Comm, Portable Toilets	0.00	0.00	129.00	0.00	0.00	
01-4199-5055-303-000	Sustainability Comm, Office Supplies	199.98	26.00	30.06	100.00	100.00	
01-4199-5055-340-000	Sustainability Comm, Small Oper Mater	21.78	832.20	416.14	3,000.00	3,000.00	
Sustainability Committee T	otal	461.74	858.20	939.57	4,400.00	4,400.00	

Comdty	5055 - Sustainability Committee	Sub TTL	FY17	FY18	% Change
214	Notices/Newspaper Ads		200	200	0.0%
	Notices, newspaper ads when meeting notices are required.	200			
217	Dues and Fees		200	200	0.0%
		200	100	100	0.001
233	Mileage Reimbursement	100	100	100	0.0%
241	Printing amd Publications		700	700	0.0%
252	Other Professional Services	700	100	100	0.0%
252		100	100	100	0.070
303	Office Supplies	100	100	100	0.0%
340	Small Operating Materials	100	3,000	3,000	0.0%
	Purchase compost bins, kitchen pails, and recycle sorters to be sold to public	3,000			
	with an offsetting revenue of \$3,000 in GF 4759 Misc Revenue				
	Summary				
	Salary and Benefits		0	0	0.0%
	Operating Budget		4,400	4,400	0.0%
	Total	-	4,400	4,400	0.0%

Run: 10/14/16 12:01PM		FY18 Dept Head Budget Town of Hudson, NH						
		1 FY14 Actuals	FY14 FY15 FY1		ls Actuals Actuals Budget Dept Head		FY18	
		As of June 2014	As of June 2015	As of June 2016	As of June 2017			
5063 Benson Park Commit	tee							
01-4520-5063-230-000	Benson Park Comm, Meals In Town	14.83	29.05	15.41	600.00	600.00		
01-4520-5063-241-000	Benson Park Comm, Printing and Signs	0.00	0.00	0.00	500.00	500.00		
01-4520-5063-303-000	Benson Park Comm, Office Supplies	0.00	0.00	0.00	100.00	100.00		
01-4520-5063-450-000	Benson Park Comm, Capital Res Fund	0.00	1,600.00	0.00	0.00	0.00		
Benson Park Committee To	otal	14.83	1,629.05	15.41	1,200.00	1,200.00		

Cmdty	5063 Benson Park Committee	Unit	Price/Unit	Sub TTL	FY17	FY18	% Change
230	Meals in Town Bottled water, paper & plastic goods, purchased food for volunteer work days			600	600	600	0.0%
241	Printing and Signs			500	500	500	0.0%
303	Office Supplies			100	100	100	0.0%
	Summary Operating Budget				1,200	1,200	0.0%
	Total			-	1,200	1,200	0.0%

Run: 10/14/16 12:01PM		Page: 39 kcarpentier ReportBudgetMF					
		1 FY14 Actuals As of June 2014	2 FY15 Actuals As of June 2015	3 FY16 Actuals As of June 2016	4 FY17 Budget As of June 2017	5 FY18 Dept Head Budget	
5563 Benson Park Operatio	ons						
01-4312-5563-105-000	Benson Park Oper, Overtime	0.00	0.00	12,112.06	12,390.00	13,314.00	
01-4312-5563-108-000	Benson Park Oper, Payroll Taxes	0.00	0.00	0.00	948.00	1,019.00	
01-4312-5563-112-000	Benson Park Oper, State Retirement	0.00	0.00	0.00	1,384.00	1,515.00	
01-4312-5563-202-000	Benson Park Oper, Sm Equip Mtce	0.00	0.00	164.94	1,200.00	900.00	
01-4312-5563-203-000	Benson Park Oper, Sm Equipment	139.78	109.00	168.69	500.00	750.00	
01-4312-5563-206-000	Benson Park Oper, Electricity	677.83	604.20	800.89	1,000.00	800.00	
01-4312-5563-252-000	Benson Park Oper, Professional Servic	0.00	0.00	11,880.00	0.00	0.00	
01-4312-5563-266-000	Benson Park Oper, Portable Toilets	3,791.25	3,569.15	4,737.35	7,000.00	7,000.00	
01-4312-5563-267-000	Benson Park Oper, Park Mtce	20,040.62	26,454.47	19,636.19	22,000.00	22,000.00	
01-4312-5563-304-000	Benson Park Oper, Gasoline	0.00	0.00	700.00	700.00	700.00	
01-4312-5563-450-000	Benson Park Oper, Capital Res Fund	0.00	7,400.00	0.00	0.00	0.00	
Benson Park Operations To	otal	24,649.48	38,136.82	50,200.12	47,122.00	47,998.00	

Cmdty	5563 Benson Park Operations	Unit	Price/Unit	Sub TTL	FY17	FY18	% Change
1XX	Salary and Benefits 400 overtime hours, Laborer Step 6			15,848	14,722	15,848	7.6%
202	Small Equipment Maintenance			900	1,200	900	-25.0%
203	Small Equipment			750	500	750	50.0%
206	Electricity Park and Hazelton Barn			800	1,000	800	-20.0%
266	Portable Toilets Portable toilet service two times per week (Apr - Nov: 5 toilets), (Dec - Mar: 1 toilet)			7,000	7,000	7,000	0.0%
267	Park Maintenance Mulch/bark chips/loam/hydroseed/fertilizer Office projects Misc building repairs Misc expenses			7,000 10,000 1,000 4,000	22,000	22,000	0.0%
304	Gasoline			700	700	700	0.0%
	Summary Salary and Benefits Operating Budget				14,722 32,400	15,848 32,150	7.6% -0.8%
	Total			-	47,122	47,998	1.9%

Town of Hudson Employee Wage & Benefit Detail Fiscal Year 2018 Budget Department 5563 Benson Park Operations

Employee Name	Employee Title	Annual Wages	Flex	FICA/ Medicare	Pension	Health Insurance	Dental Insurance	Life & Disability Insurance	Total Benefits	Total Wage & Benefits
OVERTIME										
Benson Park Operations (400 Hours at Laborer Ste	Highway Coverage p 6 Rate)	\$13,314	\$0	\$1,019	\$1,515	\$0	\$0	\$0	\$0	\$15,848
	Total Overtime # 105	\$13,314	<u>\$0</u>	\$1,019	\$1,515	<u>\$0</u>	<u>\$0</u>	<u>\$0</u>	\$0	\$15,848
TOTAL 5563		\$13,314	\$0	\$1,019	\$1,515	\$0	\$0	\$0	\$0	\$15,848

Run: 10/14/16 12:01PM		Page: 11 kcarpentier ReportBudgetMF					
		1 FY14 Actuals		3 FY16 Actuals	4 FY17 Budget	5 FY18 Dept Head Budget	
		As of June 2014	As of June 2015	As of June 2016	As of June 2017		
5070 Municipal Budget Cor							
01-4199-5070-214-000	Budget Cmte, Notices/Newspaper Ads	0.00	0.00	202.13	100.00	200.00	
01-4199-5070-215-000	Budget Cmte, Publications	0.00	0.00	0.00	165.00	0.00	
01-4199-5070-235-000	Budget Cmte, Registrations	0.00	0.00	400.00	105.00	500.00	
01-4199-5070-238-000	Budget Cmte, Postage	0.00	0.00	0.97	150.00	25.00	
01-4199-5070-303-000	Budget Cmte, Office Supplies	65.22	15.00	126.84	407.00	200.00	
Municipal Budget Committ	ee Total	65.22	15.00	729.94	927.00	925.00	

Comdty	5070 - Budget Committee	# of Units	Price p/Unit	Sub TTL	FY17	FY18	% Change
214	Notices, Newspaper Ads			200	100	200	100.0%
215	Publications			0	165	0	0.0%
235	Registrations			500	105	500	-79.0%
238	Postage			25	150	25	500.0%
252	Other Professional Services			0	0	0	0.0%
303	Office Supplies			200	407	200	103.5%
	Summary Salary and Benefits Operating Budget				0 927	0 925	0.0% -0.2%
	Total			-	927	925	-0.2%

Run: 10/14/16 12:01PM		Page: 13 kcarpentier ReportBudgetMF					
		1 FY14 Actuals	2 FY15 Actuals	3 FY16 Actuals	4 FY17 Budget	5 FY18 Dept Head Budget	
		As of June 2014	As of June 2015	As of June 2016	As of June 2017		
5080 Ethics Committee							
01-4199-5080-214-000	Ethics Cmte, Notices/Newspaper	0.00	0.00	0.00	25.00	25.00	
01-4199-5080-238-000	Ethics Cmte, Postage	0.46	0.00	0.00	0.00	0.00	
01-4199-5080-252-000	Ethics Cmte Other Prof. Services	0.00	0.00	0.00	50.00	50.00	
01-4199-5080-303-000	Ethics Cmte, Office Supplies	0.00	0.00	0.00	25.00	25.00	
Ethics Committee Total		0.46	0.00	0.00	100.00	100.00	

Comdty	5080 - Ethics Committee	# of Units	Price p/Unit	Sub TTL	FY17	FY18	% Change
214	Notices/Newspaper Ads				25	25	0.0%
	Notices, newspaper ads when meeting notices are required.			25			
252	Other Professional Services				50	50	0.0%
	Minute taking when required.			50			
303	Office Supplies				25	25	0.0%
				25			
	Summary						
	Salary and Benefits				0	0	0.0%
	Operating Budget				100	100	0.0%
	Total			-	100	100	0.0%

Run: 10/14/16 12:01PM		FY1	8 Dept Hea Town of Huds	•	Page: 1 kcarpentie ReportBudgetMF		
		1 FY14 Actuals	2 FY15 Actuals	3 FY16 Actuals	4 FY17 Budget	5 FY18 Dept Head Budget	
		As of June 2014	As of June 2015	As of June 2016	As of June 2017	Dudget	
5110 Board of Selectment/	Admin						
01-4130-5110-101-000	BOS/Adm, Salaries Full Time	186,746.43	189,595.02	200,423.80	199,829.00	206,868.00	
01-4130-5110-102-000	BOS/Adm, Salaries Part Time	0.00	368.88	0.00	0.00	0.00	
01-4130-5110-105-000	BOS/Adm,Salaries Overtime	3,288.05	3,541.65	4,363.99	3,385.00	3,522.00	
01-4130-5110-108-000	BOS/Adm, Fica	17,025.23	17,391.26	18,424.48	18,672.00	19,220.00	
01-4130-5110-112-000	BOS/Adm, State Retirement	20,444.02	20,815.72	22,874.55	22,699.00	23,942.00	
01-4130-5110-119-000	BOS, Salaries of Elected Officials	16,000.20	16,000.06	16,000.20	16,000.00	16,000.00	
01-4130-5110-120-000	BOS/Adm, Police Detail	0.00	240.00	0.00	0.00	0.00	
01-4130-5110-121-000	BOS/Adm, Flex Cash Benefits	24,287.08	24,858.08	25,336.12	24,858.00	24,858.00	
01-4130-5110-122-000	BOS/Adm, Insurance Benefits	24,440.17	23,740.18	21,768.44	22,425.00	22,456.00	
01-4130-5110-214-000	BOS/Adm, Notices/Newspaper Ads	1,555.70	2,871.88	1,911.01	2,200.00	2,100.00	
01-4130-5110-215-000	BOS/Adm, Publications	631.81	644.31	644.31	650.00	650.00	
01-4130-5110-217-000	BOS/Adm, Asso. Dues/Fees	21,234.72	21,072.00	21,774.00	21,280.00	22,300.00	
01-4130-5110-220-000	BOS/Adm, Service Recognition	0.00	450.00	456.37	250.00	250.00	
01-4130-5110-233-000	BOS/Adm, Mileage Reim.	0.00	0.00	25.06	30.00	27.00	
01-4130-5110-235-000	BOS/Adm. Registration Fees	405.00	305.00	395.00	400.00	400.00	
01-4130-5110-237-000	BOS/Adm, Training	0.00	585.00	0.00	0.00	0.00	
01-4130-5110-238-000	BOS/Adm, Postage	314.09	468.40	385.03	425.00	400.00	
01-4130-5110-241-000	BOS/Adm, Printing	10,402.32	9,192.42	12,235.54	8,900.00	8,900.00	
01-4130-5110-252-000	BOS/Adm. Prof. Services	567.02	43.05	13,457.92	5,000.00	4,250.00	
01-4130-5110-301-000	BOS/Adm, Paper	290.18	0.00	74.97	220.00	200.00	
01-4130-5110-303-000	BOS/Adm. Office Supplies	528.83	476.65	636.59	515.00	400.00	
01-4130-5110-345-000	BOS/Adm, Community Relations	399.74	340.00	530.00	400.00	400.00	
Board of Selectment/Admin	n Total	328,560.59	332,999.56	361,717.38	348,138.00	357,143.00	

Comdty	5110 Board of Selectmen #	t of Units Price p/Un	it Sub TTL	FY17	FY18	% Change
1XX	Salary and Benefits			307,869	316,867	2.9%
	Salaries and benefits for the Town Administrator, Executive Assistant, Administrative Aide and the Board of Selectmen.		316,867			
214	Notices, Newspaper Ads			2,200	2,100	-4.5%
	Miscellaneous required notices		2,100			
215	Publications			650	650	0.0%
	RSA updates, annual subscription to the Telegraph, miscellaneous municipal publications.		650			
217	Association Dues/Fees			21,280	22,300	4.8%
	Annual membership dues for the Chamber of Commerce (\$580)		22,300			
	Welfare Association (\$50), NH Managers Association (\$70), NHMA (\$21,500) and miscellaneous (\$100).					
220	Service Recognition			250	250	0.0%
	Employee service recognition awards.		250			
233	Mileage Reimbursement			30	27	-10.0%
	Mileage reimbursement for personal vehicle usage.		27			
235	Registration Fees			400	400	0.0%
	Fees for NHMA annual conference and Chamber dinners		400			
238	Postage		100	425	400	-5.9%
241	Printing		400	8,900	8,900	0.0%
	Annual Town Report, Warrant, Sample Ballot, Codebook and		8,900			
	supplements.					
252	Other Professional Services		1.0.70	5,000	4,250	100.0%
	Deeded Property Maintenance		4,250			

Fiscal Year 2018 Budget

Comdty	5110 Board of Selectmen	# of Units	Price p/Unit	Sub TTL	FY17	FY18	% Change
301	Paper				220	200	-9.1%
	Letterhead, envelopes, business cards.			200			
303	Office Supplies				515	400	-22.3%
	All other office supplies including supplies for the fax machine.			400			
345	Community Relations				400	400	0.0%
	Town meeting expenses, cards and flowers			400			
	Summary						
	Salary and Benefits				307,869	316,867	2.9%
	Operating Budget				40,270	40,277	0.0%
	Total			-	348,139	357,144	2.6%

Town of Hudson Employee Wage & Benefit Detail Fiscal Year 2018 Budget Department 5110 Board of Selectmen

Employee Name	Employee Title	Annual Wages	Flex	FICA/ Medicare	Pension	Health Insurance	Dental Insurance	Life & Disability Insurance	Total Benefits	Total Wage & Benefits
FULL TIME EMPL	OYEES									
Graham, Donna Kaempf, Susan Malizia, Stephen	Executive Assistant Administrative Aide Town Administrator	\$50,876 \$43,080 \$112,912	\$12,429 \$0 \$12,429	\$4,843 \$3,296 \$9,589	\$5,790 \$4,903 \$12,849	\$0 \$15,820 \$0	\$1,876 \$1,031 \$1,876	\$545 \$439 \$868	\$2,421 \$17,291 \$2,744	\$76,359 \$68,569 \$150,522
	Total Full Time #101	\$206,868	\$24,858	\$17,727	\$23,542	\$15,820	\$4,784	\$1,852	\$22,456	\$295,450
ELECTED OFFICL	ALS									
Board of Selectmen	Chairman	\$3,200	\$0	\$245	\$0	\$0	\$0	\$0	\$0	\$3,445
Board of Selectmen	Vice-Chairman	\$3,200	\$0	\$245	\$0	\$0	\$0	\$0	\$0	\$3,445
Board of Selectmen	Selectman	\$3,200	\$0	\$245	\$0	\$0	\$0	\$0	\$0	\$3,445
Board of Selectmen	Selectman	\$3,200	\$0	\$245	\$0	\$0	\$0	\$0	\$0	\$3,445
Board of Selectmen	Selectman	\$3,200	\$0	\$245	\$0	\$0	\$0	\$0	\$0	\$3,445
	Total Part Time # 119	\$16,000	\$0	\$1,224	<u>\$0</u>	<u>\$0</u>	<u>\$0</u>	<u>\$0</u>	<u>\$0</u>	\$17,224
OVERTIME										
Graham, Donna	Executive Assistant	\$3,522	\$0	\$269	\$401	\$0	\$0	\$0	\$0	\$4,192
	Total Overtime # 105	\$3,522	<u>\$0</u>	\$269	\$401	\$0	<u>\$0</u>	<u>\$0</u>	<u>\$0</u>	\$4,192
TOTAL 5110		\$226,390	\$24,858	\$19,220	\$23,942	\$15,820	\$4,784	\$1,852	\$22,456	\$316,867

Run: 10/14/16 12:01PM	FY18 Dept Head Budget Town of Hudson, NH								
		1 FY14 Actuals	2 FY15 Actuals	3 FY16 Actuals	4 FY17 Budget	5 FY18 Dept Head Budget			
		As of June 2014	As of June 2015	As of June 2016	As of June 2017	200900			
5120 Town Hall Operations									
01-4194-5120-101-000	Town Hall , Salaries Full Time	26,817.23	28,296.91	29,121.48	27,364.00	28,460.00			
01-4194-5120-102-000	Town Hall, Salaries Part Time	448.11	202.40	0.00	0.00	0.00			
01-4194-5120-105-000	Town Hall, Overtime	554.09	71.42	431.27	607.00	619.00			
01-4194-5120-108-000	Town Hall, Fica	2,962.91	2,974.63	3,041.25	2,911.00	2,995.00			
01-4194-5120-112-000	Town Hall, State Retirement	3,005.48	3,074.66	3,295.54	3,124.00	3,309.00			
01-4194-5120-121-000	Town Hall, Flex Cash Benefits	9,846.10	10,077.60	10,271.40	10,078.00	10,078.00			
01-4194-5120-122-000	Town Hall, Insurance Benefits	1,484.52	1,511.82	1,516.50	1,493.00	1,500.00			
01-4194-5120-206-000	Town Hall, Electricity	24,935.35	29,546.44	22,595.15	26,500.00	25,000.00			
01-4194-5120-207-000	Town Hall, Water and Sewer	1,195.42	1,131.13	1,183.53	1,200.00	1,200.00			
01-4194-5120-210-000	Town Hall, Natural Gas	4,840.28	4,545.80	2,630.29	4,500.00	3,200.00			
01-4194-5120-224-000	Town Hall, Building Maint	31,023.32	23,006.78	14,113.08	10,000.00	11,000.00			
01-4194-5120-304-000	Town Hall, Gasoline	0.00	3.17	0.00	0.00	0.00			
01-4194-5120-319-000	Town Hall, Uniforms	34.99	263.40	169.90	400.00	400.00			
01-4194-5120-322-000	Town Hall, Janitorial Supplies	1,813.83	1,832.55	2,131.36	1,950.00	2,100.00			
01-4194-5120-326-000	Town Hall, Furniture	0.00	1,879.60	3,442.00	0.00	0.00			
Fown Hall Operations Tota	I	108,961.63	108,418.31	93,942.75	90,127.00	89,861.00			

Comdty	5120 Town Hall # of Units	Price p/Unit	Sub TTL	FY17	FY18	% Change
1XX	Salary and Benefits Salary & benefits cost for the custodian/maintenance person.		46,961	45,578	46,961	3.0%
206	Electricity For electricity at Town Hall.		25,000	26,500	25,000	-5.7%
207	Water and Sewer For water and sewer at Town Hall.		1,200	1,200	1,200	0.0%
210	Natural Gas For natural gas at Town Hall.		3,200	4,500	3,200	-28.9%
224	Building Maintenance		5,200	10,000	11,000	10.0%
	Annual chairlift, fire alarm and extinguisher inspections. Includes any necessary plumbing and electrical work and repairs. Semiannual inspections of HVAC system. Miscellaneous purchases such as keys, hardware, filters, paint, tools, etc. Miscellaneous major maintenance such as replacement of parts to heating and cooling equipment, electrical system components, exterior, interior, structural repairs including roof, siding, gutters, carpeting, walls, doors and windows.		11,000			
319	Uniforms Custodian Uniform Allowance per Admin & Support Union contract.		400	400	400	0.0%
322	Janitorial Supplies Supplies to maintain Town Hall including, but not limited to, paper towels, toilet paper, light bulbs, garbage bags, floor wax, etc.		2,100	1,950	2,100	7.7%
	Summary Salary and Benefits Operating Budget			45,578 44,550	46,961 42,900	3.0% -3.7%
	Total		-	90,128	89,861	-0.3%

Town of Hudson Employee Wage & Benefit Detail Fiscal Year 2018 Budget Department 5120 Town Hall

Employee Name	Employee Title	Annual Wages	Flex	FICA/ Medicare	Pension	Health Insurance	Dental Insurance	Life & Disability Insurance	Total Benefits	Total Wage & Benefits
FULL TIME EMPLO	YEES									
Madeiros, Wayne	Custodian	\$28,460	\$10,078	\$2,948	\$3,239	\$0	\$1,031	\$469	\$1,500	\$46,224
	Total Full Time # 101	\$28,460	\$10,078	\$2,948	\$3,239	\$0	\$1,031	\$469	\$1,500	\$46,224
OVERTIME										
Vacation Coverage	Custodian	\$619	\$0	\$47	\$70	\$0	\$0	\$0	\$0	\$737
	Total Overtime # 105	\$619	<u>\$0</u>	<u>\$47</u>	\$70	<u>\$0</u>	<u>\$0</u>	<u>\$0</u>	<u>\$0</u>	\$737
TOTAL 5120		\$29,079	\$10,078	\$2,995	\$3,309	\$0	\$1,031	\$469	\$1,500	\$46,961

Run: 10/14/16 12:01PM		FY1	8 Dept Hea Town of Huds	•			Page: 16 kcarpentier ReportBudgetMF
		1 FY14 Actuals	2 FY15 Actuals	3 FY16 Actuals	4 FY17 Budget	5 FY18 Dept Head Budget	
		As of June 2014	As of June 2015	As of June 2016	As of June 2017		
5125 Hudson Community C	Center						
01-4194-5125-101-000	CommCtr, Salaries Full Time	8,481.06	8,919.96	9,814.04	10,525.00	10,946.00	
01-4194-5125-102-000	CommCtr, Salaries Part Time	10,159.75	9,626.75	11,241.05	7,231.00	7,516.00	
01-4194-5125-108-000	CommCtr, Fica	1,408.47	1,418.74	1,610.64	1,358.00	1,412.00	
01-4194-5125-112-000	CommCtr, State Retirement	913.62	961.23	1,096.27	1,176.00	1,246.00	
01-4194-5125-206-000	CommCtr, Electricity	15,895.17	19,131.47	14,961.65	12,000.00	12,000.00	
01-4194-5125-207-000	CommCtr, Water and Sewer	1,124.18	799.65	718.54	1,100.00	900.00	
01-4194-5125-208-000	CommCtr, Phone	420.00	420.00	350.00	0.00	0.00	
01-4194-5125-210-000	CommCtr, Natural Gas	9,439.42	7,790.96	3,563.28	8,200.00	7,500.00	
01-4194-5125-224-000	CommCtr, Building Mtce	5,800.33	3,994.82	12,542.51	7,090.00	7,500.00	
01-4194-5125-322-000	CommCtr, Janitorial Supplies	634.80	1,724.56	1,156.86	2,800.00	2,500.00	
01-4194-5125-403-000	CommCtr, Small Equipment	0.00	2,147.92	0.00	0.00	0.00	
Hudson Community Center	Total	54,276.80	56,936.06	57,054.84	51,480.00	51,520.00	

Comdty	5125 Community Center # of Units	Price p/Unit	Sub TTL	FY17	FY18	% Change
1XX	Salary and Benefits Salary & benefits cost for the custodian/maintenance person and part time events custodian.		21,120	20,289	21,120	4.1%
206	Electricity For electricity at the Community Center.		12,000	12,000	12,000	0.0%
207	Water and Sewer For water and sewer at the Community Center.		900	1,100	900	-18.2%
210	Natural Gas For natural gas at the Community Center.		7,500	8,200 0	7,500	-8.5%
224	Building Maintenance Fire alarm and extinguisher testing, HVAC filter change and inspection, hardware, paint, tools, etc. Miscellaneous major maintenance		7,500	7,090	7,500	5.8%
	such as replacement of parts to heating and cooling equipment, electrical system components, exterior, interior, structural repairs including roof, siding, walls, doors and windows.			0		
322	Janitorial Supplies Supplies to maintain Community Center including, but not limited to, paper towels, toilet paper, light bulbs, garbage bags, floor wax, etc.		2,500	2,800 0	2,500	-10.7%
403	Small Equipment		0	0 0	0	0.0%
	Summary Salary and Benefits Operating Budget			0 20,289 31,190	21,120 30,400	4.1% -2.5%
	Total		-	51,479	51,520	0.1%

Town of Hudson Employee Wage & Benefit Detail Fiscal Year 2018 Budget Department 5125 Hudson Community Center

Employee	Employee	Annual	Flex	FICA/		Health	Dental	Life & Disability	Total	Total Wage
Name	Title	Wages	TIEX	Medicare	Pension	Insurance	Insurance	Insurance	Benefits	& Benefits
FULL TIME EMPLOYEES										
Madeiros, Wayne	Custodian	\$10,946	\$0	\$837	\$1,246	\$0	\$0	\$0	\$0	\$13,029
	Total Full Time # 101	\$10,946	\$0	\$837	\$1,246	\$0	\$0	\$0	\$0	\$13,029
					· <u> </u>					·
PART TIME EMPLO	YEES									
Bernard, Leo	Maintenance	\$7,516	\$0	\$575	\$0	\$0	\$0	\$0	\$0	\$8,091
	Total Part Time #102	\$7,516	\$0	\$575	\$0	\$0	\$0	\$0	\$0	\$8,091
										<u>_</u>
TOTAL 5125		\$18,462	\$0	\$1,412	\$1,246	\$0	\$0	\$0	\$0	\$21,120

Run: 10/14/16 12:01PM			Page: 17 kcarpentier				
		1 FY14 Actuals	Town of Hudson 2 FY15 Actuals	3 FY16 Actuals	4 FY17 Budget	5 FY18 Dept Head Budget	ReportBudgetMF
		As of June 2014			As of June 2016 As of June 2017		
5135 Senior Center Facility							
01-4194-5135-102-000	Senior Center Facility, Part-time Salarie	14,092.50	0.00	0.00	0.00	0.00	
01-4194-5135-108-000	Senior Center Facility, Payroll Taxes	1,078.21	0.00	0.00	0.00	0.00	
01-4194-5135-206-000	Senior Center Facility, Electricity	549.49	7,776.43	8,529.59	9,000.00	8,700.00	
01-4194-5135-207-000	Senior Center Facility, Water and Sewe	0.00	1,258.54	1,286.81	1,500.00	1,500.00	
01-4194-5135-210-000	Senior Center Facility, Natural Gas	61.77	518.37	465.57	2,000.00	1,900.00	
01-4194-5135-224-000	Senior Center Facility, Building Mtce	100.00	120.00	2,563.40	2,000.00	2,400.00	
01-4194-5135-322-000	Senior Center Facility, Janitorial Supplie	0.00	497.93	423.06	3,050.00	3,050.00	
01-4194-5135-403-000	Senior Center Facility, Small Equipmen	2,307.40	0.00	766.20	0.00	0.00	
Senior Center Facility Total		18,189.37	10,171.27	14,034.63	17,550.00	17,550.00	

Comdty	5135 Senior Center Facility	# of Units	Price p/Unit	Sub TTL	FY17	FY18	% Change
1XX	Salary and Benefits			0	0	0	0.0%
206	Electricity			8,700	9,000	8,700	-3.3%
207	Water and Sewer			1,500	1,500	1,500	0.0%
210	Natural Gas			1,900	2,000	1,900	-5.0%
224	Building Maintenance Fire alarm and extinguisher testing, HVAC filter change and inspection hardware, paint, tools, etc. Miscellaneous maintenance such as to heating and cooling equipment. Emergency Generator Testing.	n,		2,400	2,000	2,400	20.0%
322	Janitorial Supplies Supplies to include, but not limited to, paper towels, toilet paper, light bulbs, garbage bags, floor wax, etc.			3,050	3,050	3,050	0.0%
403	Small Equipment			0	0	0	0.0%
	Summary Salary and Benefits Operating Budget				0 17,550	0 17,550	0.0% 0.0%
	Total			-	17,550	17,550	0.0%

Run: 10/14/16 12:01PM		Page: 18 kcarpentier ReportBudgetMF				
	1 FY14 Actuals	2 FY15 Actuals	3 FY16 Actuals	4 FY17 Budget	5 FY18 Dept Head Budget	
	As of June 2014	As of June 2015	As of June 2016	As of June 2017		
5151 Town Poor						
01-4442-5151-258-000 Town Poor, Town Poor Services	84,982.48	81,734.32	61,319.48	100,900.00	90,000.00	
Town Poor Total	84,982.48	81,734.32	61,319.48	100,900.00	90,000.00	

Cmdty	5151 - Town Poor	Unit	Price p/Unit	Sub TTL	FY17	FY18	% Change
		Unit	Unit Price				
					0		
258	Town Poor				100,900	90,000	-10.8%
	Estimated cost to provide temporary assistance to qualifying Town residents.			90,000			
					0		
	Summary						
	Salary and Benefits				0	0	0.0%
	Operating Budget				100,900	90,000	-10.8%
					,	,	
	Total			-	100,900	90,000	-10.8%

Department 5120 - Town Hall Operations Fiscal Year 2018 Proposed Budget Request

This request is for the replacement of the rubber roof at the back of Town Hall. The roof frequently leaks during rain and snow events and has been repaired and patched numerous times. This roof is more than twenty years old and should be replaced to prevent damage to the interior of the building.

		Budget
Line Item	Description	Request

224 - Building Maintenance

Replace back rubber roof at Town Hall

\$30,000

Department 5125 - Community Center Fiscal Year 2018 Proposed Budget Request

This project list is presented as optional for the Board of Selectmen's consideration.

Line Item	Description	Budget Request
<u> 224 - Building Maintenance</u>	Replace existing Women's and Men's rooms at the Hudson Community Center	\$10,000
	Paint all exterior surfaces at the Hudson Community Center	\$9,000

Run: 10/14/16 12:01PM		FY18 Dept Head Budget Town of Hudson, NH					
		1 FY14 Actuals	2 FY15 Actuals	3 FY16 Actuals	4 FY17 Budget	5 FY18 Dept Head Budget	
		As of June 2014	As of June 2015	As of June 2016	As of June 2017		
5177 IT - Town Admin							
01-4130-5177-303-000	IT - Town Admin Other Office Supplies	656.09	679.62	774.66	700.00	700.00	
IT - Town Admin Total		656.09	679.62	774.66	700.00	700.00	

Comdty	5177 IT - Town Administration	# of Units	Price p/Unit	Sub TTL	FY17	FY18	% Change
303	Other Office Supplies printer Cartridges for Town Administration/BOS			700	700	700	0.0%
	Summary Operating Budget				700	700	0.0%
	Total			-	700	700	0.0%

Run: 10/14/16 12:01PM		Page: 20 kcarpentier ReportBudgetMF					
		1 FY14 Actuals	2 FY15 Actuals	3 FY16 Actuals	4 FY17 Budget	5 FY18 Dept Head Budget	
		As of June 2014	As of June 2015	As of June 2016	As of June 2017		
5200 Legal							
01-4153-5200-218-000	Legal, Fees	101,179.11	92,341.31	128,947.84	104,400.00	106,560.00	
01-4153-5200-249-000	Legal, Other Labor Issues	32,447.49	4,493.79	4,460.53	11,000.00	10,000.00	
01-4153-5200-251-000	Legal, Collective Bargaining	17,432.15	4,310.18	10,840.53	16,000.00	8,000.00	
01-4153-5200-252-000	Legal, Prof. Services	0.00	0.00	0.00	100.00	100.00	
01-4153-5200-278-000	Legal, Value Defense	25,128.60	27,028.00	18,511.50	25,000.00	30,000.00	
01-4191-5200-279-000	Legal. Sale of Town Prop Commission	0.00	13,263.25	0.00	0.00	0.00	
Legal Total		176,187.35	141,436.53	162,760.40	156,500.00	154,660.00	

Comdty	5200 - Legal	# of Units	Price p/Unit	Sub TTL	FY17	FY18	% Change
218	Legal Fees Fees paid to outside counsel. The Town's primary legal counsel is Tarbe and the lead attorney is David LeFevre. The firm charges \$145.00 per h billable in 1/10 hour increments. The current agreement with Tarbell & Brodich will expire at the end of June 2017. This budget assumes 60 hou of legal counsel per month. The rate has been adjusted by 2% (\$148/hr	our, Irs	1	106,560	104,400	106,560	2.1%
249	Other Labor Issues Representation of the Town for grievances and other labor issues.			10,000	11,000	10,000	100.0%
251	Collective Bargaining The Town will not be negotiating any labor contracts in FY 2018 unless the Police Employees contract and the Highway Union contract don't pass on the ballot in March 2017.			8,000	16,000	8,000	-50.0%
252	Other Professional Services Miscellaneous services such as Hillsborough County Sheriff, etc.			100	100	100	0.0%
278	Value Defense Costs to defend assessed values on utility properties.			30,000	25,000	30,000	0.0%
	Summary Salary and Benefits Operating Budget				0 156,500	0 154,660	0.0% -1.2%
	Total			-	156,500	154,660	-1.2%

Run: 10/14/16 12:01PM		FY1	8 Dept Hea Town of Huds	•			Page: 22 kcarpentier ReportBudgetMF
		1 FY14 Actuals	2 FY15 Actuals	3 FY16 Actuals	4 FY17 Budget	5 FY18 Dept Head Budget	
		As of June 2014	As of June 2015	As of June 2016	As of June 2017	Duugei	
310 Finance - Administrat	ion						
01-4150-5310-101-000	Fin-Adm, SalariesFT	84,212.98	89,071.40	92,613.64	89,332.00	91,123.00	
01-4150-5310-103-000	Fin-Adm, Temporary Help	0.00	0.00	0.00	3,240.00	4,200.00	
01-4150-5310-108-000	Fin-Adm, Taxes	5,860.21	6,448.97	6,676.47	7,082.00	7,292.00	
01-4150-5310-112-000	Fin-Adm, State Retirement	9,069.84	9,599.57	10,345.01	9,978.00	10,370.00	
01-4150-5310-122-000	Fin-Adm, Ins. Benefits	19,666.68	20,027.40	23,113.52	23,983.00	23,993.00	
01-4150-5310-208-000	Fin-Adm, Telephone	490.19	480.12	480.10	540.00	500.00	
01-4150-5310-214-000	Fin-Adm, Notices/News Ads	0.00	220.50	228.35	0.00	0.00	
01-4150-5310-217-000	Fin-Adm, Assoc Dues/Fees	250.00	75.00	25.00	350.00	25.00	
01-4150-5310-220-000	Fin-Adm, Service Recognition	0.00	0.00	149.90	0.00	0.00	
01-4150-5310-221-000	Fin-Adm, Equip Rental	4,214.42	4,413.23	3,835.70	4,080.00	4,524.00	
01-4150-5310-228-000	Fin-Adm, Audit	34,600.00	29,000.00	30,000.00	37,400.00	37,400.00	
01-4150-5310-230-000	Fin-Adm, Meals In Town	0.00	0.00	84.00	0.00	0.00	
01-4150-5310-233-000	Fin-Adm, Mileage Reim.	311.31	418.65	312.20	500.00	450.00	
01-4150-5310-235-000	Fin-Adm, Registration Fees	90.00	300.00	245.00	300.00	300.00	
01-4150-5310-237-000	Fin-Adm, Training	0.00	75.00	415.51	500.00	500.00	
01-4150-5310-238-000	Fin-Adm, Postage	0.46	0.00	0.00	30.00	0.00	
01-4150-5310-252-000	Fin-Adm, Prof.Services	3,680.50	1,683.00	2,081.67	0.00	0.00	
01-4150-5310-326-000	Fin-Acctg, Furniture	0.00	0.00	1,075.00	0.00	0.00	
01-4150-5310-380-000	Fin-Acctg, Building Fit-up	4,541.45	0.00	0.00	0.00	0.00	
Finance - Administration Te	otal	166,988.04	161,812.84	171,681.07	177,315.00	180,677.00	

Cmdty	5310 Finance Administration	Unit	Price/Unit	Sub TTL	FY17	FY18	% Change
1XX	Salaries and Benefits Salary and Benefits			136,978	133,615	136,978	2.5%
208	Telephone Tablet for Finance Director			500	540	500	100.0%
217	Assoc Dues and Fees Annual membership dues for the GFOA			25	350	25	-92.9%
221	Equipment Rental Annual lease cost for Town Hall copier			4,524	4,080	4,524	10.9%
228	Audit Annual Town Audit with Plodzik and Sanderson. The estimated cost is \$44,000 with \$4,400 being charged to Water Fund and \$2,200 being charged to Sewer Fund			37,400	37,400	37,400	0.0%
233	Mileage Reimbursement Mileage/tolls for Town business travel			450	500	450	-10.0%
235	Registration Fees			300	300	300	0.0%
237	Training Fees for conferences and workshops			500	500	500	0.0%
238	Postage mailings			0	30	0	-100.0%
	Summary Salary and Benefits Operating Budget Total			-	133,615 43,700 177,315	136,978 43,699 180,677	2.5% 0.0% 1.9%

Town of Hudson Employee Wage & Benefit Detail Fiscal Year 2018 Budget Department 5310 Finance Administration

Employee Name	Employee Title	Annual Wages	Flex	FICA/ Medicare	Pension	Health Insurance	Dental Insurance	Life & Disability Insurance	Total Benefits	Total Wage & Benefits
FULL TIME EMPLOY	YEES									
Carpentier, Kathryn	Finance Director	\$91,123	\$0	\$6,971	\$10,370	\$21,357	\$1,876	\$760	\$23,993	\$132,456
	Total Full Time # 101	\$91,123	<u>\$0</u>	\$6,971	\$10,370	\$21,357	\$1,876	\$760	\$23,993	\$132,456
TEMPORARY PART	TIME									
Intern	20 hours x 12 weeks x \$17.50/hour	\$4,200	\$0	\$321	\$0	\$0	\$0	\$0	\$0	\$4,521
	Total Temporary # 103	\$4,200	\$0	\$321	\$0	\$0	\$0	\$0	\$0	\$4,521
TOTAL 5310		\$95,323	\$0	\$7,292	\$10,370	\$21,357	\$1,876	\$760	\$23,993	\$136,978

Run: 10/14/16 12:01PM		FY1	8 Dept Hea Town of Huds	0			Page: 23 kcarpentier ReportBudgetMF
		1 FY14 Actuals	2 FY15 Actuals	3 FY16 Actuals	4 FY17 Budget	5 FY18 Dept Head Budget	
		As of June 2014	As of June 2015	As of June 2016	As of June 2017		
5320 Finance - Accounting							
01-4150-5320-101-000	Fin-Acctg, Salaries FT	145,167.62	154,376.14	160,713.96	155,842.00	168,538.00	
01-4150-5320-103-000	Fin-Acctg, Salaries Temp	0.00	0.00	0.00	1,844.00	2,800.00	
01-4150-5320-105-000	Fin-Acctg, Salaries OT	1,387.51	2,000.58	1,081.79	0.00	0.00	
01-4150-5320-108-000	Fin-Acctg, Fica	13,378.29	13,295.43	12,914.67	13,171.00	14,035.00	
01-4150-5320-112-000	Fin-Acctg, State Retirement	16,300.94	16,564.02	17,913.35	17,408.00	19,180.00	
01-4150-5320-121-000	Fin-Acctg, Flex Cash Benefits	26,293.04	21,652.60	13,539.56	14,482.00	12,132.00	
01-4150-5320-122-000	Fin-Acctg, Ins. Benefits	16,990.68	18,207.17	28,639.34	41,067.00	33,156.00	
01-4150-5320-217-000	Fin-Acctg, Assoc Dues, Fees	0.00	0.00	50.00	0.00	50.00	
01-4150-5320-231-000	Fin-Acctg, Meals - Out of Town	0.00	12.00	0.00	0.00	0.00	
01-4150-5320-233-000	Fin-Acctg, Mileage Reim.	340.36	427.48	253.63	500.00	450.00	
01-4150-5320-237-000	Fin-Acctg, Training	353.00	3,022.33	49.00	600.00	1,000.00	
01-4150-5320-238-000	Fin-Acctg, Postage	3,753.12	2,981.13	2,663.24	4,000.00	3,600.00	
01-4150-5320-252-000	Fin/Acctg,Other Prof Services	0.00	3,199.61	1,105.00	0.00	0.00	
01-4150-5320-301-000	Fin-Acctg, Paper	1,543.54	2,127.40	1,818.11	1,800.00	1,800.00	
01-4150-5320-303-000	Fin-Acctg, Office Supplies	3,367.09	3,622.70	2,769.11	3,800.00	3,800.00	
Finance - Accounting Total		228,875.19	241,488.59	243,510.76	254,514.00	260,541.00	

Cmdty	5320 Finance Accounting	Unit	Price/Unit	Sub TTL	FY17	FY18	% Change
1XX	Salaries and Benefits Town Accountant, Sr. Acctg Clerk, Human Servs. Specialist, Vacation Coverage			249,841	243,813	249,841	2.5%
217	Association Dues and Fees Mileage/tolls for Town business travel			50	0	50	100.0%
233	Mileage Reimbursement Mileage/tolls for Town business travel			450	500	450	-10.0%
237	Training Fees for conferences and workshops			1,000	600	1,000	66.7%
238	Postage Mailing A/P checks (120/wk @ \$.49) and other Finance mailings			3,600	4,000	3,600	-10.0%
301	Paper Town Hall copier paper			1,800	1,800	1,800	0.0%
303	Office Supplies			3,800	3,800	3,800	0.0%
	Summary Salary and Benefits Operating Budget Total				243,813 10,700 254,513	249,841 10,700 260,541	2.5% 0.0% 2.4%

Town of Hudson Employee Wage & Benefit Detail Fiscal Year 2018 Budget Department 5320 Finance Accounting

Employee Name	Employee Title	Annual Wages	Flex	FICA/ Medicare	Pension	Health Insurance	Dental Insurance	Life & Disability Insurance	Total Benefits	Total Wage & Benefits
FULL TIME EMPLOY	TEES									
Hebert, Cheryl Labrie, Lisa Wilson, Kathleen	Senior Accounting Clerk Town Accountant Human Services Specialist	\$41,736 \$77,070 \$49,733	\$0 \$2,054 \$10,078	\$3,193 \$6,053 \$4,575	\$4,750 \$8,771 \$5,660	\$15,820 \$13,122 \$0	\$1,031 \$533 \$1,031	\$418 \$682 \$518	\$17,269 \$14,338 \$1,550	\$66,947 \$108,285 \$71,595
	Total Full Time # 101	\$168,538	\$12,132	\$13,821	\$19,180	\$28,942	\$2,596	\$1,618	\$33,156	\$246,827
TEMPORARY EMPLO	DYEES									
Vacation Coverage	Vacation Coverage	\$2,800	\$0	\$214	\$0	\$0	\$0	\$0	\$0	\$3,014
	Total Temporary #103	\$2,800	<u>\$0</u>	\$214	<u>\$0</u>	<u>\$0</u>	<u>\$0</u>	<u>\$0</u>	<u>\$0</u>	\$3,014
TOTAL 5320		\$171,338	\$12,132	\$14,035	\$19,180	\$28,942	\$2,596	\$1,618	\$33,156	\$249,841

Run: 10/14/16 12:01PM		FY18 Dept Head Budget Town of Hudson, NH								
		1 FY14 Actuals	2 FY15 Actuals	3 FY16 Actuals	4 FY17 Budget	5 FY18 Dept Head Budget				
		As of June 2014	As of June 2015	As of June 2016	As of June 2017	Duugot				
5377 IT - Finance										
01-4150-5377-215-000	IT - Finance & IT, Subscriptions	0.00	0.00	0.00	400.00	300.00				
01-4150-5377-303-000	IT - Finance & IT Other Office Supplies	0.00	1,005.64	1,800.97	1,400.00	1,500.00				
01-4150-5377-411-000	IT - Finance, Computer Equipment	2,339.74	355.67	0.00	0.00	0.00				
IT - Finance Total		2,339.74	1,361.31	1,800.97	1,800.00	1,800.00				

Comdty	5377 IT - Finance	# of Units Price p/U	nit Sub TTL	FY17	FY18	% Change
1XX	Salary and Benefits		0	0	0	0.0%
215	Publications and Subscriptions Anti-Virus subscriptions		300	400	300	100.0%
303	Other Office Supplies printer Cartridges for Finance and IT		1,500	1,400	1,500	7.1%
411	Computer Equipment		0	0	0	100.0%
	Summary Salary and Benefits Operating Budget			0 1,800	0 1,800	<mark>0.0%</mark> 0.0%
	Total		-	1,800	1,800	0.0%



Date: September 8, 2016

To: Steve Malizia, Town Administrator

From: Lisa Nute, IT Director

Re: FY18 Proposed Budget

Attached is my proposed budget for the 5330 cost center for fiscal year 2018.

This budget is level funded at the request of the Board of Selectmen. Cost centers have been adjusted to reflect the increase in software maintenance and other contractual obligations. New purchases proposed are based on previous discussions with the Board in September 6 and September 27, 2016 workshops and the Information Technology Strategic Plan.

Run: 10/14/16 12:01PM				Page: 24 kcarpentier			
		1 FY14 Actuals	2 FY15 Actuals	3 FY16 Actuals	4 FY17 Budget	5 FY18 Dept Head	
		As of June 2014	As of June 2015	As of June 2016	As of June 2017	Budget	
5330 Information Technolo	qv						
01-4150-5330-101-000	IT, Salaries FT	261,313.05	262,995.83	266,766.42	259,694.00	268,368.00	
01-4150-5330-102-000	IT, Salaries PT	0.00	0.00	0.00	0.00	26,600.00	
01-4150-5330-103-000	IT, Salaries Temporary	2,440.00	1,664.44	3,006.00	2,883.00	3,120.00	
01-4150-5330-105-000	IT, Salaries OT	1,111.69	1,567.91	3,731.78	1,536.00	1,536.00	
01-4150-5330-108-000	IT, Fica	20,954.79	21,146.16	21,880.91	21,227.00	23,944.00	
01-4150-5330-112-000	IT, State Retirement	26,439.01	26,806.83	29,779.99	29,179.00	30,715.00	
01-4150-5330-121-000	IT, Flex Cash Benefits	13,081.87	13,367.12	13,624.18	13,367.00	13,367.00	
01-4150-5330-122-000	IT, Ins. Benefits	30,663.36	27,717.88	28,360.28	29,499.00	29,523.00	
01-4150-5330-202-000	IT, Small Equip Maint	0.00	453.68	812.00	0.00	0.00	
01-4150-5330-203-000	IT, Small Equip Repairs	336.91	532.44	4,454.12	1,800.00	2,500.00	
01-4150-5330-204-000	IT, Lg Equip Maint	5,540.35	7,149.52	4,195.71	8,200.00	8,200.00	
01-4150-5330-205-000	IT, Lg Equip Repairs	0.00	555.01	0.00	0.00	0.00	
01-4150-5330-208-000	IT, Telephone	2,854.93	9,195.46	74,248.69	74,360.00	4,900.00	
01-4150-5330-215-000	IT, Publications and Subsriptions	8,663.72	12,787.64	8,738.83	8,272.00	10,508.00	
01-4150-5330-219-000	IT, Damange Settlements	0.00	0.00	0.00	1,000.00	1,000.00	
01-4150-5330-233-000	IT, Mileage Reim.	102.58	53.54	107.26	250.00	250.00	
01-4150-5330-237-000	IT, Training	640.75	195.00	1,451.45	3,500.00	3,300.00	
01-4150-5330-252-000	IT, Outside Service	0.00	5,807.74	9,871.50	2,000.00	3,000.00	
01-4150-5330-269-000	IT, Software Mtce	34,976.76	45,386.09	38,188.65	40,700.00	43,703.00	
01-4150-5330-301-000	IT, Paper	0.00	0.00	0.00	80.00	50.00	
01-4150-5330-303-000	IT, Office Supplies	7,559.62	5,292.76	6,314.26	5,500.00	5,500.00	
01-4150-5330-380-000	IT, Building Fit-up	5,136.79	0.00	0.00	0.00	0.00	
01-4150-5330-403-000	IT, Small Equip	5,322.75	20,724.92	2,663.38	2,800.00	3,600.00	
01-4150-5330-411-000	IT, Computer Equipment	7,576.33	8,944.36	14,085.06	14,900.00	75,600.00	

Run: 10/14/16 12:01PM	FY1	8 Dept Hea Town of Huds	0			Page: 25 kcarpentier ReportBudgetMF
	1 FY14 Actuals	2 FY15 Actuals	3 FY16 Actuals	4 FY17 Budget	5 FY18 Dept Head Budget	
	As of June 2014	As of June 2015	As of June 2016	As of June 2017	_	
01-4150-5330-412-000 IT, Software	-780.02	0.00	39,229.02	0.00	0.00	
01-4150-5330-450-000 IT, Capital Reserve Fund	16,000.00	16,000.00	16,000.00	76,000.00	76,000.00	
Information Technology Total	449,935.24	488,344.33	587,509.49	596,747.00	635,284.00	

Cmdty	5330 Information Technology Department	Unit	Price p/Unit	Sub TTL	FY17	FY18	% Change
		Unit	Unit Price				
1XX	Salary and Benefits				357,385	397,172	11.1%
	IT Director, 2 IT Specialists, and 1 part-time Intern			397,172			
203	Small Equipment Repairs				1,800	2,500	38.9%
	for printers, PCs and equipment not covered by maintenance agreements			2,500			
204	Large Equipment/Hardware Maintenance				8,200	8,200	0.0%
	for SMS maintenance on crucial Windows servers			4,700	,	ŕ	
	Support on EqualLogic Storage Device			3,500			
208	Telephone/Telecommunications				74,360	4,900	-93.4%
	Cell phone usage for staff of 3data communication for 24/7 response.			2,300	,	,	
	Phone related service not covered under warranty			2,600			
215	Software Subscriptions				8,272	10,508	27.0%
	Fairpoint FAST Internet and IPs	12	309	3,708	,	,	
	Easy DNS, SSL Cert, serescnet and hudsonnh.gov domain renewal			1,400			
	Software subscriptions including Anti-virus & server backups			3,600			
	Expand Bandwidth with Comcast Business	12	150	1,800			
219	Damage Settlements			1,000	1,000	1,000	0.0%
	Deductible for equipment loss that qualifies for insurance coverage						
233	Mileage Reimbursement				250	250	0.0%
	for employees using own vehicles for in-service training & on-site support between facilities			250			
237	Training				3,500	3,300	-5.7%
	Security Trng; Technical training			3,300	,	,	
252	Other Professional/Outside Services				2,000	3,000	50.0%
	Consultants when needed for work outside our expertise	20	150	3,000	,	<i>,</i>	
269	Software Maintenance				41,700	43,703	4.8%

Cmdty		5330 Information Technology Department	Unit	Price p/Unit	Sub TTL	FY17	FY18	% Change
	С	For maintenance on all modules in Munismart software including Property Tax, PO,						
		Financials, Budget, Welfare, BldgPermits, Utility Billing, CodeEnf, Dog Lic, MotorVeh.			35,303			
	С	Off site backup			1,200			
	С	for Town ESRI maint;			2,000			
	С	for Adamero Content Central (Doc Imaging) Maint;			1,900			
	С	VMWare for Town Hall virtulized servers			3,300			
301		Paper				80	50	-37.5%
		For letterhead, business cards and envelopes			50			
303		Other Office Supplies				5,500	5,500	0.0%
		for computer & office supplies, including cartridges, DVD's, cables, fiber connectors			5,500			
403		Small Equipment				2,800	3,600	28.6%
		Hardware parts when PC's not covered under maintenance fail			2,000			
	R	Replacement printer (2 in cycle)	2	800	1,600			
411	R	Computer Equipment				14,900	75,600	407.4%
		to replace oldest PC's on a 5-yr rotation schedule (54 sys using avg cost).						
		Includes 3 yr warranty (For Police, Hwy, Fire inventory-see 5677, 5577, 5777)	10	990	9,900			
		to replace Core SAN Equipment, PD & Town Hall	1	60,700	60,700			
		Replace oldest server in 5 yr cycle	1	5,000	5,000			
412		Computer Software				0	0	0.0%
450		Capital Reserve Fund				76,000	76,000	0.0%
		For designated projects based on FY Timeline in Director's IT Strategic Plan			76,000			
		Summary						
		Salary and Benefits				357,385	397,172	11.1%
		Operating Budget				239,362	238,111	-0.5%
		Total			-	596,746	635,283	6.5%

C Contractual

R Replacement

Town of Hudson Employee Wage & Benefit Detail Fiscal Year 2018 Budget Department 5330 Information Technology

Employee Name	Employee Title	Annual Wages	Flex	FICA/ Medicare	Pension	Health Insurance	Dental Insurance	Life & Disability Insurance	Total Benefits	Total Wage & Benefits
FULL TIME EMPLOY	YEES									
Beike, John Guarino, Vincent Nute, Lisa	IT Specialist IT Specialist Director of IT	\$88,623 \$88,623 \$91,123	\$0 \$0 \$13,367	\$6,780 \$6,780 \$7,993	\$10,085 \$10,085 \$10,370	\$15,820 \$9,887 \$0	\$1,031 \$533 \$0	\$746 \$746 \$760	\$17,597 \$11,166 \$760	\$123,085 \$116,654 \$123,613
	Total Full Time # 101	\$268,368	\$13,367	\$21,553	\$30,540	\$25,707	\$1,564	\$2,251	\$29,523	\$363,351
PART TIME										
Open Position	1,534 hours	\$26,600	\$0	\$2,035	\$0	\$0	\$0	\$0	\$0	\$28,634
	Total Part-time #102	\$26,600	<u>\$0</u>	\$2,035	\$0	<u>\$0</u>	<u>\$0</u>	<u>\$0</u>	\$0	\$28,634
TEMPORARY PART		¢2,120	\$ 0	\$220	\$ 0	\$ 0	\$ 0	\$ 0	\$ 0	\$2.25 0
Intern	260 hours	\$3,120	\$0	\$239	\$0	\$0	\$0	\$0	\$0	\$3,359
	Total Temporary #103	\$3,120	\$0	\$239	\$0	\$0	\$0	\$0	\$0	\$3,359
Overtime - Call Back IT	Overtime - Call Back	\$1,536	\$0	\$117	\$175	\$0	\$0	\$0	\$0	\$1,828
	Total Overtime #105	\$1,536	\$0	\$117	\$175	\$0	\$0	\$0	\$0	\$1,828
TOTAL 5330		\$299,623	\$13,367	\$23,944	\$30,715	\$25,707	\$1,564	\$2,251	\$29,523	\$397,172

Fiscal Year 2018 Budget

12:01PM		FY1	8 Dept Hea Town of Huds	•			Page: 2 kcarpentier
		1 FY14 Actuals	2 FY15 Actuals	3 FY16 Actuals	4 FY17 Budget	5 FY18 Dept Head Budget	
		As of June 2014	As of June 2015	As of June 2016	As of June 2017	5	
0 Assessing Departmer	nt						
01-4152-5410-101-000	Assess, Salaries FT	131,719.07	142,387.34	148,513.47	145,932.00	200,152.00	
01-4152-5410-102-000	Assess, Salaries PT	58,658.70	60,554.84	58,584.87	62,127.00	2.00	
01-4152-5410-108-000	Assess, Fica	15,595.72	16,481.16	16,820.14	16,939.00	16,848.00	
01-4152-5410-112-000	Assess, State Retirement	14,330.77	15,345.81	16,570.60	16,301.00	22,777.00	
01-4152-5410-121-000	Assess, Flex Cash Benefits	13,081.87	13,367.12	13,624.18	13,367.00	20,085.00	
01-4152-5410-122-000	Assess, Ins. Benefits	14,922.24	14,793.80	15,703.92	16,204.00	17,250.00	
01-4152-5410-214-000	Assess, Notices/Newspaper Ads	239.72	0.00	239.72	250.00	250.00	
Narrative for Column # 3 Veterans/Elderly/Bl General Assessme	ind/Disabled/Current Use/Low-To-Mode	rate Income Property 1	Fax Relief Deadline I	Notices			
01-4152-5410-215-000	Assess, Publications	1,180.14	1,449.03	2,179.71	1,679.78	1,700.00	
	r						
Narrative for Column #	。 Law Publishing Revised Statutes-NH/N	ew England Real Esta	te Journal/Marshall	& Swift Resd. & Corr	nm./Ind. Cost Manual	S	
		ew England Real Esta 86.39	te Journal/Marshall 6	& Swift Resd. & Con 35.98	nm./Ind. Cost Manual 150.00	s 150.00	
Union Leader/Lexis 01-4152-5410-216-000 Narrative for Column#	Law Publishing Revised Statutes-NH/N Assess, Deeds/Other Legal Docu. 5	86.39					
Union Leader/Lexis 01-4152-5410-216-000 Narrative for Column # Hillsborough Count Superior Court/Sup	Law Publishing Revised Statutes-NH/N Assess, Deeds/Other Legal Docu. 5 y - Deeds/Plans	86.39					
Union Leader/Lexis 01-4152-5410-216-000 Narrative for Column # Hillsborough Count Superior Court/Sup 01-4152-5410-217-000 Narrative for Column #	Law Publishing Revised Statutes-NH/N Assess, Deeds/Other Legal Docu. 5 y - Deeds/Plans reme Court/Administrative Rules/et al de Assess, Assoc. Dues, Fees 5	86.39 ecisons, copies, etc 1,250.00	67.96 1,355.00	35.98 2,338.00	150.00	150.00	
Union Leader/Lexis 01-4152-5410-216-000 Narrative for Column # Hillsborough Count Superior Court/Sup 01-4152-5410-217-000 Narrative for Column #	Law Publishing Revised Statutes-NH/N Assess, Deeds/Other Legal Docu. y - Deeds/Plans reme Court/Administrative Rules/et al de Assess, Assoc. Dues, Fees 5 operty Exchange Dues/NH Comm/Ind B	86.39 ecisons, copies, etc 1,250.00	67.96 1,355.00	35.98 2,338.00	150.00	150.00	icials Dues/Inter. Assoc. of
Union Leader/Lexis 01-4152-5410-216-000 Narrative for Column # Hillsborough Count Superior Court/Sup 01-4152-5410-217-000 Narrative for Column # NH Commercial Pro	Law Publishing Revised Statutes-NH/N Assess, Deeds/Other Legal Docu. y - Deeds/Plans reme Court/Administrative Rules/et al de Assess, Assoc. Dues, Fees 5 operty Exchange Dues/NH Comm/Ind B	86.39 ecisons, copies, etc 1,250.00	67.96 1,355.00	35.98 2,338.00	150.00	150.00	icials Dues/Inter. Assoc. of
Union Leader/Lexis 01-4152-5410-216-000 Narrative for Column # 4 Hillsborough Count Superior Court/Sup 01-4152-5410-217-000 Narrative for Column # 4 Assessing Officers 01-4152-5410-232-000 Narrative for Column # 4	Law Publishing Revised Statutes-NH/N Assess, Deeds/Other Legal Docu. 5 y - Deeds/Plans reme Court/Administrative Rules/et al de Assess, Assoc. Dues, Fees 5 operty Exchange Dues/NH Comm/Ind B Dues, et al Assess, Transportation	86.39 ecisons, copies, etc 1,250.00 oard of Realtors Affilia	67.96 1,355.00 te Dues/Apprasial In	35.98 2,338.00 stitute Affiliate Meml	150.00 1,733.00 bership Dues/NH Ass	150.00 1,733.00 soc. of Asssessing Off	icials Dues/Inter. Assoc. of

Reimbursement for mileage when out-of-town in court, legisllative and admin. rules hearings attendance and meetings, sales and rental comparables research, education classess, DRA, BTLA

n: 10/14/16 12:01PM		FY1	8 Dept Hea Town of Huds	•			Page: 26 kcarpentier
		1 FY14 Actuals	2 FY15 Actuals	3 FY16 Actuals	4 FY17 Budget	5 FY18 Dept Head Budget	
		As of June 2014	As of June 2015	As of June 2016	As of June 2017	Budget	
01-4152-5410-234-000	Assess, Lodging	104.40	0.00	0.00	600.00	800.00	
Narrative for Column # 5	5						
Lodging - Seminars	/Education/Town Business when awa	ay from local region					
01-4152-5410-235-000	Assess, Registration Fees	3,011.72	895.00	655.00	895.00	895.00	
Narrative for Column # 5	5						
NH Assoc of Asses	sing Officals (NHAAO)/ Noreast. Reg	gion Assoc. of Assessing	Officials (NRAAO)/ I	nt. Assoc. of Assess	sing Officials (IAAO)		
01-4152-5410-236-000	Assess, Education Reim.	0.00	175.00	0.00	500.00	500.00	
Narrative for Column # 5	5						
NH Dept. of Revenu	ue (DRA) courses/IAAO and related a	assoc. courses/Related co	ollege courses/Comp	outer-GIS software tr	aining coursework		
01-4152-5410-237-000	Assess, Training	1,534.90	1,595.00	1,325.00	500.00	500.00	
01-4152-5410-238-000	Assess, Postage	444.26	339.33	955.03	700.00	700.00	
Narrative for Column # 5	5						
Mailings to - Curren Exemption/Tax Defe applications forms e	t Use Property Owners, Certified Ma erral/TAx Abatement/Intent To Cut/In etc	ilings as applicable/Elderl tent To Excavate/Timber	y/Disabled/Blind/Vet Tax/Excavation Tax	erans Tax Credit/Dis - as applicable notic	sabled Veterans TAx (es on approvals/disa	Credit/Surviving Spouse V oprovals, additional inform	/etearns TAx Credit/Solar nation required, mailing of
01-4152-5410-241-000	Assess, Printing	448.00	378.00	1,121.00	500.00	500.00	
Narrative for Column # 5	5						
Assessing letterhea	d, envelopes, business cards, data o	collector callback cards, ta	ax bill form pre-printi	ng, etc			
01-4152-5410-252-000	Assess, Prof. Services	37,028.64	53,744.90	111,568.75	45,648.22	50,000.00	
Narrative for Column # 5	5						
	y public utility value maintenance/Ml ecified Property TAx Appeal and Adı						
01-4152-5410-301-000	Assess, Paper	194.88	0.00	0.00	200.00	200.00	
Narrative for Column # 5	5						
Depar costo allocati	on estimate						
Paper costs allocati							
	Assess, Office Supplies	232.47	908.27	745.78	800.00	800.00	
	Assess, Office Supplies	232.47	908.27	745.78	800.00	800.00	
01-4152-5410-303-000 Narrative for Column # 5	Assess, Office Supplies	232.47	908.27	745.78	800.00	800.00	
01-4152-5410-303-000 Narrative for Column # 5 Misc. general office	Assess, Office Supplies	232.47 1,591.46	908.27 1,201.59	745.78 795.04	800.00	800.00	
01-4152-5410-303-000 Narrative for Column # 5	Assess, Office Supplies and field support supplies Assess, Gasoline						

Run: 10/14/16 12:01PM	FY1	8 Dept Hea Town of Huds	•			Page: 29 kcarpentier
	1 FY14 Actuals	2 FY15 Actuals	3 FY16 Actuals	4 FY17 Budget	5 FY18 Dept Head Budget	
	As of June 2014	As of June 2015	As of June 2016	As of June 2017		
01-4152-5410-319-000 Assess, Uniform/Boot Allowance Narrative for Column # 5 Boot allowance per HPFTSA contract	0.00	125.00	121.90	125.00	125.00	
01-4152-5410-326-000 Assess, Furniture	1,490.00	350.30	0.00	0.00	0.00	
01-4152-5410-402-000 Assess, Automobiles	4,048.65	56.98	244.61	5,000.00	0.00	
01-4152-5410-450-000 Assess, CRF Revaluation Narrative for Column # 5 Funding for Capital Reserve account for all, continuous, prop.	15,000.00 perty reassessment ad	0.00 ctivities	15,000.00	15,000.00	15,000.00	
Assessing Department Total	316,637.74	326,421.83	407,266.27	347,521.00	353,167.00	

Town of Hudson Employee Wage & Benefit Detail Fiscal Year 2018 Budget Department 5410 Assessing

Employee Name	Employee Title	Annual Wages	Flex	FICA/ Medicare	Pension	Health Insurance	Dental Insurance	Life & Disability Insurance	Total Benefits	Total Wage & Benefits
FULL TIME EMPLOY	YEES									
McMullen, Amy Michaud, James Pietraskiewicz, Mike	Administrative Aide II Assistant Assessor Assessment Technician Total Full Time # 101	\$45,572 \$92,534 \$62,046 \$200,152	\$6,718 \$13,367 <u>\$0</u> \$20,085	\$4,000 \$8,101 \$4,747 \$16,848	\$5,186 \$10,530 \$7,061 \$22,777	\$0 \$0 \$14,329 \$14,329	\$533 \$0 \$533 \$1,066	\$489 \$766 \$601 \$1,855	\$1,022 \$766 \$15,462 \$17,250	\$62,498 \$125,298 \$89,316 \$277,112
PART TIME EMPLOY	YEES									
Vacant-Currently	Appraisal Technician	\$2	\$0	\$0	\$0	\$0	\$0	\$0	\$0	\$2
	Total Part Time # 102	\$2	\$0	\$0	\$0	\$0	\$0	\$0	\$0	\$2
TOTAL 5410		\$200,154	\$20,085	\$16,848	\$22,777	\$14,329	\$1,066	\$1,855	\$17,250	\$277,114

Run: 10/14/16 12:01PM	FY1	8 Dept Hea Town of Huds	•			Page: 30 kcarpentier ReportBudgetMF
	1 FY14 Actuals	2 FY15 Actuals	3 FY16 Actuals	4 FY17 Budget	5 FY18 Dept Head Budget	
	As of June 2014	As of June 2015	As of June 2016	As of June 2017		
5477 IT - Assessing						
01-4152-5477-269-000 IT - Assessing Software Mtce	11,150.00	10,664.00	10,650.00	11,000.00	11,000.00	
Narrative for Column # 5						
Patriot Properties mass appraisal software/consultant main WebPro-external hosting of assessing database for the put		support agreement,	includes software su	pport for AssessPro,	CounterPro and Field	Tech software,
01-4152-5477-303-000 IT - Assessing Other Office Supplies	1,448.14	619.32	1,812.32	1,400.00	1,400.00	
Narrative for Column # 5 Printer cartridges						
01-4152-5477-412-000 IT - Assessing Computer Software Mt	Cf 0.00	20,293.24	0.00	0.00	0.00	
IT - Assessing Total	12,598.14	31,576.56	12,462.32	12,400.00	12,400.00	

Comdty	5477 IT - Assessing	# of Units	Price p/Unit	Sub TTL	FY17	FY18	% Change
269	C Software Maintenance				11,000	11,000	0.0%
	For maintenance on Patriot Properties applications AssessPro Software contract			11,000			
	WebPro - assessing data hosting contract			,			
	Mobile Laptop contract						
303	Other Office Supplies				1,400	1,400	0.0%
	Cartridges for Assessing printers			1,400			
411	New Computers				0	0	
	(Budgeted in 5330)			0			
412	Computer Software						
				0	0	0	100.0%
	Summary						
	Operating Budget				12,400	12,400	0.0%
	Total			-	12,400	12,400	0.0%

Run: 10/14/16 12:01PM		FY1	8 Dept Hea Town of Huds	0			Page: 3' kcarpentier ReportBudgetMF
		1 FY14 Actuals	2 FY15 Actuals	3 FY16 Actuals	4 FY17 Budget	5 FY18 Dept Head Budget	
		As of June 2014	As of June 2015	As of June 2016	As of June 2017		
5515 PW/Highway - Facility	,						
01-4312-5515-102-000	PW- Facility, Salaries, Part-time	0.00	0.00	13,136.50	13,790.00	10,542.00	
01-4312-5515-108-000	PW-Facility, Payroll Taxes	0.00	0.00	0.00	1,055.00	806.00	
01-4312-5515-206-000	PW- Facility, Electricity	12,348.73	9,526.00	9,211.19	10,500.00	10,500.00	
01-4312-5515-207-000	PW - Facility, Water and Sewer	3,430.56	3,715.67	3,737.73	4,000.00	4,000.00	
01-4312-5515-208-000	PW- Facility, Telephone	3,746.36	4,141.41	4,136.58	4,200.00	4,200.00	
01-4312-5515-210-000	PW - Facility, Natural Gas	8,107.59	13,678.02	6,146.93	11,000.00	11,000.00	
01-4312-5515-212-000	PW - Facility, Radio Repairs	1,358.80	642.68	6,284.23	3,300.00	3,300.00	
01-4312-5515-224-000	PW- Facility, Building Maint	10,366.65	19,096.03	7,989.04	7,000.00	7,000.00	
01-4312-5515-322-000	PW- Facility, Janitorial Supplies	2,299.20	2,828.47	4,585.04	4,300.00	4,300.00	
PW/Highway - Facility Tota	I	41,657.89	53,628.28	55,227.24	59,145.00	55,648.00	

Cmdty	5515 Highway Facility	Unit	Price p/Unit	Sub TTL	FY17	FY18	% Change
		Unit	Unit Price				
1XX	Salary and Benefits			11,348	14,845	11,348	-23.6%
206	Electricity				10,500	10,500	0.0%
	Cost for the Highway Dept. facility			10,500	ŕ	ŕ	
207	Water & Sewer				4,000	4,000	0.0%
	Cost of water & sewer for Highway Facility			4,000		,	
208	Telephones				4,200	4,200	0.0%
	Telephone & fax line service for Highway Dept.			4,200			
210	Natural Gas				11,000	11,000	0.0%
	Heat & hot water Highway Dept.			11,000			
212	Radio Repair				3,300	3,300	0.0%
	Radio repair of mobile units, portable units, desk consoles, and base station.			3,300			
224	Building Maintenance				7,000	7,000	0.0%
	General maintenance (plumbing, heating, electrical) of garage, the metal building at landfill.			7,000			
	Also includes maintenance and service to Fire Alarm System, Sprinkler and oil separator system.						
322	Janitorial Supplies				4,300	4,300	0.0%
	Brooms, mops, shovels, light bulbs, window cleaner, degreaser, hand soap,			4,300	.,	.,	0.070
	toilet tissues, cleaning materials, paper towels, rags, trash bags, floor cleaners etc.						
	Summary						
	Salary and Benefits				14,845	11,348	-23.6%
	Operating Budget				44,300	44,300	0.0%
	Total			-	59,145	55,648	-5.9%

Town of Hudson Employee Wage & Benefit Detail Fiscal Year 2018 Budget Department 5515 Highway Facilities

Employee Name	Employee Title	Annual Wages	Flex	FICA/ Medicare	Pension	Health Insurance	Dental Insurance	Life & Disability Insurance	Total Benefits	Total Wage & Benefits
PART TIME EMPLO	YEES									
Steven Pinard (15 hours per week @ \$	Part-time Maintenance 13.25/hr)	\$10,542	\$0	\$806	\$0	\$0	\$0	\$0	\$0	\$11,348
	Total Part Time #102	\$10,542	<u>\$0</u>	\$806	<u>\$0</u>	<u>\$0</u>	<u>\$0</u>	<u>\$0</u>	<u>\$0</u>	\$11,348
TOTAL 5515		\$10,542	<u>\$0</u>	\$806	<u>\$0</u>	<u>\$0</u>	<u>\$0</u>	<u>\$0</u>	<u>\$0</u>	\$11,348

Run: 10/14/16 12:01PM		FY1	8 Dept Hea Town of Huds	•			Page: 32 kcarpentier ReportBudgetMF
		1 FY14 Actuals	2 FY15 Actuals	3 FY16 Actuals	4 FY17 Budget	5 FY18 Dept Head Budget	
		As of June 2014	As of June 2015	As of June 2016	As of June 2017	Dudgot	
5551 PW/Highway - Admin							
01-4312-5551-101-000	PW - Admin, Salaries Full Time	142,025.76	135,689.52	153,246.30	146,899.00	149,717.00	
01-4312-5551-102-000	PW - Admin, Salaries Part Time	27,413.41	14,628.75	16,990.52	16,389.00	16,718.00	
01-4312-5551-105-000	PW - Admin, Salaries Overtime	0.00	471.45	1,808.80	2,000.00	2,490.00	
01-4312-5551-108-000	PuW - Admin, Fica	13,715.81	13,089.65	14,817.72	14,026.00	14,304.00	
01-4312-5551-112-000	PW - Admin, State Retirement	15,137.72	14,721.17	17,653.31	16,632.00	17,321.00	
01-4312-5551-121-000	PW - Admin, Flex Cash Benefits	12,568.93	18,056.48	18,403.72	18,056.00	18,057.00	
01-4312-5551-122-000	PW - Admin, Insurance Benefits	25,046.83	9,192.02	9,415.90	11,729.00	9,778.00	
01-4312-5551-208-000	PW- Admin, Telephone	0.00	360.15	481.34	0.00	0.00	
01-4312-5551-214-000	PW - Admin, Notices/Newspaper Ads	202.76	543.40	2,651.88	700.00	700.00	
01-4312-5551-217-000	PW- Admin, Association Dues, Fees	25.00	0.00	0.00	0.00	0.00	
01-4312-5551-221-000	PW - Admin, Equip Rental	1,449.96	1,462.04	1,449.96	1,600.00	1,600.00	
01-4312-5551-230-000	PW- Admin, Meals (In Town)	225.34	393.66	0.00	0.00	0.00	
01-4312-5551-235-000	PW - Admin, Registration Fees	617.25	200.00	957.75	600.00	600.00	
01-4312-5551-238-000	PW- Admin, Postage	6.68	0.00	130.21	85.00	85.00	
01-4312-5551-241-000	PW - Admin, Printing	525.00	565.00	514.00	350.00	350.00	
01-4312-5551-301-000	PW - Admin, Paper	243.60	192.32	0.00	245.00	245.00	
01-4312-5551-303-000	PW - Admin, Office Supplies	1,278.30	1,120.70	2,351.10	2,055.00	2,055.00	
PW/Highway - Admin Total		240,482.35	210,686.31	240,872.51	231,366.00	234,020.00	

Comdty	5551 Highway Administration	# of Units	Price p/Unit	Sub TTL	FY17	FY18	% Change
1XX	Salary and Benefits			228,385	225,732	228,385	1.2%
202	Small Equipment Maint.			0	0	0	
214	Notices/Newspaper Ads. Public Notices and employment advertisement, for all divisions			700	700	700	0.0%
217	Association Dues & Fees			0	0	0	
221	Equipment Rental One copy machine			1,600	1,600	1,600	0.0%
230	Meals in Town			0	0	0	
235	Registration Fees Computer classes and educational seminars. NH Municipal Assoc. Law Lectures, APWA North American Snow Conference, NHPWA seminars, Recycling/Solid Waste seminars and personnel management seminars.			600	600	600	0.0%
238	Postage Mail cost associated with Street, Drains, Solid Waste and Equipment Maintenance Divisions.			85	85	85	0.0%
241	Printing Letterhead, time cars, envelopes, vehicles maintenance charts and salt/sand usage forms.			350	350	350	0.0%
301	Paper			245	245	245	0.0%
303	Offices Supplies Purchase of general office supplies; paper photo copy supplies, filing and record keeping supplies, etc.			2,055	2,055	2,055	0.0%
	Summary Salary and Benefits Operating Budget				225,732 5,635	228,385 5,635	1.2% 0.0%
	Total			-	231,367	234,020	1.1%

Town of Hudson Employee Wage & Benefit Detail Fiscal Year 2018 Budget Department 5551 Highway Administration

Employee Name	Employee Title	Annual Wages	Flex	FICA/ Medicare	Pension	Health Insurance	Dental Insurance	Life & Disability Insurance	Total Benefits	Total Wage & Benefits
FULL TIME EMPLOY	EES									
Beaulieu, Cheryl Burns, Kevin	Operations Assistant Road Agent	\$47,965 \$101,752	\$4,689 \$13,367	\$4,028 \$8,807	\$5,458 \$11,579	\$7,910 \$0	\$533 \$0	\$523 \$812	\$8,966 \$812	\$71,107 \$136,317
	Total Full Time # 101	\$149,717	\$18,057	\$12,835	\$17,038	\$7,910	\$533	\$1,335	\$9,778	\$207,424
PART TIME EMPLOY	EES									
McGregor, Samantha	Office Assistant	\$16,718	\$0	\$1,279	\$0	\$0	\$0	\$0	\$0	\$17,997
	Total Part Time #102	\$16,718	<u>\$0</u>	\$1,279	<u>\$0</u>	<u>\$0</u>	<u>\$0</u>	<u>\$0</u>	<u>\$0</u>	\$17,997
OVERTIME										
Highway Administration	Overtime	\$2,490	\$0	\$191	\$283	\$0	\$0	\$0	\$0	\$2,964
	Total Overtime # 105	\$2,490	<u>\$0</u>	\$191	\$283	<u>\$0</u>	<u>\$0</u>	<u>\$0</u>	\$0	\$2,964
TOTAL 5551		\$168,925	\$18,057	\$14,304	\$17,321	\$7,910	\$533	\$1,335	\$9,778	\$228,385

Run: 10/14/16 12:01PM		FY1	8 Dept Hea Town of Huds	•			Page: 33 kcarpentier ReportBudgetMF
		1 FY14 Actuals	2 FY15 Actuals	3 FY16 Actuals	4 FY17 Budget	5 FY18 Dept Head	
		As of June 2014	As of June 2015	As of June 2016	As of June 2017	Budget	
5552 PW/Highway - Streets	i						
01-4312-5552-101-000	PW - Streets, Salaries Full Time	605,330.72	639,873.34	616,508.17	621,958.00	613,635.00	
01-4312-5552-102-000	PW- Streets, Salaries Part-time	0.00	0.00	57.43	0.00	0.00	
01-4312-5552-105-000	PW- Streets, Salaries Overtime	142,888.37	172,009.42	96,474.79	150,000.00	150,000.00	
01-4312-5552-107-000	PW - Streets, Standby	8,910.00	10,814.00	11,050.00	10,500.00	10,500.00	
01-4312-5552-108-000	PW- Streets, Fica	60,800.95	66,765.42	60,618.37	64,035.00	63,481.00	
01-4312-5552-112-000	PW - Streets, State Retirement	80,690.68	88,222.37	82,364.38	87,401.00	88,097.00	
01-4312-5552-121-000	PW - Streets, Flex Cash Benefits	51,552.71	60,615.92	57,528.98	54,598.00	55,678.00	
01-4312-5552-122-000	PW - Streets, Insurance Benefits	129,237.09	134,919.03	126,859.04	148,165.00	121,553.00	
01-4312-5552-206-000	PW- Streets, Electricity	156,655.67	158,840.09	161,265.08	160,000.00	160,000.00	
01-4312-5552-219-000	PW- Streets, Damage Settlements	1,249.34	4,086.32	2,559.55	2,700.00	2,700.00	
01-4312-5552-235-000	PW - Streets, Registration Fees	1,940.00	1,230.00	1,320.00	650.00	650.00	
01-4312-5552-243-000	PW- Streets, Brush Cutting	0.00	0.00	0.00	3,900.00	3,900.00	
01-4312-5552-244-000	PW- Streets, Medical Exams	266.50	1,344.00	1,347.50	950.00	1,400.00	
01-4312-5552-248-000	PW - Streets, Street Overlay	776,176.92	681,882.74	797,393.79	790,000.00	790,000.00	
01-4312-5552-261-000	PW- Streets, Traffic Light Maint	8,536.00	13,380.68	11,042.30	12,000.00	12,000.00	
01-4312-5552-262-000	PW- Streets, Street Line Marking	33,809.94	33,052.36	35,098.14	30,000.00	30,000.00	
01-4312-5552-295-000	PW - Streets, Winter Maint Schools	21,870.00	43,800.00	7,442.50	0.00	0.00	
01-4312-5552-304-000	PW - Streets, Gasoline	65,717.48	53,815.33	34,625.83	69,000.00	62,500.00	
01-4312-5552-305-000	PW- Streets, Diesel	113,952.09	92,265.46	42,399.12	107,000.00	87,500.00	
01-4312-5552-308-000	PW - Streets, Salt	183,430.06	163,947.35	169,857.90	160,000.00	160,000.00	
01-4312-5552-309-000	PW - Streets, Tarvia	51,624.52	44,354.04	40,331.28	43,000.00	43,000.00	
01-4312-5552-310-000	PW- Streets, Gravel	7,865.71	4,810.28	7,009.04	10,000.00	10,000.00	
01-4312-5552-311-000	PW- Streets, Stone	2,310.07	1,247.44	2,503.46	2,500.00	2,500.00	
01-4312-5552-312-000	PW- Streets, Sand	52,386.73	66,104.58	51,579.00	53,000.00	60,000.00	

Run: 10/14/16 12:01PM		Page: 34 kcarpentier ReportBudgettMF					
		1 FY14 Actuals	FY15 Actuals	3 FY16 Actuals	4 FY17 Budget	5 FY18 Dept Head Budget	
		As of June 2014	As of June 2015	As of June 2016	As of June 2017	Dudget	
01-4312-5552-316-000	PW - Streets, Plow Blades	12,258.98	20,029.53	16,887.39	17,000.00	17,000.00	
01-4312-5552-317-000	PW - Streets, Signs	6,885.03	3,511.81	9,670.07	8,000.00	8,000.00	
01-4312-5552-319-000	PW- Streets, Uniform Purchases	5,818.78	6,690.53	7,553.34	6,000.00	6,000.00	
01-4312-5552-340-000	PW- Streets, Sm. Oper Mtls	5,975.55	6,790.78	13,484.23	9,000.00	9,000.00	
01-4312-5552-401-000	PW- Streets, Large Oper. Equip	49,964.70	17,895.70	73,869.03	72,075.00	71,179.00	
01-4312-5552-403-000	PW - Streets, Small Equipment	28,567.55	21,372.74	41,947.00	73,000.00	33,230.00	
01-4312-5552-404-000	PW - Streets, Trucks	79,930.00	79,930.00	79,930.00	0.00	0.00	
01-4312-5552-405-000	PW - Streets, Guardrail and Fence	3,413.65	1,967.85	4,256.00	3,000.00	3,000.00	
01-4312-5552-415-000	PW - Streets, Loam	2,923.20	4,836.20	5,968.05	4,000.00	4,000.00	
PW/Highway - Streets Tota	I	2,752,938.99	2,700,405.31	2,670,800.76	2,773,432.00	2,680,503.00	

Comdty	5552 Highway - Streets	# of Units	Price p/Unit	Sub TTL	FY17	FY18	% Change
1XX	Salaries and Benefits			1,102,943	1,136,657	1,102,943	-3.1%
206	Electricity Electrical cost for street lighting and traffic signals throughout the town.			160,000	160,000	160,000	0.0%
219	Damages The town's insurance deductible is \$1,000 per incident. This line item also covers the repair of mailboxes due to snow removal damages.			2,700	2,700	2,700	0.0%
235	Registration Fees New Hampshire Public Works Association seminars. Traffic Signal workshops and other related training courses.			650	650	650	0.0%
243	Brush Cutting This account is used for large tree removal that requires outside hire or equipment.			3,900	3,900	3,900	0.0%
244	Medical Exams To comply with Federal law requiring a drug and alcohol testing program for all commercial vehicle driver, and for pre-employment physical.			1,400	950	1,400	32.1%
248	Street Overlay Town wide Paving Program.			790,000	790,000	790,000	0.0%
261	Traffic Light Maintenance Outside hire of traffic signal maintenance, repairs, replacements and parts.			12,000	12,000	12,000	0.0%
262	Line Striping & Marking Street Line painting; center lines, fog lines, turn arrow, crosswalks, stop bars, etc. Well marked roadways save lives by visually guiding, warning, and communicating with the motorist.			30,000	30,000	30,000	0.0%
295	Winter Maint. Schools Contract services for winter maintenance of school lots.			0	0	0	
304	Gasoline Anticipated usage 25,000 gallons, at \$2.50 per gallon.			62,500	69,000	62,500	-10.4%
305	Diesel Highway department heavy trucks, equipment and back up generators.			87,500	107,000	87,500	-22.3%

	Anticipated usage 35,000 gallons, @ \$2.50 per gallon.				
308	Salt Road salt and Calcium chloride	160,000	160,000	160,000	0.0%
309	Tarvia Asphalt for roadway repairs.	43,000	43,000	43,000	0.0%
310	Gravel Construction of and repairs in roadway shoulders and the maintenance of dirt roadway.	10,000	10,000	10,000	0.0%
311	Stone For roadway and drainage swale construction.	2,500	2,500	2,500	0.0%
312	Sand Winter roadway maintenance.	60,000	53,000	60,000	11.7%
316	Plow Blades Replacement cutting edges for the bull and wing plows, grader moldboard, loaders and pickup truck plows.	17,000	17,000	17,000	0.0%
317	Signs The purchase of regulatory signs; i.e. stop yield, arrows, speed limit, no parking, bridge ratings, etc. Street name signs, sign post, and hardware, MUTCD approved construction barricades, and safety devices are also purchased from this line item. Some of the signage is per the Highway Safety Committee	8,000	8,000	8,000	0.0%
319	Uniform Purchase Uniforms and boot allowance.	6,000	6,000	6,000	0.0%
340	Small Operating Materials Brooms, shovels, trowels, trailer, hitch, ladders, paint, sand blasting materials, loots, rakes, bulbs, fire extinguishers, tire chains, hay stakes, tarp, grass seed, steam cleaner solvent, safety equipment (helmets, goggles, safety vest, flags, batteries), etc.	9,000	9,000	9,000	0.0%
401	Large Equipment This is the 1st year of a 5 year lease purchase for Replacement Excavator, \$17,000. The cost is being shared between, 5552 Streets, 5554 Drains and 5562 Sewer. Lease purchase of street sweeper (\$54,179) 3rd year of 5 yr lease.	71,179	72,075	71,179	-1.3%

403	Small Equipment This will allow continued lease purchase of five pick up trucks. 5th year of a 5 year lease purchase the cost being shared between 5552 Streets, 5554 Drains and 5562 Sewer (\$21,230).	33,230	73,000	33,230	-119.7%
404	Annual sander replacement \$12,000. Trucks	0	0	0	
405	Guardrail & Fencing This cost center is used to repair, maintain and install guard rail.	3,000	3,000	3,000	0.0%
415	Loam This line item to cover cost of loam associated with town wide paving and drainage projects.	4,000	4,000	4,000	0.0%
	Summary Salary and Benefits Operating Budget		1,136,657 1,636,775	1,102,943 1,577,559	-3.1% -3.8%
	Total	-	2,773,432	2,680,502	-3.5%

Town of Hudson Employee Wage & Benefit Detail Fiscal Year 2018 Budget Department 5552 Highway Streets

Employee Name	Employee Title	Annual Wages	Flex	FICA/ Medicare	Pension	Health Insurance	Dental Insurance	Life & Disability Insurance	Total Benefits	Total Wage & Benefits
FULL TIME EMPLO	DYEES									
Adams, Kenneth	1 Equipment Operator	\$55,931	\$952	\$4,352	\$6,365	\$14,329	\$533	\$588	\$15,449	\$83,049
Berrigan, Patrick	2 Truck Driver/Laborer	\$38,421	\$0	\$2,939	\$4,372	\$7,910	\$533	\$402	\$8,845	\$54,577
Carpentier, Matthew	3 Truck Driver/Laborer	\$38,165	\$2,600	\$3,119	\$4,343	\$0	\$533	\$402	\$935	\$49,161
Cialek, John	4 Truck Driver/Laborer	\$47,778	\$7,763	\$4,249	\$5,437	\$10,498	\$1,876	\$522	\$12,896	\$78,123
Clarke Jr., Daniel	5 Truck Driver/Laborer	\$44,269	\$0	\$3,387	\$5,038	\$9,887	\$533	\$454	\$10,874	\$63,567
Daigle, Bruce	6 Truck Driver/Laborer	\$47,778	\$12,429	\$4,606	\$5,437	\$0	\$1,876	\$522	\$2,398	\$72,648
Edwards, Joshua	7 Truck Driver/Laborer	\$38,550	\$5,716	\$3,386	\$4,387	\$0	\$0	\$402	\$402	\$52,440
Faulkner, Jeremy	8 Truck Driver/Laborer	\$60,674	\$0	\$4,642	\$6,905	\$9,719	\$533	\$781	\$11,033	\$83,253
Fuller, Scott	9 Truck Driver/Laborer	\$50,849	\$0	\$3,890	\$5,787	\$9,887	\$533	\$529	\$10,950	\$71,475
Hatfield, Brad	10 Equipment Operator	\$38,550	\$0	\$2,949	\$4,387	\$21,357	\$1,031	\$402	\$22,790	\$68,676
Hussey Jr, Kevin	11 Truck Driver/Laborer	\$47,778	\$13,367	\$4,678	\$5,437	\$0	\$0	\$522	\$522	\$71,781
Small, Dustin	12 Truck Driver/Laborer	\$39,062	\$0	\$2,988	\$4,445	\$21,357	\$1,031	\$402	\$22,790	\$69,286
Twardosky, Jason	13 Highway Foreman	\$65,832	\$12,851	\$6,019	\$7,492	\$0	\$1,031	\$639	\$1,670	\$93,864
	Total Full Time # 101	\$613,635	\$55,678	\$51,202	\$69,832	\$104,944	\$10,044	\$6,565	\$121,553	\$911,900
SALARIES, SEASON	NAL									
Highway Streets	Seasonal	\$0	\$0	\$0	\$0	\$0	\$0	\$0	\$0	\$0
	Total Seasonal # 104	<u>\$0</u>	\$0	\$0	\$0	\$0	\$0	\$0	\$0	\$0
OVERTIME										
Highway Streets	Overtime	\$150,000	\$0	\$11,475	\$17,070	\$0	\$0	\$0	\$0	\$178,545
	Total Overtime # 105	\$150,000	<u>\$0</u>	\$11,475	\$17,070	<u>\$0</u>	\$0	\$0	<u>\$0</u>	\$178,545
STANDBY PAY										
Highway Streets	Standby Pay	\$10,500	\$0	\$803	\$1,195	\$0	\$0	\$0	\$0	\$12,498
	Total Standby # 107	\$10,500	\$0	\$803	\$1,195	\$0	\$0	\$0	\$0	\$12,498
TOTAL 5552		\$774,135	\$55,678	\$63,481	\$88,097	\$104,944	\$10,044	\$6,565	\$121,553	\$1,102,943

Run: 10/14/16 12:01PM		FY1	8 Dept Hea Town of Huds	•			Page: 3 kcarpentie ReportBudgetMF
		1 FY14 Actuals	2 FY15 Actuals	3 FY16 Actuals	4 FY17 Budget	5 FY18 Dept Head Budget	
		As of June 2014 A	As of June 2015	As of June 2016	As of June 2017	Dudgot	
5553 PW/Highway - Equip I	Mtce						
01-4312-5553-101-000	PW - Equip Maint, Salaries FT	119,600.29	123,751.54	132,449.89	121,763.00	121,763.00	
01-4312-5553-105-000	PW - Equip Maint, Salaries OT	6,904.84	11,614.73	7,777.33	10,300.00	10,300.00	
01-4312-5553-107-000	PW - Equip Maint, Standby Pay	0.00	716.00	92.00	0.00	0.00	
01-4312-5553-108-000	PW - Equip Maint, Fica	9,560.68	10,163.88	10,405.90	10,176.00	10,176.00	
01-4312-5553-112-000	PW- Equip Maint, State Retirement	13,624.66	14,665.76	15,673.55	14,751.00	15,029.00	
01-4312-5553-121-000	PW - Equip Maint, Flex Cash Benefits	947.02	951.60	969.90	952.00	952.00	
01-4312-5553-122-000	PW- Equip Maint, Insurance Benefits	36,014.76	36,440.56	38,944.34	40,045.00	40,045.00	
01-4312-5553-205-000	PW - Equip Maint, Large Equip Repairs	145,579.47	217,695.31	173,599.04	148,000.00	170,000.00	
01-4312-5553-221-000	PW- Equip Maint, Equip Rental	613.88	1,141.59	378.49	450.00	450.00	
01-4312-5553-235-000	PW- Equip Maint, Registration Fees	74.00	60.00	0.00	0.00	0.00	
01-4312-5553-254-000	PW- Equip Maint, Towing	750.00	1,500.00	375.00	500.00	500.00	
01-4312-5553-265-000	PW- Equip Maint, Outside Hire	50.00	0.00	848.83	1,100.00	1,100.00	
01-4312-5553-306-000	PW- Equip Maint, Oil and Grease	7,739.26	9,432.11	7,516.85	6,000.00	7,500.00	
01-4312-5553-307-000	PW - Equip Maint, Tires	12,299.26	20,105.57	29,774.97	19,500.00	24,500.00	
01-4312-5553-319-000	PW - Equip Maint, Uniform Purchases	796.42	940.85	697.65	1,000.00	1,000.00	
01-4312-5553-324-000	PW - Equip Maint, Chemicals	2,605.64	3,316.91	3,976.91	4,000.00	4,000.00	
01-4312-5553-340-000	PW- Equip maint, Sm. Oper. Mtls	5,672.73	7,150.99	12,589.16	5,000.00	7,000.00	
01-4312-5553-403-000	PW- Equip Maint, Small Equip	1,888.68	6,479.93	5,608.54	3,500.00	5,000.00	
PW/Highway - Equip Mtce ⁻	Total	364,721.59	466,127.33	441,678.35	387,037.00	419,315.00	

Comdty	5553 Highway - Equipment Maintenance # of Units	Price p/Unit	Sub TTL	FY17	FY18	% Ch
101	Salaries and Benefits		198,264	197,987	198,264	0.1
202	See II Desident and Desident				~	
203	Small Equipment Repairs This line item has been transferred to account number 5553-205 Large Equipment Maint. & Repairs		0	0	0	0.0
205	Large Equipment Maint. & Repairs Maintenance and repair of all equipment. Included but not limited to repairs of brakes, wiring, pumps, seals, front ends, muffler belts, starters, body work, engine diagnostic and painting. Chain, pick up trucks, trailers, loaders, grader, and plow trucks.		170,000	148,000	170,000	12.9
221	Equipment Rental Lease of oxygen acetylene bottles and rental of specialty equipment.		450	450	450	0.0
235	Registration fees		0	0	0	
254	Towing Towing vehicles to our maintenance facility after breakdown or towing to a specialized facility for repair.		500	500	500	0.0
265	Outside Hire Contract services for specialized welding miscellaneous repairs, analyzing electronics, and radiator reconditioning etc.		1,100	1,100	1,100	0.0
306	Grease & Oil 90(w) lube grease, tube grease, hydraulic oil, motor oil and transmission fluid.		7,500	6,000	7,500	20.0
307	Tires For department vehicles, town hall vehicles, trucks and heavy equipment.		24,500	19,500	24,500	20.4
319	Uniform Purchase Uniform and boot allowance.		1,000	1,000	1,000	0.0
324	Other Chemicals Paint, WD-40, antiseize, antifreeze, windshield solvent, parts cleaner, brake fluid, air line dryer, steam cleaner solvent, etc.		4,000	4,000	4,000	0.0

340	Equipment Maint. Small Oper. MaterialNuts and bolts, grease guns, goggles, tape, fuses, welding gloves and rods, safety equipment, tow chains, tie downs, strobe lights, etc.7,000	5,000	7,000	28.6%
403	Small EquipmentMiscellaneous shop tools and repair of tools.5,000	3,500	5,000	0.0%
	Summary Salary and Benefits Operating Budget	197,987 189,050	198,264 221,050	0.1% 14.5%
	- Total	387,037	419,314	7.7%

Town of Hudson Employee Wage & Benefit Detail Fiscal Year 2018 Budget Department 5553 Highway Equipment Maintenance

Employee Name	Employee Title	Annual Wages	Flex	FICA/ Medicare	Pension	Health Insurance	Dental Insurance	Life & Disability Insurance	Total Benefits	Total Wage & Benefits
FULL TIME EMPLOY	(EES									
Coulombe, Claude Melanson, Richard	Chief Mechanic Mechanic	\$65,832 \$55,931	\$952 \$0	\$5,109 \$4,279	\$7,492 \$6,365	\$14,329 \$22,926	\$533 \$1,031	\$639 \$588	\$15,500 \$24,545	\$94,884 \$91,120
	Total Full Time # 101	\$121,763	\$952	\$9,388	\$13,857	\$37,254	\$1,564	\$1,226	\$40,045	\$186,004
OVERTIME										
Highway Equip Maint	Overtime	\$10,300	\$0	\$788	\$1,172	\$0	\$0	\$0	\$0	\$12,260
	Total Overtime # 105	\$10,300	<u>\$0</u>	\$788	\$1,172	<u>\$0</u>	<u>\$0</u>	<u>\$0</u>	<u>\$0</u>	\$12,260
TOTAL 5553		\$132,063	\$952	\$10,176	\$15,029	\$37,254	\$1,564	\$1,226	\$40,045	\$198,264

Run: 10/14/16 12:01PM	FY18 Dept Head Budget Town of Hudson, NH							
		1 FY14 Actuals	2 FY15 Actuals	3 FY16 Actuals	4 FY17 Budget	5 FY18 Dept Head Budget		
		As of June 2014	As of June 2015	As of June 2016	As of June 2017	Budget		
5554 PW/Highway - Draina	qe							
01-4312-5554-101-000	PW - Drains, Salaries Full Time	270,239.26	278,572.33	284,203.71	265,005.00	257,947.00		
01-4312-5554-105-000	PW- Drains, Salaries Overtime	812.76	4,478.32	2,256.42	8,700.00	8,700.00		
01-4312-5554-107-000	PW - Drains, Standby	2,502.00	2,968.00	3,028.00	3,320.00	3,320.00		
01-4312-5554-108-000	PW - Drains, Fica	20,926.07	22,519.04	22,492.97	22,420.00	22,765.00		
01-4312-5554-112-000	PW- Drains, State Retirement	29,318.39	30,999.82	32,143.16	30,944.00	30,722.00		
01-4312-5554-121-000	PW- Drains, Flex Cash Benefits	15,718.31	16,050.32	16,681.98	16,050.00	27,619.00		
01-4312-5554-122-000	PW- Drains, Insurance Benefits	67,037.34	71,250.11	67,268.78	70,150.00	50,122.00		
01-4312-5554-203-000	PW- Drains, Small Equip Repairs	613.24	2,470.72	2,095.72	1,500.00	1,500.00		
01-4312-5554-221-000	PW- Drains, Equip Rental	11,710.00	10,783.34	11,300.00	12,000.00	12,000.00		
01-4312-5554-244-000	PW - Drains, Medical Exams	525.00	310.00	450.00	450.00	450.00		
01-4312-5554-310-000	PW- Drains, Gravel	1,735.09	929.22	1,030.71	1,200.00	1,200.00		
01-4312-5554-311-000	PW- Drains, Stone	1,083.14	1,066.33	1,483.21	1,500.00	1,500.00		
01-4312-5554-312-000	PW - Drains, Sand	435.12	2,108.20	582.49	1,200.00	1,200.00		
01-4312-5554-313-000	PW- Drains, Manhole Structures	3,868.50	4,899.00	3,567.40	5,000.00	5,000.00		
01-4312-5554-314-000	PW - Drains, Grates, Frames, Covers	5,548.10	5,980.48	9,198.96	5,500.00	5,500.00		
01-4312-5554-315-000	PW- Drains, Pipe and Fabrics	3,450.04	2,976.28	3,781.00	5,000.00	5,000.00		
01-4312-5554-319-000	PW- Drains, Uniform Purchases	1,498.16	2,686.52	2,178.44	2,550.00	2,550.00		
01-4312-5554-340-000	PW- Drainage, Sm. Oper. Materials	3,746.07	4,985.68	4,442.29	5,000.00	5,000.00		
01-4312-5554-401-000	PW - Drains, Large Operating Equip	8,948.00	8,948.00	8,948.00	8,948.00	17,000.00		
01-4312-5554-403-000	PW- Drains, Small Equipment	13,571.19	11,069.23	11,454.44	10,168.00	29,250.00		
01-4312-5554-406-000	PW - Drains, Drainage Construction	13,256.87	9,421.48	4,389.52	10,600.00	10,600.00		
01-4312-5554-450-000	PW - Drains, Cap Reserv Fund	15,000.00	15,000.00	15,000.00	15,000.00	15,000.00		
PW/Highway - Drainage To	tal	491,542.65	510,472.42	507,977.20	502,205.00	513,945.00		

Comdty	5554 Highway - Drainage # of	Units Price p/Unit	Sub TTL	FY17	FY18	% Change
1XX	Salaries and Benefits		401,196	416,589	401,196	-3.8%
203	Small Equipment Repair			1,500	1,500	0.0%
	Hoses, bearings, seals, valves, plugs, electrical, water pumps, etc.		1,500	,	,	
221	Equipment Rental			12,000	12,000	0.0%
	Rental of tools, specialty equipment, such as an excavator to do		12,000	,	,	
	drainage work. Also a vibratory roller, reclaimer, dozer and cell phones.					
244	Medical Exams			450	450	0.0%
	To comply with Federal law requiring a drug & alcohol testing progam		450			
	for all commercial vehicle driver, and for pre-employment physicals.					
310	Gravel			1,200	1,200	0.0%
	Materials for washouts, cave-ins and drainage projects.		1,200			
311	Stone			1,500	1,500	0.0%
	For drainage swales and pipe bedding.		1,500			
312	Sand			1,200	1,200	0.0%
	For mortar and pipe cover.		1,200			
313	Manhole Structures			5,000	5,000	0.0%
	Pre-cast catch basins for unforeseen problems that may arise throughout		5,000	-		
	year. The town has many old block and brick basins that need replacing.					
314	Frames and Grates			5,500	5,500	0.0%
	Replacement or repair of catch basin frames and grates. Often		5,500			
	times the grates are stolen or thrown into the catch basin and break.					
315	Pipe			5,000	5,000	0.0%
	Pipe for unforeseen drainage problems that arise throughout the year. This line item is used in conjunction with 5554-313 manholes.		5,000			
	This life ten is used in conjunction with 555+515 manifolds.					
319	Uniform Purchases		2.550	2,550	2,550	0.0%
	60% of uniforms and boot allowance, 40% is paid by Sewer Operations and Maintenance cost center		2,550			
340	Operating Material			5,000	5,000	0.0%
5-10	Brick, cement, water-plug, concrete bricks, tape measure, chains,		5,000	5,000	2,000	0.070
	catch basin hooks, hand tools and paint. Annual beaver control as					

	recommended by NH Fish and Game Department.				
401	Large Operating Equipment		8,948	17,000	47.4%
	This is the 1st year of a 5 year lease purchase for Replacement	17,000			
	Excavator, \$17,000. The cost is being shared between 5552 Streets,				
	5554 Drains and 5562 Sewer.				
403	Small Equipment		10,168	29,250	65.2%
	This will allow continued lease purchase of 5 pick up trucks. This is the	29,250			
	5th year of a 5 year lease purchase with the cost being shared between				
	5552 Streets, 5554 Drains and 5562 Sewer (\$10,250)				
	Flatbed Truck Replacement purchase (\$19,000) cost split with 5562 Sewer.				
406	Drainage Construction		10,600	10,600	0.0%
	Drainage upgrade and improvement to coincide with town wide paving.	10,600			
450	Capital Reserve Fund		15,000	15,000	0.0%
	Added by BOS for future purchase of VacCon replacement truck.	15,000			
	Summary				
	Salary and Benefits		416,589	401,196	-3.8%
	Operating Budget		85,616	112,750	24.1%
	Total	-	502,205	513,946	2.3%

Town of Hudson Employee Wage & Benefit Detail Fiscal Year 2018 Budget Department 5554 Highway Drains

Employee Name	Employee Title	Annual Wages	Flex	FICA/ Medicare	Pension	Health Insurance	Dental Insurance	Life & Disability Insurance	Total Benefits	Total Wage & Benefits
FULL TIME EMPLOY	YEES									
Buxton, Michael Costa, Matthew Demanche, Jon Desrochers, Derek Dionne, Eric	Truck Driver/Laborer Truck Driver/Laborer Truck Driver/Laborer Truck Driver/Laborer Equipment Operator	\$42,952 \$52,002 \$42,952 \$55,931 \$55,931	\$6,718 \$0 \$0 \$12,429 \$0	\$3,800 \$3,978 \$3,286 \$5,230 \$4,279	\$4,888 \$5,918 \$4,888 \$6,365 \$6,365	\$0 \$21,357 \$21,873 \$0 \$21,357	\$533 \$1,876 \$0 \$1,876 \$1,876	\$454 \$550 \$454 \$588 \$588	\$987 \$23,783 \$22,326 \$2,464 \$23,821	\$59,345 \$85,681 \$73,452 \$82,419 \$90,396
Forrence, Jess Greenwood, Timothy Siteman, Michael At 60%	Highway Dept Supervisor Truck Driver/Laborer Truck Driver/Laborer Total Full Time # 101	\$92,534 \$47,778 \$39,832 \$257,947	\$10,593 \$2,612 <u>\$13,679</u> \$27,619	\$7,889 \$3,855 <u>\$4,094</u> \$21,846	\$10,530 \$5,437 <u>\$4,533</u> \$29,354	\$0 \$7,910 <u>\$0</u> \$43,498	\$0 \$533 <u>\$0</u> \$4,017	\$766 \$522 \$435 \$2,613	\$756 \$8,965 \$435 \$50,122	\$122,303 \$68,647 \$62,573 \$386,889
OVERTIME Highway Drains	Overtime	\$8,700	<u>\$27,019</u>	\$666	\$29,334	\$0	\$4,017 \$0	\$2,013	\$0	\$10,356
	Total Overtime # 105	\$8,700	\$0	\$666	\$990	\$0	\$0	<u>\$0</u>	\$0	\$10,356
STANDBY PAY Highway Drains	Standby Pay	\$3,320	\$0	\$254	\$378	\$0	\$0	\$0	\$0	\$3,952
	Total Standby # 107	\$3,320	<u>\$0</u>	\$254	\$378	<u>\$0</u>	<u>\$0</u>	<u>\$0</u>	<u>\$0</u>	\$3,952
TOTAL 5554		\$269,967	\$27,619	\$22,765	\$30,722	\$43,498	\$4,017	\$2,613	\$50,122	\$401,196

Run: 10/14/16 12:01PM	FY18 Dept Head Budget Town of Hudson, NH								
		1 FY14 Actuals	2 FY15 Actuals	3 FY16 Actuals	4 FY17 Budget	5 FY18 Dept Head Budget			
		As of June 2014	As of June 2015	As of June 2016	As of June 2017				
5556 PW/Highway - Ground	ls Mtce								
01-4312-5556-206-000	PW- Grounds Maint, Electricity	759.39	724.64	828.25	750.00	750.00			
01-4312-5556-207-000	PW- Grounds Maint, Water and Sewer	856.33	594.25	767.83	750.00	750.00			
01-4312-5556-324-000	PW - Grounds Maint, Chemicals	3,589.68	9,493.05	8,577.25	5,000.00	5,000.00			
01-4312-5556-341-000	PW- Grounds Maint, Landscape Mtrls.	7,501.71	5,552.99	5,658.37	7,000.00	7,000.00			
01-4312-5556-399-000	PW- Grounds Maint, Misc Equip	0.00	0.00	25.90	0.00	0.00			
01-4312-5556-401-000	PW - Grounds Maint, Lrg Oper Equipm	0.00	9,337.49	14,005.00	0.00	0.00			
01-4312-5556-403-000	PW- Grounds Maint, Small Equip	2,885.03	3,606.94	5,166.75	6,500.00	6,500.00			
PW/Highway - Grounds Mte	ce Total	15,592.14	29,309.36	35,029.35	20,000.00	20,000.00			

Comdty	5556 Highway - Grounds Maintenance # of Units	Price p/Unit	Sub TTL	FY17	FY18	% Change
1XX	Salary and Benefits		0	0	0	0.0%
206	Ground Maint. Electricity			750	750	0.0%
	For Christmas lights at the bridges approach and Library Park, the flag pole, gazebo and the monuments.		750			
207	Water			750	750	0.0%
	For watering the grass, flowers and shrubs at the Town Common		750			
324	Grounds Maint. Chemicals			5,000	5,000	0.0%
	Herbicides, lime, mulch, grass seed. Also to continue the weed control program for in town sidewalks and traffic islands.		5,000			
341	Grounds Maint.Landscape Materials			7,000	7,000	0.0%
	Supplies for beautifying and maintaining all town owned properties; i.e.		7,000			
	Town Hall, Jette Field, Greeley Park, Lions Hall, Police Station, four					
	parks, four cemeteries, five pump stations the bridges approaches, the					
	town owned land at Corner of Lowell Road and Central Street, three					
	Fire Stations the Highway Garage, and the old tomb on Kimball Hill					
	Road. Holiday decorations for the Town Common, bridge approaches					
	and Town Hall.					
401	Large Operating Equipment			0	0	0.0%
	Replacement, commercial lawn mower.		0			
403	Small Equipment			6,500	6,500	0.0%
	Miscellaneous power tools, and hand tools.		6,500			
	Summary					
	Salary and Benefits			0	0	0.0%
	Operating Budget			20,000	20,000	0.0%
	Total		-	20,000	20,000	0.0%

Run: 10/14/16 12:01PM		FY18 Dept Head Budget Town of Hudson, NH							
		1 FY14 Actuals	2 FY15 Actuals	3 FY16 Actuals	4 FY17 Budget	5 FY18 Dept Head Budget			
		As of June 2014	As of June 2015	As of June 2016	As of June 2017	Dudgot			
5577 IT - Highway									
01-4312-5577-303-000	IT - Highway Other Office Supplies	105.48	920.13	481.26	500.00	500.00			
01-4312-5577-411-000	IT - Highway New Computers	1,950.74	0.00	0.00	1,700.00	1,700.00			
IT - Highway Total		2,056.22	920.13	481.26	2,200.00	2,200.00			

Comdty	5577 IT - Highway	# of Units	Price p/Unit	Sub TTL	FY17	FY18	% Change
303	Other Office Supplies printer Cartridges for Highway Dept			500	500	500	0.0%
411	New Computers				1,700	1,700	0.0%
	Regular replacement Equipment, 5 year cycle (QTY 2)	2	850	1,700			
	Summary Operating Budget				2,200	2,200	0.0%
	Total			-	2,200	2,200	0.0%

Run: 10/14/16 12:01PM	FY18 Dept Head Budget Town of Hudson, NH							
		1 FY14 Actuals	2 FY15 Actuals	3 FY16 Actuals	4 FY17 Budget	5 FY18 Dept Head Budget		
		As of June 2014	As of June 2015	As of June 2016	As of June 2017	200900		
5571 LUD - Planning								
01-4191-5571-101-000	Planning, Salaries FT	124,904.05	128,855.36	124,968.27	124,300.00	133,739.00		
01-4191-5571-105-000	Planning, Salaries OT	0.00	276.09	89.25	300.00	372.00		
01-4191-5571-108-000	Planning, Fica	10,568.88	10,883.49	10,463.17	10,483.00	11,210.00		
01-4191-5571-112-000	Planning, State Retirement	13,451.88	13,555.64	14,113.28	13,918.00	15,262.00		
01-4191-5571-121-000	Planning, Flex Cash Benefits	13,073.14	13,124.44	12,668.06	12,429.00	12,429.00		
01-4191-5571-122-000	Planning, Ins. Benefits	15,787.08	12,960.15	11,165.95	11,441.00	19,911.00		
01-4191-5571-215-000	Planning, Publications	0.00	181.85	0.00	0.00	0.00		
01-4191-5571-216-000	Planning, Deeds/Other Legal Doc.	842.99	1,506.88	250.43	990.00	990.00		
01-4191-5571-217-000	Planning, Asso. Dues/Fees	19,476.00	19,476.00	19,480.00	19,434.00	19,434.00		
01-4191-5571-231-000	Planning, Meals (Out of Town)	0.00	0.00	0.00	50.00	50.00		
01-4191-5571-232-000	Planning, Public Transportation	3.00	9.50	0.00	100.00	100.00		
01-4191-5571-233-000	Planning, Mileage Reim.	47.04	298.38	175.94	250.00	250.00		
01-4191-5571-234-000	Planning, Lodging	163.49	179.83	184.67	200.00	200.00		
01-4191-5571-235-000	Planning, Registration Fees	776.00	1,411.00	775.00	775.00	775.00		
01-4191-5571-236-000	Planning, Education Reim.	0.00	0.00	0.00	200.00	200.00		
01-4191-5571-237-000	Planning, Training	0.00	69.00	0.00	200.00	200.00		
01-4191-5571-238-000	Planning, Postage	52.20	426.17	71.11	100.00	100.00		
01-4191-5571-241-000	Planning, Printing	365.00	601.20	532.00	400.00	400.00		
01-4191-5571-252-000	Planning, Prof. Services	18,000.00	229.50	0.00	0.00	0.00		
01-4191-5571-303-000	Planning, Office Supplies	2,185.81	656.68	1,055.69	1,100.00	1,100.00		
01-4191-5571-304-000	Planning, Gasoline	2,330.71	751.31	0.00	0.00	0.00		
01-4191-5571-326-000	Planning, Furniture	89.99	0.00	0.00	0.00	0.00		
LUD - Planning Total		222,117.26	205,452.47	195,992.82	196,670.00	216,722.00		

Cmdty	5571 LUD - Planning	Unit	Price p/Unit	Sub TTL	FY17	FY18	% Change
		Unit	Unit Price				
IXX	Salary and Benefits				172,871	192,923	11.6%
	Salaries and benefits for the Town Planner and Administrative Aide			192,923			
203	Small Equipment Repairs				0	0	0.0%
	Repair of small office equipment			0			
214	Notices, Newspaper Ads				0	0	0.0%
	Miscellaneous required notices			0			
215	Publications				0	0	0.0%
	Periodicals and Newsletters			0			
216	Deeds/other Legal Documents				990	990	0.0%
	To record subdivision and site plan mylars, easements, agreements and other docun	ents,		990			
	this is recovered through fees paid by plan/document review applicants.						
217	Association Dues				19,434	19,434	0.0%
	NRPC annual membership dues			19,434			
	NH Planners Association			0			
231	Meals, Out of Town				50	50	0.0%
	Meals while out at town conferences			50			
232	Public Transportation				100	100	0.0%
	Cost of travel to out of town conference			100			
233	Mileage/Car Reimbursement				250	250	0.0%
	Use of personal vehicle for town travel			250			
234	Lodging				200	200	0.0%
	Cost of lodging for out of town travel			200			
235	Registration Fees				775	775	0.0%
	Conferences, seminars, law lecture series			775			

Cmdty	5571 LUD - Planning	Unit	Price p/Unit	Sub TTL	FY17	FY18	% Change
236	Educational Reimbursement				200	200	0.0%
	Collective Bargaining Agreement			200			
227	Tusining				200	200	0.00/
237	Training Staff development courses			200	200	200	0.0%
	Start development courses			200			
238	Postage				100	100	0.0%
	Mail related to the Planning department			100			
241	Printing				400	400	0.0%
	Subdivision/siteplan regulations, business cards			400			
303	Office Supplies				1,100	1,100	0.0%
505	Office supplies			1,100	1,100	1,100	0.070
				-,			
304	Gasoline				0	0	0.0%
				0			
					0	0	0.004
326	Furniture			0	0	0	0.0%
	Summary			0			
	Salary and Benefits				172,871	192,923	11.6%
	Operating Budget				23,799	23,799	0.0%
					<i>.</i>	,	
	Total Budget Request			-	196,670	216,722	10.2%

Town of Hudson Employee Wage & Benefit Detail Fiscal Year 2018 Budget Department 5571 Planning Department

Employee Name	Employee Title	Annual Wages	Flex	FICA/ Medicare	Pension	Health Insurance	Dental Insurance	Life & Disability Insurance	Total Benefits	Total Wage & Benefits
FULL TIME EMPLOY	YEES									
Cashell, John Dubowik, Brooke	Town Planner Administrative Aide	\$92,534 \$41,205	\$12,429 \$0	\$8,030 \$3,152	\$10,530 \$4,689	\$0 \$15,820	\$1,876 \$1,031	\$766 \$418	\$2,642 \$17,269	\$126,165 \$66,315
	Total Full Time # 101	\$133,739	\$12,429	\$11,182	\$15,219	\$15,820	\$2,908	\$1,183	\$19,911	\$192,480
Overtime										
Planning Overtime	Overtime	\$372	\$0	\$28	\$42	\$0	\$0	\$0	\$0	\$443
	Total Overtime #105	\$372	<u>\$0</u>	\$28	\$42	<u>\$0</u>	<u>\$0</u>	<u>\$0</u>	<u>\$0</u>	\$443
TOTAL 5571		\$134,111	\$12,429	\$11,210	\$15,262	\$15,820	\$2,908	\$1,183	\$19,911	\$192,923

Run: 10/14/16 12:01PM		FY1	8 Dept Hea Town of Huds	0			Page: 41 kcarpentier ReportBudgetMF
		1 FY14 Actuals	2 FY15 Actuals	3 FY16 Actuals	4 FY17 Budget	5 FY18 Dept Head Budget	
		As of June 2014	As of June 2015	As of June 2016	As of June 2017	5	
5572 LUD - Planning Board	I						
01-4191-5572-214-000	Planning Brd Notices/Newspaper Ads	3,451.00	3,123.75	4,997.89	4,500.00	4,500.00	
01-4191-5572-235-000	Planning Brd, Registration Fees	250.00	90.00	339.00	350.00	350.00	
01-4191-5572-238-000	Planning Brd, Postage	1,692.18	1,764.27	2,866.05	2,000.00	2,000.00	
01-4191-5572-252-000	Planning Brd, Prof. Services	2,707.63	793.12	0.00	3,200.00	3,200.00	
LUD - Planning Board Tota	I	8,100.81	5,771.14	8,202.94	10,050.00	10,050.00	

Comdty	5572 LUD - Planning Board	# of Units	Price p/Unit	Sub TTL	FY17	FY18	% Change
214	Notices, Newspaper Ads Miscellaneous required notices			4,500	4,500	4,500	0.0%
235	Registration Fees Conferences, seminars law lecture series			350	350	350	0.0%
238	Postage Abutter notices, meeting packet distribution some fees are recovered			2,000	2,000	2,000	0.0%
252	Other Professional Services Meeting minute taking and transcription			3,200	3,200	3,200	0.0%
	Total Budget Request			-	10,050	10,050	0.0%

Run: 10/14/16 12:01PM		FY1	8 Dept Hea Town of Huds	-			Page: 45 kcarpentier
		1 FY14 Actuals	2 FY15 Actuals	3 FY16 Actuals	4 FY17 Budget	5 FY18 Dept Head Budget	
		As of June 2014	As of June 2015	As of June 2016	As of June 2017	Dudgei	
5585 LUD - Engineering							
01-4311-5585-101-000	Engineering, Salaries Full Time	103,885.99	112,216.13	132,220.84	128,974.00	139,018.00	
01-4311-5585-102-000	Engineering, Salaries Part-time	39,082.78	40,491.74	26,219.02	27,388.00	13,493.00	
01-4311-5585-103-000	Engineering, Salaries Temporary	10,577.50	11,156.00	7,440.50	11,440.00	11,880.00	
01-4311-5585-105-000	Engineering, Salaries Overtime	108.38	0.00	0.00	0.00	0.00	
01-4311-5585-108-000	Engineering, Fica	13,428.31	13,206.31	13,174.51	13,788.00	13,527.00	
01-4311-5585-112-000	Engineering, State Retirement	10,871.49	11,305.17	14,578.35	14,406.00	15,820.00	
01-4311-5585-121-000	Engineering, Flex Cash Benefits	21,115.44	13,447.64	12,668.06	12,429.00	12,429.00	
01-4311-5585-122-000	Engineering, Insurance Benefits	3,314.87	20,193.73	29,721.65	35,033.00	26,319.00	
01-4311-5585-208-000	Engineering, Telephone	1,467.64	1,218.71	2,010.66	1,440.00	1,440.00	
01-4311-5585-214-000	Engineering, Notices/Newspaper Ads	1,004.23	0.00	429.60	500.00	1,500.00	
01-4311-5585-215-000	Engineering, Publications	128.30	1,349.39	0.00	0.00	0.00	
01-4311-5585-217-000	Engineering, Association Dues/Fees	250.00	80.00	50.00	360.00	360.00	
01-4311-5585-225-000	Engineering, Engineering Fees	1,316.60	14,924.41	27,768.50	30,750.00	45,000.00	
01-4311-5585-233-000	Engineering, Mileage Reimbursement	62.14	0.00	19.99	75.00	75.00	
01-4311-5585-235-000	Engineering, Registration Fees	593.00	321.88	1,033.00	700.00	1,000.00	
01-4311-5585-237-000	Engineering, Training	0.00	650.00	0.00	0.00	0.00	
01-4311-5585-238-000	Engineering, Postage	697.22	655.01	607.48	420.00	420.00	
01-4311-5585-241-000	Engineering, Printing	54.00	108.00	0.00	75.00	75.00	
01-4311-5585-264-000	Engineering, Water Quality Monitoring	0.00	0.00	41,021.21	36,000.00	18,000.00	
01-4311-5585-303-000	Engineering, Office Supplies	740.66	1,572.12	1,098.43	1,400.00	1,400.00	
01-4311-5585-304-000	Engineering, Gasoline	158.39	241.14	856.74	1,844.00	1,563.00	
01-4311-5585-319-000	Engineering, Uniform Purchases	435.93	221.20	333.00	450.00	450.00	
01-4311-5585-325-000	Engineering, Repair and Parts	402.62	0.00	0.00	0.00	0.00	
01-4311-5585-412-000	Engineering, Software	50.00	0.00	0.00	0.00	0.00	

Run: 10/14/16 12:01PM	FY18	B Dept Hea Town of Huds	0			Page: 46 kcarpentier
	1 FY14	2 FY15	³ FY16	4 FY17	5 FY18	
	Actuals	Actuals	Actuals	Budget	Dept Head Budget	
	As of June 2014	As of June 2015	As of June 2016	As of June 2017		
LUD - Engineering Total	209,745.49	243,358.58	311,251.54	317,472.00	303,769.00	

Comdty	5585 LUD - Engineering	# of Units	Price p/Unit	Sub TTL	FY17	FY18	% Change
1XX	Salary and Benefits Combined				243,458	232,487	-4.5%
	Town Engineer, Civil Engineer, Administrative Aide, 2 Interns			232,487			
208	Telephone				1,440	1,440	0.0%
	(2) Phones, (1) Ipad			1,440			
214	Notices/Newspaper Ads				500	1,500	200.0%
	Bids documents and other public notices			1,500		,	
215	Publications and Subscriptions				0	0	0.0%
	E.N. R. Magazine, manual on uniform, traffic control devices updates, other			0	-	-	
	engineering related books, documents & periodicals						
216	Deeds, other Legal				0	0	0.0%
	Property and other legal deed information obtained and recorded at the registry.			0	-	-	
217	Association dues & Licenses				360	360	0.0%
	Septic Designer Licenses (2)			360	200	200	0.070
	NHPWA (2)						
	Professional Engineer						
225	Engineering Fees				30,750	45,000	46.3%
	Outside Engineering services			45,000	,		
233	Mileage Reimbursement				75	75	0.0%
	For employees using their own vehicles for in-service training			75			
235	Registration Fees				700	1,000	42.9%
	Seminars & meetings required for keeping current with operations & regulations			1,000			
238	Postage				420	420	0.0%
				420			
241	Printing				75	75	0.0%
	Maps, permits, field report forms and scanning etc.			75			
264	Water Quality Monitoring (transferred from 5555-264)				36,000	18,000	-50.0%
	Outside engineering firm (EnviroTrac) for water quality monitoring at West Road Landfill Burns Hill Landfill	а		18,000			
303	Other Office Supplies				1,400	1,400	0.0%

Comdty	5585 LUD - Engineering	# of Units	Price p/Unit	Sub TTL	FY17	FY18	% Change
	Miscellaneous office supplies			1,400			
304	Gasoline 625 gallons for two vehicles, @ \$2.50/gallon			1,563	1,844	1,563	-15.3%
319	Uniform Purchase Footwear per Association Contract, Shirts			450	450	450	0.0%
	Summary Salary and Benefits Operating Budget				243,458 74,014	232,487 71,283	-4.5% -3.7%
	Total			-	317,471	303,770	-4.3%

Town of Hudson Employee Wage & Benefit Detail Fiscal Year 2018 Budget Department 5585 Engineering Department

Employee Name	Employee Title	Annual Wages	Flex	FICA/ Medicare	Pension	Health Insurance	Dental Insurance	Life & Disability Insurance	Total Benefits	Total Wage & Benefits
FULL TIME EMPLOYE	ES									
Elvis Dhima Stickney, Doreena	Town Engineer Administrative Aide	\$95,830 \$43,188	\$0 \$12,429	\$7,331 \$4,255	\$10,905 \$4,915	\$21,357 \$0	\$1,876 \$1,876	\$770 \$439	\$24,004 \$2,316	\$138,070 \$67,102
	Total Full Time # 101	\$139,018	\$12,429	\$11,586	\$15,820	\$21,357	\$3,753	\$1,210	\$26,319	\$205,172
PART TIME EMPLOYE	ES									
Webster, Gary	Civil Engineer	\$13,493	\$0	\$1,032	\$0	\$0	\$0	\$0	\$0	\$14,526
	Total Full Time # 102	\$13,493	\$0	\$1,032	\$0	\$0	\$0	\$0	\$0	\$14,526
TEMPORARY PART TI	ME									
Interns (Summer&Winter)	22 weeks @ 40 hrs per	\$11,880	\$0	\$909	\$0	\$0	\$0	\$0	\$0	\$12,789
	Total Temporary #103	\$11,880	\$0	\$909	\$0	\$0	\$0	\$0	\$0	\$12,789
OVERTIME										
Engineering Overtime	Overtime	\$0	\$0	\$0	\$0	\$0	\$0	\$0	\$0	\$0
	Total Overtime #105	\$0	\$0	\$0	\$0	\$0	<u>\$0</u>	\$0	\$0	\$0
TOTAL 5585		\$164,392	\$12,429	\$13,527	\$15,820	\$21,357	\$3,753	\$1,210	\$26,319	\$232,487

Run: 10/14/16 12:01PM		FY1	8 Dept Hea Town of Huds	•			Page: 21 kcarpentier ReportBudgetMF
		1 FY14 Actuals	2 FY15 Actuals	3 FY16 Actuals	4 FY17 Budget	5 FY18 Dept Head Budget	
		As of June 2014	As of June 2015	As of June 2016	As of June 2017	-	
5277 IT - Comm Devel							
01-4191-5277-204-000	IT - Comm Devel Equipment Mtce.	2,849.10	3,105.51	3,393.21	2,800.00	3,550.00	
01-4191-5277-269-000	IT - Comm Devel Software Mtce	558.00	24.50	0.00	600.00	0.00	
01-4191-5277-303-000	IT - Comm Devel Other Office Supplies	1,788.89	2,472.64	471.34	1,900.00	800.00	
01-4191-5277-411-000	IT - Comm Devel New Computers	390.00	0.00	239.00	0.00	950.00	
IT - Comm Devel Total		5,585.99	5,602.65	4,103.55	5,300.00	5,300.00	

Comdty		5277 IT - Community Development	# of Units	Price p/Unit	Sub TTL	FY17	FY18	% Change
1XX		Salary and Benefits				0	0	0.0%
204		Equipment Maintenance Oce hardware maintenance			0 3,550	2,800	3,550	26.8%
269		Computer Software Maintenance			0	600	0	100.0%
303		Other Office Supplies printer Cartridges for Community Development			800	1,900	800	-57.9%
269	R	New Computers to replace oldest PC on a 5-yr rotation schedule (5 systems).	1	950	950	0	950	100.0%
		Summary	1	750	930			
		Salary and Benefits Operating Budget				0 5,300	0 5,300	0.0% 0.0%
		Total			-	5,300	5,300	0.0%

Run: 10/14/16 12:01PM		FY1	8 Dept Hea Town of Huds	-			Page: 47 kcarpentier
		1 FY14 Actuals	2 FY15 Actuals	3 FY16 Actuals	4 FY17 Budget	5 FY18 Dept Head	
		As of June 2014	As of June 2015	As of June 2016	As of June 2017	Budget	
5610 Police - Administratio	n						
01-4210-5610-101-000	Police Admin, Salaries Full Time	185,098.17	142,328.44	151,791.89	151,877.00	159,016.00	
01-4210-5610-105-000	Police Admin., Salaries Overtime	107.47	56.09	110.43	300.00	300.00	
01-4210-5610-105-015	Police Admin, OT Grant Funded	10.00	0.00	0.00	0.00	0.00	
01-4210-5610-105-018	Police Admin, OT Federally Funded	10.00	0.00	0.00	0.00	0.00	
01-4210-5610-108-000	Police Admin Fica	7,386.25	5,250.44	5,721.82	5,979.00	6,406.00	
01-4210-5610-112-000	Police Admin, State Retirement	7,688.72	4,222.12	4,992.12	5,036.00	5,698.00	
01-4210-5610-113-000	Police Admin, Police Retirement	27,479.74	27,855.05	30,399.51	34,808.00	39,742.00	
01-4210-5610-120-000	Police Admin, Police Detail	184.00	0.00	0.00	0.00	0.00	
01-4210-5610-121-000	Police Admin, Flex Cash Benefits	14,730.24	17,705.20	18,493.82	18,145.00	18,145.00	
01-4210-5610-122-000	Police Admin, Insurance Benefits	12,786.90	3,071.16	3,150.72	3,192.00	3,238.00	
01-4210-5610-156-000	Police Admin, Merit Awards	0.00	1,000.00	1,500.00	1,500.00	1,500.00	
01-4210-5610-157-000	Police Admin, Educ. Incentives	20,450.00	20,900.00	24,300.00	23,350.00	24,300.00	
01-4210-5610-203-000	Police Admin, Small Equip Repairs	4,017.43	3,539.53	1,767.17	4,000.00	4,000.00	
01-4210-5610-214-000	Police Admin, Notices/Newspaper Ads	2,053.23	1,669.15	1,699.89	1,500.00	1,500.00	
01-4210-5610-217-000	Police Admin, Asso. Dues/Fees	1,720.00	2,245.00	2,495.00	2,000.00	2,000.00	
01-4210-5610-219-000	Police Admin, Damage Settlements	5,108.33	2,097.34	12,117.56	4,000.00	4,000.00	
01-4210-5610-221-000	Police Admin, Equip. Rental	5,178.04	4,643.66	3,962.82	4,832.00	4,928.00	
01-4210-5610-223-000	Police Admin, Uniform Cleaning	6,017.00	4,634.35	6,426.00	11,600.00	11,600.00	
01-4210-5610-230-000	Police Admin, Meals (In Town)	989.29	2,454.75	1,192.53	1,000.00	1,000.00	
01-4210-5610-231-000	Police Admin, Meals (Out of Town)	717.54	2,129.41	781.47	1,000.00	1,000.00	
01-4210-5610-232-000	Police Admin, Travel	0.00	50.00	0.00	0.00	0.00	
01-4210-5610-233-000	Police Admin, Mileage Reim.	460.08	167.39	526.74	400.00	400.00	
01-4210-5610-235-000	Police Admin, Registration Fees	4,065.00	4,353.96	4,065.00	5,000.00	5,000.00	
01-4210-5610-237-000	Police Admin, Training	206.25	0.00	0.00	0.00	0.00	

Run: 10/14/16 12:01PM		FY18 Dept Head Budget Town of Hudson, NH								
		1 FY14 Actuals	2 FY15 Actuals	3 FY16 Actuals	4 FY17 Budget	5 FY18 Dept Head Budget				
		As of June 2014	As of June 2015	As of June 2016	As of June 2017					
01-4210-5610-238-000	Police Admin, Postage	3,309.43	2,550.39	3,229.55	3,000.00	4,250.00				
01-4210-5610-241-000	Police Admin, Printing	1,974.93	2,936.58	3,544.00	2,900.00	2,900.00				
01-4210-5610-301-000	Police Admin, Paper	901.32	1,419.94	1,280.19	2,000.00	2,000.00				
01-4210-5610-302-000	Police Admin, Copier Supplies, Usage	0.00	0.00	0.00	600.00	600.00				
01-4210-5610-303-000	Police Admin, Office Supplies	5,509.22	6,472.33	6,520.87	6,500.00	6,500.00				
01-4210-5610-319-000 Police Admin, Uniform Purchases		596.97	382.00	366.96	600.00	600.00				
Police - Administration Tot	Police - Administration Total			290,436.06	295,119.00	310,623.00				

Commodity		5610 POLICE - ADMINISTRATION	Unit	Price p/Unit	Sub TTL	FY17	FY18	% Change
1XX	С	Salary and Benefits Chief of Police, Executive Coordinator	Unit	Unit Price	258,345	244,187	258,345	5.8%
203		Small Equipment Repairs to repair radar units, intoxilyzer equipment, office equipment, weapons			4,000	4,000	4,000	0.0%
214		Notices, Newspaper Ads costs associated with ads for department purchases and employment			1,500	1,500	1,500	0.0%
217		Association Dues, Fees costs associated with NH Secretary of State (JP), International Association of Chiefs of Police (IACP), Northern New England Police Accreditation Commission (NEEPAC), New England State Police Information Network (NESPIN), National Association of Tactical Officers, New Hampshire Bar Association, Secretary Association (NHLEAP), and Crime Analysts			2,000	2,000	2,000	0.0%
219		Damage Settlements costs associated with damages which are not covered by Town Insurance (\$1,000 deductible)			4,000	4,000	4,000	0.0%
221	С	Equipment Rental copier lease (includes service contract @ 70.00) (.0035 charge over 20,000 copies/month) Facility Copier lease expires 9/1/15 water filtration system for facility Annual pager service (1) team members (down from 11 members)	12 12 1	350 44 200	4,200 528 200	4,832	4,928	2.0%
223	С	Uniform Cleaning allowance related to the cleaning of uniforms per union contract 200 each/41 officers and 8 civilians, 300 for 6 CID/Court Liaison	12	967	11,600	11,600	11,600	0.0%
230		Meals, In Town for prisoner food and guests for in-house training, Oral Boards based on last years usage			1,000	1,000	1,000	0.0%
231		Meals, Out of Town meals while attending training, and meals related to travel based on last years usage			1,000	1,000	1,000	0.0%
233		Mileage Reimbursement for employees using their own vehicles for in-service training at \$.565 (as of January 2013) per m by IRS; cost of E-Z Pass Use; tolls; and parking fees	ile set		400	400	400	0.0%
235		Registration Fees costs associated with National Accreditation			5,000	5,000	5,000	0.0%

Commodity		5610 POLICE - ADMINISTRATION	Unit	Price p/Unit	Sub TTL	FY17	FY18	% Change
238	С	Postage lease of postage meter (60 month lease from December 2012-December 2017) postage costs of all department mailings, including police reports, citizen surveys, UPS packages, Discovery, CALEA mailings, etc.	12	154	1,850 2,400	3,000	4,250	41.7%
241		Printing, Stationary, Forms printing of forms/criminal complaints/CALEA preparations, utilizing the best price available			2,900	2,900	2,900	0.0%
301		Paper for purchase of copier, computer, and miscellaneous paper based on last years usage			2,000	2,000	2,000	0.0%
302		Copier Supplies and Usage copy charge in Communications/copy overage in Admin/supplies based on last years usage			600	600	600	0.0%
303		Other Office Supplies for miscellaneous office supplies, Records folders, labels, binders, files, typewriter ribbons, facsimile cartridges/toner, etc.			6,500	6,500	6,500	0.0%
319		Uniform Purchases for uniform/clothing allowance			600	600	600	0.0%
		Summary Salary and Benefits Operating Budget				244,187 50,932	258,345 52,278	5.8% 2.6%
		Total			-	295,119	310,624	5.3%

Town of Hudson Employee Wage & Benefit Detail Fiscal Year 2018 Budget Department 5610 Police Administration

Employee Name	Employee Title	Annual Wages	Flex	FICA/ Medicare	Pension	Health Insurance	Dental Insurance	Life & Disability Insurance	Total Benefits	Total Wage & Benefits
FULL TIME EMPLOY	TEES									
Kimball, Sherrie Lavoie, Jason	Executive Coordinator Police Chief	\$49,774 \$109,241	\$5,716 \$12,429	\$4,245 \$1,764	\$5,664 \$32,150	\$0 \$0	\$0 \$1,876	\$511 \$851	\$511 \$2,727	\$65,910 \$158,311
	Total Full Time # 101	\$159,016	\$18,145	\$6,009	\$37,814	\$0	\$1,876	\$1,361	\$3,238	\$224,221
OVERTIME Police Administration	Overtime	\$300	\$0	\$23	\$34	\$0	\$0	\$0	\$0	\$357
	Total Overtime # 105	\$300	\$0	\$23	\$34	\$0	\$0	\$0	\$0	\$357
MERIT AWARD										
Police Administration	Merit Award	\$1,500	\$0	\$22	\$441	\$0	\$0	\$0	\$0	\$1,963
	Total Merit Award #156	\$1,500	\$0	\$22	\$441	\$0	\$0	\$0	\$0	\$1,963
EDUCATIONAL INCE	ENTIVE									
Police Administration	Education Incentive	\$24,300	\$0	\$352	\$7,151	\$0	\$0	\$0	\$0	\$31,804
	Total Incentive #157	\$24,300	<u>\$0</u>	\$352	\$7,151	<u>\$0</u>	<u>\$0</u>	<u>\$0</u>	<u>\$0</u>	\$31,804
TOTAL 5610		\$185,116	\$18,145	\$6,406	\$45,441	<u>\$0</u>	\$1,876	\$1,361	\$3,238	\$258,345

Run: 10/14/16 12:01PM		FY1	8 Dept Hea Town of Huds	0			Page: 49 kcarpentier
		1 FY14 Actuals	2 FY15 Actuals	3 FY16 Actuals	4 FY17 Budget	5 FY18 Dept Head Budget	
		As of June 2014 As of June 2015 As of June 2016 As of June 2017		Duugot			
5615 Police - Facility							
01-4210-5615-101-000	Police Facility Salaries FT	42,413.73	43,584.05	46,849.36	42,099.00	43,784.00	
01-4210-5615-102-000	Police Facility, Salaries PT	6,565.00	7,630.00	7,715.00	7,956.00	8,115.00	
01-4210-5615-105-000	Police Facility, Salaries OT	1,240.48	869.52	743.82	900.00	900.00	
01-4210-5615-108-000	Police Facility, Fica	3,350.83	3,669.32	3,854.65	3,898.00	4,039.00	
01-4210-5615-112-000	Police Facility, State Retirement	4,572.36	4,790.70	5,316.04	4,803.00	5,085.00	
01-4210-5615-122-000	Police Facility, Insurance Benefits	19,399.20	22,267.02	22,335.40	23,695.00	17,320.00	
01-4210-5615-206-000	Police Facility, Electricity	37,447.43	29,649.70	39,836.30	35,000.00	35,000.00	
01-4210-5615-207-000	Police Facility, Water and Sewer	3,952.11	3,906.46	3,765.98	4,000.00	4,000.00	
01-4210-5615-208-000	Police Facility, Telephone	54,907.03	55,364.79	50,634.38	58,000.00	61,412.00	
01-4210-5615-210-000	Police Facility, Natural Gas	16,877.91	17,919.59	11,761.02	17,500.00	17,500.00	
01-4210-5615-212-000	Police Facility, Radio Repairs	17,305.61	19,276.26	19,221.91	19,650.00	19,650.00	
01-4210-5615-221-000	Police Facility, Equipment Rental	1,200.60	1,266.60	1,332.60	1,400.00	1,400.00	
01-4210-5615-224-000	Police Facility, Building Maintenance	79,791.47	65,029.27	43,577.29	22,000.00	22,000.00	
01-4210-5615-252-000	Police Facility, Professional Services	10,653.00	11,175.00	11,690.00	13,410.00	12,800.00	
01-4210-5615-319-000	Police Facility, Uniform Purchases	425.78	496.39	344.90	500.00	500.00	
01-4210-5615-322-000	Police Facility, Janitorial Supplies	3,818.76	3,823.95	4,493.96	4,500.00	4,500.00	
01-4210-5615-403-000	Police Facility, Small Equipment	518.98	157.95	504.00	500.00	500.00	
Police - Facility Total		304,440.28	290,876.57	273,976.61	259,811.00	258,505.00	

Commodity		5615 POLICE - FACILITY OPERATIONS	Unit	Price p/Unit	Sub TTL	FY17	FY18	% Change
1XX	С	Salary and Benefits One maintenance employee to maintain police facility, annex and Animal Control facility, and one part time student (\$10.30/hr, 15 hrs/week) to assist with general maintenance and to clean cruisers	Unit	Unit Price	79,243	83,351	79,243	-4.9%
206		Electricity for police facility/training facilities & communication stations based on last years usage, (2008 energy efficient lighting system and chiller in 2012)			35,000	35,000	35,000	0.0%
207		Water and Sewage for police/training facilities; based on last years usage			4,000	4,000	4,000	0.0%
208	С	TelephoneBayring Business linesCOMCAST (Internet - Data Line)Verizon Wireless (Cellular) #781451176Verizon Wireless (Aircards) #681546154FairPoint: business lines (long distance)FairPoint: 889-9090 (Emergency line - includes 889-2309)401-3578 (Data Circuit) School/Trigate/Robinson401-9066 (3FDDA) Gemini - Trigate/West/School401-6446 (Digital) School to Gemini (previous 401-9057)401-2020 (Merrill Hill - Trigate to Constitution)889-0126 (West Road Repeater Alarm)598-8026 (Merrill Hill Tower Alarm)AT&T charges for long distance calls (based on last years usage)AT&T charges for covert cameras at Bensons's Park (2 cameras @ 50.00 each - approx)Statewide to move/swap/add phone lines	12 12 12 12 12 12 12 12 12 12 12 12 12 1	$ \begin{array}{r} 1,150\\ 630\\ 1,100\\ 600\\ 475\\ 153\\ 152\\ 230\\ 305\\ 100\\ 35\\ 36\\ 100 \end{array} $	13,800 7,560 13,200 7,200 5,700 1,836 1,824 2,760 3,660 1,200 420 432 370 1,200 250	58,000	61,412	5.9%
210		Natural Gas for police and training facility based on last years usage			17,500	17,500	17,500	0.0%
212	С	Radio Repairs cost associated with Cybercom maintenance contract (quarterly payments) and for repairs not covered by contract (11 radios no longer covered under warranty)	4	3,663	14,650 5,000	19,650	19,650	0.0%
221		Equipment Rental ADT (Acct #6907315: Trigate Road, Merrill Hill Tower) ADT (Acct #6909025: Old Landfill Road)			780 620	1,400	1,400	0.0%
224		Building Maintenance costs associated with unexpected breakdowns/repairs and basic upkeep to grounds and three buildings based on last years usage			22,000	22,000	22,000	0.0%

Commodity		5615 POLICE - FACILITY OPERATIONS	Unit	Price p/Unit	Sub TTL	FY17	FY18	% Change
252	000000	Other Professional Services/Outside Hire Control Technologies (HVAC control system) (3 year contract) (Expires FY19) Trane (chiller for cooling system) (Expires 3/31/2018) Capitol Fire Protection (fire sprinkler system Inspection/Testing Fee for 2 buildings) Cintas (fire extinguisher inspection/maintenance) Southworth-Milton (preventative maintenance/generator) 3 year agreement (8-1-16/7-31-19) Pelmac Industries (maintenance, licensing & fees on security access system)			3,140 3,806 840 500 620 3,800	13,410	12,806	-4.5%
	-	Department of Labor (annual boiler inspection fee on two boilers)	2	50	100			
319	С	Uniform Purchases for safety shoes (175) and uniform allowance per union contract (325)			500	500	500	0.0%
322		Janitorial Supplies for costs associated with cleaning supplies and paper products for police and training facilities based on last years usage			4,500	4,500	4,500	0.0%
403		Small Equipment miscellaneous tools (replacement)			500	500	500	0.0%
		Summary Salary and Benefits Operating Budget				83,351 176,460	79,243 179,268	-4.9% 1.6%
		Total			-	259,811	258,511	-0.5%

Town of Hudson Employee Wage & Benefit Detail Fiscal Year 2018 Budget Department 5615 Police Facilities

Employee Name	Employee Title	Annual Wages	Flex	FICA/ Medicare	Pension	Health Insurance	Dental Insurance	Life & Disability Insurance	Total Benefits	Total Wage & Benefits
FULL TIME EMPLOY	EES									
Clarke, Daniel	Custodian/Maintenance	\$43,784	\$0	\$3,349	\$4,983	\$15,820	\$1,031	\$469	\$17,320	\$69,436
	Total Full Time # 101	\$43,784	\$0	\$3,349	\$4,983	\$15,820	\$1,031	\$469	\$17,320	\$69,436
PART TIME EMPLOY	EES									
Open Position	Custodian/Maintenance	\$8,115	\$0	\$621	\$0	\$0	\$0	\$0	\$0	\$8,736
	Total Part Time # 102	\$8,115	\$0	\$621	\$0	\$0	\$0	\$0	\$0	\$8,736
TEMPORARY										
Temporary	Custodian/Maintenance	\$0	\$0	\$0	\$0	\$0	\$0	\$0	\$0	\$0
	TotalTemporary # 103	<u>\$0</u>	\$0	\$0	<u>\$0</u>	<u>\$0</u>	<u>\$0</u>	<u>\$0</u>	<u>\$0</u>	<u>\$0</u>
OVERTIME										
Police Facilities	Overtime	\$900	\$0	\$69	\$102	\$0	\$0	\$0	\$0	\$1,071
	Total Overtime # 105	\$900	\$0	\$69	\$102	\$0	\$0	\$0	\$0	\$1,071
TOTAL 5615 Fiscal Year 2018 Budget	:	\$52,799	\$0	\$4,039	\$5,085	\$15,820	\$1,031	\$469	\$17,320	\$79,243

Run: 10/14/16 12:01PM			Page: 50 kcarpentier ReportBudgetMF				
		1 FY14 Actuals	2 FY15 Actuals	3 FY16 Actuals	4 FY17 Budget	5 FY18 Dept Head Budget	
		As of June 2014	As of June 2015	As of June 2016	As of June 2017		
5620 Police - Communication	ons						
01-4210-5620-101-000	Police Commun, Salaries FT	284,608.48	317,890.23	376,107.20	379,213.00	382,983.00	
01-4210-5620-102-000	Police Commun, Salaries PT	36,259.36	23,356.59	33,487.76	17,905.00	17,905.00	
01-4210-5620-105-000	Police Commun, Salaries OT	53,961.90	64,839.96	36,645.38	30,000.00	30,000.00	
01-4210-5620-108-000	Police Commun, Fica	32,274.08	32,658.37	35,384.95	34,848.00	34,937.00	
01-4210-5620-112-000	Police Commun, State Retirement	38,978.18	41,042.82	45,492.09	45,709.00	46,997.00	
01-4210-5620-121-000	Police Commun, Flex Cash Benefits	29,223.14	29,671.31	27,606.02	28,410.00	25,810.00	
01-4210-5620-122-000	Police Commun, Insurance Benefits	84,188.17	80,750.69	89,608.20	87,365.00	96,320.00	
01-4210-5620-202-000	Police Commun, Sm Equipment	3,919.00	3,919.00	0.00	0.00	0.00	
01-4210-5620-221-000	Police Commun, Equipment Rental	5,594.76	5,594.76	1,378.53	5,676.00	5,676.00	
01-4210-5620-319-000	Police Commun, Uniform Purchases	1,099.58	1,715.43	1,729.32	2,000.00	2,000.00	
01-4210-5620-325-000	Police Commun, Equip Repair Parts	1,124.75	1,498.65	1,135.17	1,500.00	1,500.00	
01-4210-5620-403-000	Police Commun, Small Equip	0.00	799.07	670.85	810.00	810.00	
Police - Communications T	otal	571,231.40	603,736.88	649,245.47	633,436.00	644,938.00	

Commodity		5620 POLICE - COMMUNICATIONS	Unit	Price p/Unit	Sub TTL	FY17	FY18	% Change
1XX	С	Salary and Benefits 102 - Salaries, full time 8 @ 40 hours 102 - Salaries, part time for a total of 32 hours a week 105 - Salaries, overtime (approximately 1100 hours)	Unit	Unit Price	634,951	623,450	634,951	1.8%
202		Small Equipment Maintenance			0	0	0	
221		Equipment Rental Dispatch Copier lease (includes 45.00 service agreement) (.009 over 5,000) Copier expires 9/1/15 NH State Police On-line Telecommunication System (SPOTS) terminal fee	12	98 4,500	1,176 4,500	5,676	5,676	0.0%
319	1	Uniform Purchases costs associated with the purchase of uniforms for dispatchers (full time & part time)	I	4,300	2,000	2,000	2,000	0.0%
325		Equipment Repair Parts for costs associated with unexpected repairs not covered by contract based on last years usage			1,500	1,500	1,500	0.0%
403		Small Equipment to replace UPS battery backups holding emergency equipment (large) to replace oldest 3 UPS battery backups holding emergency equipment (small)	2 3	300 70	600 210	810	810	0.0%
		Summary Salary and Benefits Operating Budget				623,450 9,986	634,951 9,986	1.8% 0.0%
		Total			-	633,436	644,937	1.8%

Town of Hudson Employee Wage & Benefit Detail Fiscal Year 2018 Budget Department 5620 Police Communications

Employee Name	Employee Title	Annual Wages	Flex	FICA/ Medicare	Pension	Health Insurance	Dental Insurance	Life & Disability Insurance	Total Benefits	Total Wage & Benefits
Ivanic	The	wages		Wieuleare	1 Clision	Insurance	Insurance	msurance	Denents	& Delicitis
FULL TIME EMPLO	YEES									
Allen, Angela	1 Dispatcher	\$51,220	\$0	\$3,918	\$5,829	\$21,357	\$1,876	\$543	\$23,776	\$84,744
Deploey, Brian	2 Dispatcher	\$51,220	\$12,429	\$4,869	\$5,829	\$0	\$1,876	\$543	\$2,419	\$76,766
Jefferson, Colleen	3 Dispatcher	\$51,220	\$952	\$3,991	\$5,829	\$14,329	\$533	\$543	\$15,404	\$77,396
Lawton, Karen Marie	4 Dispatcher	\$45,024	\$12,429	\$4,395	\$5,124	\$0	\$1,876	\$456	\$2,333	\$69,305
Madi, Sabrina	5 Dispatcher	\$43,030	\$0	\$3,292	\$4,897	\$7,910	\$533	\$435	\$8,878	\$60,097
Mascaro, Katherine	6 Dispatcher	\$43,030	\$0	\$3,292	\$4,897	\$7,910	\$533	\$392	\$8,835	\$60,053
Poole, Heather	7 Dispatcher	\$51,220	\$0	\$3,918	\$5,829	\$9,887	\$533	\$543	\$10,963	\$71,931
Rancourt, Tracey	8 Dispatcher	\$47,018	\$0	\$3,597	\$5,351	\$21,357	\$1,876	\$478	\$23,711	\$79,676
	Total Full Time # 101	\$382,983	\$25,810	\$31,273	\$43,583	\$82,750	\$9,637	\$3,933	\$96,320	\$579,968
PART TIME EMPLO	YEES									
MacDonald, Gladys	9 Dispatcher	\$9,938	\$0	\$760	\$0	\$0	\$0	\$0	\$0	\$10,699
Open Position	10 Dispatcher	\$7,966	\$0	\$609	\$0	\$0	\$0	\$0	\$0	\$8,576
	Total Part Time # 102	\$17,905	\$0	\$1,370	\$0	\$0	\$0	\$0	\$0	\$19,274
OVERTIME										
Police Communications	o Overtime	\$30,000	\$0	\$2,295	\$3,414	\$0	\$0	\$0	\$0	\$35,709
	Total Overtime # 105	\$30,000	<u>\$0</u>	\$2,295	\$3,414	\$0	<u>\$0</u>	\$0	<u>\$0</u>	\$35,709
TOTAL 5620		\$430,887	\$25,810	\$34,937	\$46,997	\$82,750	\$9,637	\$3,933	\$96,320	\$634,951

Run: 10/14/16 12:01PM		FY1	8 Dept Hea Town of Huds	0			Page: 5 kcarpentie ReportBudgetMF
		1 FY14 Actuals	2 FY15 Actuals	3 FY16 Actuals	4 FY17 Budget	5 FY18 Dept Head Budget	
		As of June 2014	As of June 2015	As of June 2016	As of June 2017	Buuger	
5630 Police - Patrol							
01-4210-5630-101-000	Police Patrol, Salaries Full Time	2,858,257.32	2,974,355.21	3,066,206.31	3,147,726.00	3,240,331.00	
01-4210-5630-105-000	Police Patrol, Salaries Overtime	287,804.36	246,719.46	279,603.45	223,800.00	223,800.00	
01-4210-5630-105-015	Police Patrol, Salaries OT Grants	0.00	8,111.52	8,187.12	0.00	0.00	
01-4210-5630-108-000	Police Patrol, Fica	49,002.03	50,599.75	53,598.51	52,261.00	53,515.00	
01-4210-5630-113-000	Police Patrol, Police Retirement	835,935.16	857,629.44	922,831.44	889,408.00	1,019,494.00	
01-4210-5630-121-000	Police Patrol, Flex Cash Benefits	237,676.45	234,737.82	233,408.13	232,687.00	226,558.00	
01-4210-5630-122-000	Police Patrol, Insurance Benefits	427,628.37	497,085.36	482,990.88	513,775.00	481,574.00	
01-4210-5630-204-000	Police Patrol, Large Equip Maint	51,102.97	35,153.65	38,967.52	40,000.00	40,000.00	
01-4210-5630-211-000	Police Patrol, Blood Alcohol Tests	0.00	0.00	0.00	180.00	0.00	
01-4210-5630-254-000	Police Patrol, Towing	160.00	220.00	200.00	440.00	300.00	
01-4210-5630-256-000	Police Patrol, K9 Supplies and Matrls	3,074.75	2,676.80	3,333.55	3,000.00	3,000.00	
01-4210-5630-304-000	Police Patrol, Gasoline	101,529.26	82,639.60	58,923.26	92,000.00	92,000.00	
01-4210-5630-307-000	Police Patrol, Tires	8,528.65	7,742.08	8,494.35	9,300.00	9,300.00	
01-4210-5630-319-000	Police Patrol, Uniform Purchases	31,244.70	24,376.26	71,248.03	27,000.00	27,000.00	
01-4210-5630-325-000	Police Patrol, Equipment Repair Parts	2,149.39	2,862.76	3,634.59	3,900.00	3,900.00	
01-4210-5630-402-000	Police Patrol, Automobiles	159,083.28	227,859.37	162,945.40	130,000.00	130,000.00	
01-4210-5630-403-000	Police Patrol, Small Equipment	12,476.00	5,533.00	1,716.00	0.00	0.00	
01-4210-5630-450-000	Police Patrol, Capital Reserve Fund	24,402.00	24,402.00	24,402.00	4,000.00	0.00	
Police - Patrol Total		5,090,054.69	5,282,704.08	5,420,690.54	5,369,477.00	5,550,772.00	

Commodity		5630 POLICE - SWORN PERSONNEL	Unit	Price p/Unit	Sub TTL	FY17	FY18	% Change
1XX	N	Salary and Benefits 46 Sworn officers (includes Captains, Lieutenants, Sergeants) overtime hours at 4900 Includes 5630-105 (086) overtime for Highway Safety and NH Fish and Game Grants: "Hudson DWI Hunter" "Hudson DWI/DUI Patrols" Hudson "Sobriety Checkpoints" "Hudson Enforcement" (speed) "Operation Safe Commute" "Red Light Running" "Hudson Join the Clique" OHRV Grant	Unit	Unit Price	5,245,271	5,059,658	5,245,271	3.7%
204		Large Equipment Maintenance regular preventative maintenance and repairs to department fleet of vehicles (25) which includes electronic repairs			40,000	40,000	40,000	0.0%
211		Blood Alcohol Tests for alcohol/drug testing on defendants @ approximately \$60 each			0	180	0	-100.0%
254		Towing for costs associated with arrests, accident investigations, abandoned motor vehicles, department vehicles - at \$40 each			300	440	300	-31.8%
256		K-9 Materials and Supplies costs associated with the K-9 Unit			3,000	3,000	3,000	0.0%
304		Gasoline for the purchase of fuel for department vehicles @ 2.50 average per gallon, usage is approximately 37,000 gallons per year, and to cover maintenance costs to pumps			92,000	92,000	92,000	0.0%
307		Tires			9,300	9,300	9,300	0.0%
319		Uniform Purchases 21,600 transferred from Capitol Reserve Fund for bullet proof vests deducted in 2011 budget for purchase of uniforms/quartermaster system including new hires			27,000	27,000	27,000	0.0%
325		Equipment Repair Parts for replacement parts for first aid kits, CPR shields, flares, fire extinguishers, etc. AED batteries Adult pads for AED Child pads for AED	4 8 4	400 50 75	1600 1600 400 300		3,900	0.0%

Commodity	5630 POLICE - SWORN PERSONNEL	Unit	Price p/Unit	Sub TTL	FY17	FY18	% Chang
402	Automobiles				130,000	130,000	0.0%
	purchase/trade-in of police package vehicles using competitive bid process (2014 model year)			130,000			
403	Small Equipment				0	0	0.0%
400	In-cruiser radar units	0		0	Ũ	v	0.070
	AED replacements	0		0			
450	Capital Reserves				4,000	0	-100.09
	Bullet Proof Vests			0			
	Duty Weapons			0			
	Summary						
	Salary and Benefits				5,059,658	5,245,271	3.7%
	Operating Budget				309,820	305,500	-1.4%
	Total			-	5,369,478	5,550,771	3.4%

Town of Hudson Employee Wage & Benefit Detail Fiscal Year 2018 Budget Department 5630 Police Sworn Personnel

Employee Name		Employee Title	Annual Wages	Flex	FICA/ Medicare	Pension	Health Insurance	Dental Insurance	Life & Disability Insurance	Total Benefits	Total Wage & Benefits
FULL TIME EMPLO	YEES										
Avery, Cassandra	1 Mas	ter Patrol Officer	\$67,142	\$0	\$974	\$19,760	\$21,357	\$1,876	\$647	\$23,880	\$111,756
Avery, William	2 Capt	ain	\$99,312	\$13,367	\$1,634	\$29,228	\$0	\$0	\$801	\$801	\$144,341
Bianchi, David	3 Lieu	tenant	\$92,031	\$0	\$1,334	\$27,085	\$21,357	\$1,876	\$746	\$23,979	\$144,429
Blazon, Matthew	4 Patro	ol Officer	\$56,549	\$0	\$820	\$16,642	\$7,910	\$533	\$570	\$9,013	\$83,024
Broderick, Patrick	5 Mas	ter Patrol Officer	\$67,142	\$12,945	\$1,161	\$19,760	\$0	\$0	\$647	\$647	\$101,655
Cayot, David	6 Serg	eant	\$74,277	\$13,367	\$1,271	\$21,860	\$0	\$0	\$683	\$683	\$111,457
Cloutier, Ronald	7 Patro	ol Officer	\$59,011	\$13,367	\$1,049	\$17,367	\$0	\$0	\$581	\$581	\$91,376
Conley, Daniel	8 Serg	eant	\$74,277	\$12,945	\$1,265	\$21,860	\$0	\$0	\$667	\$667	\$111,013
Connor, James	9 Mas	ter Patrol Officer	\$69,725	\$2,218	\$1,043	\$20,520	\$13,122	\$533	\$647	\$14,302	\$107,808
Corey, Michael	10 Patro	ol Officer	\$59,011	\$0	\$856	\$17,367	\$21,357	\$1,876	\$573	\$23,806	\$101,040
Cummings, Allison	11 Mas	ter Patrol Officer	\$67,142	\$0	\$974	\$19,760	\$9,700	\$533	\$835	\$11,067	\$98,943
Davis, Michael	12 Serg	eant	\$77,134	\$0	\$1,118	\$22,700	\$21,357	\$1,876	\$667	\$23,900	\$124,853
Deng, Pharith	13 Mas	ter Patrol Officer	\$69,725	\$13,367	\$1,205	\$20,520	\$0	\$0	\$647	\$647	\$105,464
DiNapoli, Kevin	14 Capt	ain	\$96,658	\$12,429	\$1,582	\$28,446	\$0	\$1,876	\$770	\$2,647	\$141,761
Dionne, Tad	15 Lieu	tenant	\$86,616	\$0	\$1,256	\$25,491	\$21,357	\$1,876	\$705	\$23,938	\$137,301
Dolan, Daniel	16 Mas	ter Patrol Officer	\$69,725	\$5,200	\$1,086	\$20,520	\$0	\$1,876	\$647	\$2,523	\$99,054
Donahue, Daniel	17 Patro	ol Officer	\$59,011	\$0	\$856	\$17,367	\$21,357	\$1,031	\$581	\$22,970	\$100,204
Downey, Jason	18 Mas	ter Patrol Officer	\$67,142	\$12,429	\$1,154	\$19,760	\$0	\$1,876	\$647	\$2,523	\$103,008
Dyac, Charles	19 Lieu	tenant	\$92,031	\$0	\$1,334	\$27,085	\$21,357	\$1,876	\$746	\$23,979	\$144,429
Flynn, Matthew	20 Patro	ol Officer	\$59,011	\$2,600	\$893	\$17,367	\$0	\$533	\$570	\$1,103	\$80,975
Genovese, Bryan	21 Patro	ol Officer	\$59,011	\$0	\$856	\$17,367	\$9,887	\$533	\$581	\$11,002	\$88,236
Glowacki, Nathan	22 Patro	ol Officer	\$59,011	\$2,053	\$885	\$17,367	\$13,122	\$533	\$581	\$14,237	\$93,553
Gosselin, Michael	23 Serg	eant	\$77,134	\$13,367	\$1,312	\$22,700	\$0	\$0	\$683	\$683	\$115,196
Keller, Matthew		ter Patrol Officer	\$67,142	\$12,429	\$1,154	\$19,760	\$0	\$1,876	\$647	\$2,523	\$103,008
Kew, William	25 Patro	ol Officer	\$67,142	\$5,200	\$1,049	\$19,760	\$0	\$1,031	\$647	\$1,678	\$94,830
Lamarche, Roger	26 Mas	ter Patrol Officer	\$69,725	\$0	\$1,011	\$20,520	\$15,820	\$1,031	\$647	\$17,498	\$108,754
Lambert, Cody	27 Patro	ol Officer	\$56,549	\$2,866	\$862	\$16,642	\$0	\$0	\$570	\$570	\$77,489
Lischinsky, Adam	28 Mas	ter Patrol Officer	\$69,725	\$0	\$1,011	\$20,520	\$21,357	\$1,876	\$647	\$23,880	\$115,136
Lloyd, Derek	29 Mas	ter Patrol Officer	\$69,725	\$5,200	\$1,086	\$20,520	\$0	\$1,031	\$647	\$1,678	\$98,209
Lucontoni, Jason	30 Lieu	tenant	\$85,308	\$13,367	\$1,431	\$25,106	\$0	\$0	\$705	\$705	\$125,918
MacDonald, Scott	31 Mas	ter Patrol Officer	\$69,725	\$0	\$1,011	\$20,520	\$21,357	\$1,876	\$647	\$23,880	\$115,136

Town of Hudson Employee Wage & Benefit Detail Fiscal Year 2018 Budget Department 5630 Police Sworn Personnel

Employee Name		Employee Title	Annual Wages	Flex	FICA/ Medicare	Pension	Health Insurance	Dental Insurance	Life & Disability Insurance	Total Benefits	Total Wage & Benefits
Marcotte, Alan	32	Master Patrol Officer	\$67,142	\$12,429	\$1,154	\$19,760	\$0	\$1,876	\$647	\$2,523	\$103,008
McElhinney, Steven	33	Master Patrol Officer	\$69,725	\$12,945	\$1,199	\$20,520	\$0	\$0	\$637	\$637	\$105,025
McStravick, Patrick	34	Master Patrol Officer	\$69,725	\$0	\$1,011	\$20,520	\$15,820	\$1,031	\$647	\$17,498	\$108,754
Megowen, Rachelle	35	Master Patrol Officer	\$67,142	\$13,367	\$1,167	\$19,760	\$0	\$0	\$647	\$647	\$102,084
Merrill, Tyler	36	Patrol Officer	\$51,602	\$2,866	\$790	\$15,187	\$0	\$0	\$518	\$518	\$70,963
Mirabella, John	37	Master Patrol Officer	\$67,142	\$0	\$974	\$19,760	\$9,887	\$533	\$647	\$11,067	\$98,943
Morgan, Brian	38	Patrol Officer	\$67,142	\$0	\$974	\$19,760	\$21,357	\$1,876	\$647	\$23,880	\$111,756
Morin, Taylor	39	Patrol Officer	\$51,602	\$0	\$748	\$15,187	\$7,910	\$533	\$518	\$8,961	\$76,498
Morrissey, Patrick	40	Patrol Officer	\$65,261	\$0	\$946	\$19,206	\$9,887	\$533	\$581	\$11,002	\$96,415
Morton, Colby	41	Patrol Officer	\$65,261	\$0	\$946	\$19,206	\$14,329	\$533	\$581	\$15,443	\$100,856
Niven, Michael	42	Sergeant	\$77,134	\$13,367	\$1,312	\$22,700	\$0	\$0	\$683	\$683	\$115,196
Riley, Kevin	43	Master Patrol Officer	\$67,142	\$0	\$974	\$19,760	\$15,820	\$1,031	\$647	\$17,498	\$105,374
Scotti, Thomas	44	Sergeant	\$74,277	\$0	\$1,077	\$21,860	\$21,357	\$1,876	\$667	\$23,900	\$121,114
Toney, Tyler	45	Patrol Officer	\$56,549	\$0	\$820	\$16,642	\$21,357	\$1,876	\$570	\$23,804	\$97,815
Topper, Matthew	46	Patrol Officer	\$59,011	\$0	\$856	\$17,367	\$9,887	\$533	\$581	\$11,002	\$88,236
Valcourt, Andrew	47	Patrol Officer	\$51,602	\$2,866	\$790	\$15,187	\$0	\$0	\$518	\$518	\$70,963
		Total Full Time # 101	\$3,240,331	\$226,558	\$50,270	\$953,629	\$409,386	\$42,072	\$30,117	\$481,574	\$4,952,361
OVERTIME											
Police Patrol		Overtime	\$223,800	\$0	\$3,245	\$65,864	\$0	\$0	\$0	\$0	\$292,909
		Total Overtime # 105	\$223,800	\$0	\$3,245	\$65,864	\$0	\$0	\$0	\$0	\$292,909
TOTAL 5630			\$3,464,131	\$226,558	\$53,515	\$1,019,494	\$409,386	\$42,072	\$30,117	\$481,574	\$5,245,271

Run: 10/14/16 12:01PM	FY18 Dept Head Budget Town of Hudson, NH							
		1 2 FY14 FY15 Actuals Actuals		3 FY16 Actuals	4 FY17 Budget	5 FY18 Dept Head Budget		
		As of June 2014	As of June 2015	As of June 2016	As of June 2017	Dudget		
5640 Police - Investigations	5							
01-4210-5640-202-000	Police Investig, Small Equip Maint	218.00	840.00	0.00	200.00	200.00		
01-4210-5640-240-000	Police Investig - Undercover Oper	250.00	250.00	250.00	250.00	250.00		
01-4210-5640-252-000	Police Investig, Prof. Services	1,437.42	1,583.45	2,562.75	2,000.00	2,570.00		
01-4210-5640-318-000	Police Investig, Film	348.80	315.58	174.97	350.00	350.00		
01-4210-5640-319-000	Police Investig, Uniform Purchases	3,367.67	2,553.35	3,284.82	3,600.00	3,600.00		
01-4210-5640-325-000	Police Investig,Equip Repair/Parts	2,960.45	2,193.98	2,256.58	2,800.00	2,800.00		
01-4210-5640-403-000	Police Investig, Small Equip	0.00	0.00	0.00	0.00	4,900.00		
Police - Investigations Tota	1	8,582.34	7,736.36	8,529.12	9,200.00	14,670.00		

Commodity	5640 POLICE - INVESTIGATIONS	Unit	Price p/Unit	Sub TTL	FY17	FY18	% Change
		Unit	Unit Price				
202	Small Equipment Maintenance				200	200	0.0%
	for costs associated with repairs to crime scene equipment			200			
226	Film Developing				0	0	0.0%
	based on last years usage (transferred to 5640-325)						
240	Undercover Operations				250	250	0.0%
	for informant funds, car rentals, under cover operations			250			
252	Other Professional Services/Outside Hire				2,000	2,570	28.5%
	for on-line subscription to identify people, partial numbers			1,400	,	,	
	ISP account for Internet Investigations (\$85.00 per month) (Comcast #0191479)			1,020			
	Drug Burns			150			
318	Film				350	350	0.0%
	for purchasing film needed for investigations, motor vehicle collisions; and			350			
	to purchase batteries for electronic equipment/battery operated equipment						
319	Uniform Purchases				3,600	3,600	0.0%
	C uniforms/clothing allowance per union contract	6	600	3,600		-	
325	Equipment Repair Parts				2,800	2,800	0.0%
525	Lifters/powder/evidence bags/crime scene processing equip/safety suits & narcotic kits			2,800	2,000	2,000	0.078
				,			
403	Small Equipment polygraph equipment to include laptop computer			4900	0	4,900	0.0%
	cell phone recovery system			4900			
	video enhancement			0			
	Summary						
	Operating Budget				9,200	14,670	59.5%
	Total			-	9,200	14,670	59.5%

Run: 10/14/16 12:01PM		FY18 Dept Head Budget Town of Hudson, NH								
		1 FY14 Actuals	2 FY15 Actuals	3 FY16 Actuals	4 FY17 Budget	5 FY18 Dept Head Budget				
		As of June 2014	As of June 2015	As of June 2016	As of June 2017					
5650 Police - Animal Contro	ol									
01-4414-5650-101-000	Police Animal Cntrl , Salaries FT	48,176.42	45,367.36	47,653.67	46,758.00	48,647.00				
01-4414-5650-102-000	Police Animal Cntrl, Salaries PT	18,544.39	540.00	12,195.00	20,074.00	20,475.00				
01-4414-5650-105-000	Police Animal Cntrl, Salaries OT	1,296.19	4,637.75	1,337.58	1,200.00	1,200.00				
01-4414-5650-108-000	Police Animal Cntrl, Fica	5,203.38	3,652.28	4,414.83	5,204.00	5,380.00				
01-4414-5650-112-000	Police Animal Cntrl, State Retirement	5,319.24	5,439.22	5,469.83	5,357.00	5,673.00				
01-4414-5650-122-000	Police Animal Cntrl, Insurnace Benefits	10,261.08	10,286.43	16,757.78	17,363.00	17,373.00				
01-4414-5650-203-000	Police Animal Cntrl, Small Equip Repai	285.96	197.11	148.00	250.00	250.00				
01-4414-5650-206-000	Police Animal Cntrl, Electricity	1,136.75	1,129.85	2,266.07	1,500.00	1,500.00				
01-4414-5650-207-000	Police Animal Cntrl, Water & Sewer	290.93	822.23	1,018.23	630.00	630.00				
01-4414-5650-210-000	Police Animal Cntrl, Natural Gas	1,918.51	1,198.68	1,358.40	2,000.00	2,000.00				
01-4414-5650-245-000	Police Animal Cntrl, Veterinary Service	1,606.66	1,207.94	2,363.97	2,500.00	2,500.00				
01-4414-5650-252-000	Police Animal Cntrl, Prof.Services	1,857.71	976.04	953.36	1,150.00	1,150.00				
01-4414-5650-303-000	Police Animal Cntrl, Office Supplies	771.88	314.58	201.59	300.00	300.00				
01-4414-5650-319-000	Police Animal Cntrl, Uniform Purchases	964.83	668.90	730.86	900.00	900.00				
01-4414-5650-322-000	Police Animal Cntrl , Janitorial Supplies	613.99	184.46	486.00	500.00	500.00				
Police - Animal Control Tot	al	98,247.92	76,622.83	97,355.17	105,686.00	108,478.00				

Commodity		5650 POLICE - ANIMAL CONTROL	Unit	Price p/Unit Sub TTL	FY17	FY18	% Change
1XX	С	Salary and Benefits One Animal Control Supervisor and one part time employee (1,248 hours @ 15.50) overtime for emergency call outs,etc.	Unit	Unit Price 98,747	95,955	98,747	2.9%
203		Small Equipment Repairs for costs associated with repairs to and replacement of equipment		250	250	250	0.0%
206		Electricity for costs associated with Animal Control facility based on last years usage		1,500	1,500	1,500	0.0%
207		Water and Sewage for Animal Control facility based on last years usage		630	630	630	0.0%
210		Natural Gas for Animal Control facility based on last years usage		2,000	2,000	2,000	0.0%
245		Veterinary Services costs associated with medical care for animals, rabies and euthanization		2,500	2,500	2,500	0.0%
252	С	Other Professional Services/Outside Hire for purchases of animal food and other supplies shelter license costs associated with blood work/titres/vaccines		600 350 200	1,150	1,150	0.0%
303		Other Office Supplies for miscellaneous office supplies for Animal Control facility		300	300	300	0.0%
319	С	Uniform Purchases uniform allowance for Animal Control Supervisor and Officer		900	900	900	0.0%
322		Janitorial Supplies for costs associated with cleaning supplies and paper products for Animal Control facility		500	500	500	0.0%
		Summary Salary and Benefits Operating Budget			95,955 9,730	98,747 9,730	2.9% 0.0%
		Total		-	105,685	108,477	2.6%

Town of Hudson Employee Wage & Benefit Detail Fiscal Year 2018 Budget Department 5650 Animal Control

Employee Name	Employee Title	Annual Wages	Flex	FICA/ Medicare	Pension	Health Insurance	Dental Insurance	Life & Disability Insurance	Total Benefits	Total Wage & Benefits
FULL TIME EMPLO	YEES									
McMillan, Jana	Animal Control Officer	\$48,647	\$0	\$3,721	\$5,536	\$15,820	\$1,031	\$521	\$17,373	\$75,277
	Total Full Time # 101	\$48,647	\$0	\$3,721	\$5,536	\$15,820	\$1,031	\$521	\$17,373	\$75,277
PART TIME EMPLO	OYEES									
Claydon, John	Animal Control	\$20,475	\$0	\$1,566	\$0	\$0	\$0	\$0	\$0	\$22,041
	Total Part Time # 102	\$20,475	<u>\$0</u>	\$1,566	<u>\$0</u>	<u> </u>	<u>\$0</u>	<u>\$0</u>	<u>\$0</u>	\$22,041
OVERTIME										
Animal Control	Overtime	\$1,200	\$0	\$92	\$137	\$0	\$0	\$0	\$0	\$1,428
	Total Overtime # 105	\$1,200	\$0	\$92	\$137	<u>\$0</u>	<u>\$0</u>	<u>\$0</u>	\$0	\$1,428
TOTAL 5650		\$70,322	\$0	\$5,380	\$5,673	\$15,820	\$1,031	\$521	\$17,373	\$98,747

Run: 10/14/16 12:01PM		Page: 54 kcarpentier ReportBudgetMF					
		12345FY14FY15FY16FY17FY18ActualsActualsActualsBudgetDept HeadBudgetBudgetBudgetBudget					
		As of June 2014	As of June 2015	As of June 2016	As of June 2017	5	
5660 Police - Information S	ervices						
01-4210-5660-101-000	Police Info.Systems, Salaries FT	147,243.24	151,071.98	158,028.05	159,311.00	162,906.00	
01-4210-5660-105-000	Police Info.Systems, Salaries OT	1,742.66	1,751.22	169.60	4,200.00	4,200.00	
01-4210-5660-108-000	Police Info.Systems, Fica	14,128.69	14,501.61	15,077.19	15,292.00	15,567.00	
01-4210-5660-112-000	Police Info,Systems, State Retirement	16,045.63	16,470.61	17,775.73	18,264.00	19,017.00	
01-4210-5660-121-000	Police Info,Systems, Flex Cash Bnfts	35,587.35	36,389.60	37,089.40	36,389.00	36,389.00	
01-4210-5660-122-000	Police Info.Systems, Ins. Benefits	3,920.52	4,024.13	4,034.13	3,538.00	3,578.00	
01-4210-5660-319-000	Police Info Services, Uniforms	19.88	188.61	170.00	200.00	200.00	
Police - Information Service	es Total	218,687.97	224,397.76	232,344.10	237,194.00	241,857.00	

Commodity		5660 POLICE - RECORDS DIVISION AND INFORMATION SERVICES	Unit	Price p/Unit	Sub TTL	FY17	FY18	% Change
1XX	С	Salary and Benefits Two Records/Communications Manager and one Records Clerks w/OT	Unit	Unit Price	241,657	236,995	241,657	2.0%
202	Т	Small Equipment Maintenance Transferred to 5677			0	0	0	0.0%
303	Т	Other Office Supplies Transferred to 5677			0	0	0	0.0%
319		Uniform Purchases for Records Clerks			200	200	200	0.0%
325	Т	Equipment Repair Parts Transferred to 5677			0	0	0	0.0%
411	т	New Computers Transferred to 5677			0	0	0	0.0%
412	т	Computer Software Transferred to 5677			0	0	0	0.0%
450	т	Capital Reserve/Trust Funds Transferred to 5677			0	0	0	0.0%
		Summary Salary and Benefits Operating Budget				236,995 200	241,657 200	2.0% 0.0%
		Total			-	237,195	241,857	2.0%

Town of Hudson Employee Wage & Benefit Detail Fiscal Year 2018 Budget Department 5660 Police Information Services

Employee Name	Employee Title	Annual Wages	Flex	FICA/ Medicare	Pension	Health Insurance	Dental Insurance	Life & Disability Insurance	Total Benefits	Total Wage & Benefits
FULL TIME EMPLO	DYEES									
Iskra, Jamie Kirkwood, Debra Vachon, Michelle	Information Manager Records Clerk Records Clerk	\$63,523 \$49,691 \$49,691	\$10,593 \$12,429 \$13,367	\$5,670 \$4,752 \$4,824	\$7,229 \$5,655 \$5,655	\$0 \$0 \$0	\$0 \$1,876 \$0	\$616 \$543 \$543	\$616 \$2,419 \$543	\$87,632 \$74,947 \$74,080
	Total Full Time # 101	\$162,906	\$36,389	\$15,246	\$18,539	\$0	\$1,876	\$1,702	\$3,578	\$236,658
OVERTIME										
Police Information Ser	vices Overtime	\$4,200	\$0	\$321	\$478	\$0	\$0	\$0	\$0	\$4,999
	Total Overtime # 105	\$4,200	<u>\$0</u>	\$321	\$478	<u>\$0</u>	<u>\$0</u>	<u>\$0</u>	\$0	\$4,999
TOTAL 5660		\$167,106	\$36,389	\$15,567	\$19,017	\$0	\$1,876	\$1,702	\$3,578	\$241,657

Run: 10/14/16 12:01PM			Page: 5 kcarpentie				
		12FY14FY15ActualsActuals	FY15	3 FY16 Actuals	4 FY17 Budget	5 FY18 Dept Head Budget	ReportBudgetMF
		As of June 2014	As of June 2015	As of June 2016	As of June 2017	Daagot	
5671 Police - Support Serv	ices						
01-4210-5671-237-000	Police Support Serv.Training	36,389.94	33,284.81	36,756.79	40,000.00	40,000.00	
01-4210-5671-244-000	Police Support Serv. Medical Exams	2,508.45	1,433.40	1,229.40	1,500.00	1,500.00	
01-4210-5671-246-000	Police Support Serv. Psychological Srv	2,715.00	1,600.00	1,600.00	1,500.00	1,500.00	
01-4210-5671-252-000	Police Support Serv. Outside Hire	282.60	1,725.55	2,446.15	2,000.00	2,000.00	
01-4210-5671-303-000	Police Support Serv. Other Office Supp	3,718.12	5,535.53	4,163.70	5,000.00	5,000.00	
01-4210-5671-319-000	Police Support Serv. Uniform Purchase	2,937.90	1,789.82	3,097.58	3,100.00	3,100.00	
01-4210-5671-320-000	Police Support Serv. Ammunition	37,701.44	15,303.29	25,393.52	22,300.00	22,300.00	
01-4210-5671-403-000	Police Support Serv. Small Equip.	0.00	4,251.76	3,512.59	4,475.00	4,475.00	
Police - Support Services 1	otal	86,253.45	64,924.16	78,199.73	79,875.00	79,875.00	

Commodity	5671 POLICE - SUPPORT SERVICES	Unit	Price p/Unit	Sub TTL	FY17	FY18	% Change
		Unit	Unit Price				
237	Training				40,000	40,000	0.0%
20.	costs associated with training 62 F/T and 8 P/T employees			35,000	-0,000	40,000	0.070
	Special Operations Unit (SOU)			5,000			
				-,			
244	Medical Exams				1,500	1,500	0.0%
	new employee pre-hire exam	3	500	1,500			
							o oo/
246	Psychological Services	0	500	4 500	1,500	1,500	0.0%
	costs associated with recruitment (new hires)	3	500	1,500			
252	Other Professional Services/Outside Hire				2,000	2,000	0.0%
	for costs associated with entrance exams			500	_,	_,	0.070
	promotional exams			450			
	Hepatitis B Vaccine (series of three shots)	3	300	900			
	polygraph materials	3	30	90			
	credit files	3	20	60			
303	Other Office Supplies				5,000	5,000	0.0%
	for the purchase of miscellaneous items needed for Crime Watch and other						
	Community Policing related programs			5000			
319	Uniform Purchases				2 4 0 0	3,100	0.0%
319	C 1 Captain (600) 1 Sergeant, 3 School Resource Officers and 1 Officer (500) per contract			3,100	3,100	3,100	0.0%
				3,100			
320	Ammunition				22,300	22,300	0.0%
	Duty Ammo			1,500	,	,	
	Training Ammo			18,200			
	Taser Training Cartridges			2,000			
	Cleaning equipment/targets/replacement parts			600			
							0.00/
403	Small Equipment			0.477	4,475	4,475	0.0%
	Spare Taser's for backup purposes	3	825	2,475			
	simunition rounds and related training supplies			2,000			
	Summary						
	Operating Budget				79,875	79,875	0.0%
					70.075	70.075	0.00/
	Total			-	79,875	79,875	0.0%

Run: 10/14/16 12:01PM		FY1	Page: 56 kcarpentier ReportBudgetMF				
		1 FY14 Actuals	2 FY15 Actuals	3 FY16 Actuals	4 FY17 Budget	5 FY18 Dept Head Budget	
		As of June 2014	As of June 2015	As of June 2016	As of June 2017	200901	
5672 Police - Crossing Gua	ards						
01-4210-5672-102-000	Police Crossing Grds, Salaries PT	52,103.26	51,279.75	49,865.63	50,490.00	50,490.00	
01-4210-5672-108-000	Police Crossing Grds, Fica	3,986.67	3,923.61	3,815.21	3,862.00	3,862.00	
01-4210-5672-319-000	Police Crossing Grds, Uniform Purchas	156.95	692.13	263.40	1,000.00	1,000.00	
Police - Crossing Guards 1	otal	56,246.88	55,895.49	53,944.24	55,352.00	55,352.00	

Commodity	5672 POLICE - CROSSING GUARDS	Unit	Price p/Unit	Sub TTL	FY17	FY18	% Change
1XX	Salary and Benefits 10 School Crossing Guards @ 13.50 (10 hours/week) 180 school days & training	Unit	Unit Price	54,352	54,352	54,352	0.0%
319	Uniform Purchases for the replacement of vests/signs/supplies			1,000	1,000	1,000	0.0%
	Summary						
	Salary and Benefits Operating Budget				54,352 1,000	54,352 1,000	0.0% 0.0%
	Total			-	55,352	55,352	0.0%

Town of Hudson Employee Wage & Benefit Detail Fiscal Year 2018 Budget Department 5672 Police Crossing Guards

Employee Name	Employee Title	Annual Wages	Flex	FICA/ Medicare	Pension	Health Insurance	Dental Insurance	Life & Disability Insurance	Total Benefits	Total Wage & Benefits
PART TIME EMPLO	DYEES									
Crossing Guard	#1	\$5,049	\$0	\$386	\$0	\$0	\$0	\$0	\$0	\$5,435
Crossing Guard	#2	\$5,049	\$0	\$386	\$0	\$0	\$0	\$0	\$0	\$5,435
Crossing Guard	#3	\$5,049	\$0	\$386	\$0	\$0	\$0	\$0	\$0	\$5,435
Crossing Guard	#4	\$5,049	\$0	\$386	\$0	\$0	\$0	\$0	\$0	\$5,435
Crossing Guard	#5	\$5,049	\$0	\$386	\$0	\$0	\$0	\$0	\$0	\$5,435
Crossing Guard	#6	\$5,049	\$0	\$386	\$0	\$0	\$0	\$0	\$0	\$5,435
Crossing Guard	#7	\$5,049	\$0	\$386	\$0	\$0	\$0	\$0	\$0	\$5,435
Crossing Guard	#8	\$5,049	\$0	\$386	\$0	\$0	\$0	\$0	\$0	\$5,435
Crossing Guard	#9	\$5,049	\$0	\$386	\$0	\$0	\$0	\$0	\$0	\$5,435
Crossing Guard	#10	\$5,049	\$0	\$386	\$0	\$0	\$0	\$0	\$0	\$5,435
	Total Part Time # 102	\$50,490	<u>\$0</u>	\$3,862	\$0	<u>\$0</u>	<u>\$0</u>	<u>\$0</u>	\$0	\$54,352
TOTAL 5672		\$50,490	\$0	\$3,862	\$0	\$0	\$0	\$0	\$0	\$54,352

Run: 10/14/16 12:01PM			Page: 57 kcarpentier ReportBudgetMF				
		1 FY14 Actuals	2 FY15 Actuals	3 FY16 Actuals	4 FY17 Budget	5 FY18 Dept Head Budget	
		As of June 2014	As of June 2015	As of June 2016	As of June 2017		
5673 Police - Prosecutor							
01-4210-5673-101-000	Police Prosecutor, Salarie FT	114,801.17	115,825.18	109,509.07	127,107.00	175,989.00	
01-4210-5673-102-000	Police Prosecutor, Salaries PT	44,128.69	60,618.30	52,682.41	63,631.00	29,284.00	
01-4210-5673-105-000	Police Prosecutor, Salaries OT	250.52	0.00	1,146.48	800.00	800.00	
01-4210-5673-108-000	Police Prosecutor, Fica	14,161.69	15,317.67	14,107.18	16,554.00	18,103.00	
01-4210-5673-112-000	Police Prosecutor, State Retirement	12,193.94	12,661.94	12,143.32	14,287.00	20,119.00	
01-4210-5673-121-000	Police Prosecutor, Flex Cash Benefits	24,287.08	24,858.08	21,511.80	24,858.00	30,574.00	
01-4210-5673-122-000	Police Prosecutor, Insurance Benefits	4,952.63	8,320.19	7,917.84	4,966.00	5,448.00	
01-4210-5673-215-000	Police Prosecutor, Publications	2,914.08	3,434.18	2,118.08	2,500.00	2,624.00	
01-4210-5673-319-000	Police Prosecutor, Uniform Purchases	615.95	599.78	599.00	600.00	600.00	
Police - Prosecutor Total		218,305.75	241,635.32	221,735.18	255,303.00	283,541.00	

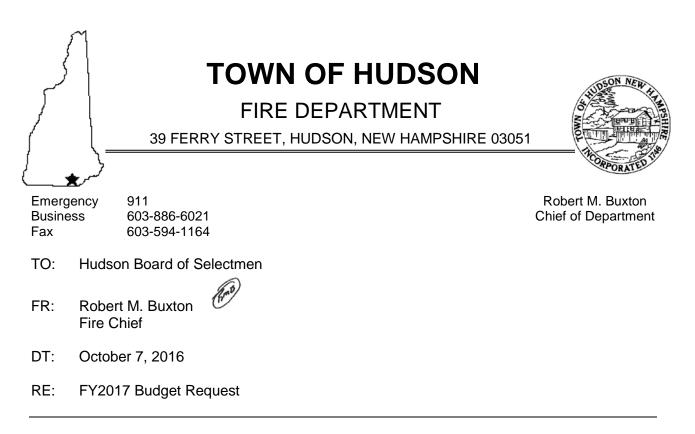
Commodity		5673 POLICE - PROSECUTOR	Unit	Price p/Unit	Sub TTL	FY17	FY18	% Change
1XX	С	Salary and Benefits 1 civilian Prosecutor, 1 Clerk, 1 P/T Clerk and 1 P/T Victim Witness Advocate	Unit	Unit Price	280,317	252,204	280,317	11.1%
215		Publications LexisNexis RSA's on-line Rules of Evidence Juvenile Laws Motor Vehicle and Criminal Code books	12	152	1,824 250 310 240	2,500	2,624	5.0%
319	С	Uniform Purchases for the purchase of uniforms per contract - one officer			600	600	600	0.0%
		Summary Salary and Benefits Operating Budget				252,204 3,100	280,317 3,224	11.1% 4.0%
		Total			-	255,304	283,541	11.1%

Town of Hudson Employee Wage & Benefit Detail Fiscal Year 2018 Budget Department 5673 Police Prosecutor

Employee Name	Employee Title	Annual Wages	Flex	FICA/ Medicare	Pension	Health Insurance	Dental Insurance	Life & Disability Insurance	Total Benefits	Total Wage & Benefits
FULL TIME EMPLO	OYEES									
Carney, Tracy Cloutier, Jeri	Legal Clerk Victim Witness Advocate	\$49,691 \$42,890	\$12,429 \$5,716	\$4,752 \$3,718	\$5,655 \$4,881	\$0 \$0	\$1,876 \$0	\$543 \$447	\$2,419 \$447	\$74,947 \$57,652
Tessier, Joseph	Police Prosecutor Total Full Time # 101	\$83,408 \$175,989	\$12,429 \$30,574	\$7,332 \$15,802	\$9,492 \$20,028	\$0 \$0	\$1,876 \$3,753	\$705 \$1,696	\$2,582 \$5,448	\$115,242 \$247,840
PART TIME EMPLO	OYEES									
Hewitt, Leiane	Legal Aide	\$29,284	\$0	\$2,240	\$0	\$0	\$0	\$0	\$0	\$31,524
	Total Part Time # 102	\$29,284	\$0	\$2,240	\$0	\$0	\$0	\$0	\$0	\$31,524
OVERTIME										
Police Prosecutor	Overtime	\$800	\$0	\$61	\$91	\$0	\$0	\$0	\$0	\$952
	Total Overtime # 105	\$800	<u>\$0</u>	\$61	<u>\$91</u>	\$0	<u>\$0</u>	\$0	<u>\$0</u>	\$952
TOTAL 5673		\$206,073	\$30,574	\$18,103	\$20,119	<u>\$0</u>	\$3,753	\$1,696	\$5,448	\$280,317

Run: 10/14/16 12:01PM		Page: 58 kcarpentier _{ReportBudgettMF}					
		1 FY14 Actuals	2 FY15 Actuals	3 FY16 Actuals	4 FY17 Budget	5 FY18 Dept Head Budget	
		As of June 2014	As of June 2015	As of June 2016	As of June 2017	Dudget	
5677 IT - Police							
01-4210-5677-202-000	IT - Police Small Equipment Mtce.	0.00	120.00	120.00	0.00	0.00	
01-4210-5677-204-000	IT - Police Large Equipment Mtce.	8,854.24	3,420.95	2,536.68	8,800.00	6,210.00	
01-4210-5677-269-000	IT - Police Software Mtce	25,448.02	34,188.14	27,031.78	36,065.00	35,065.00	
01-4210-5677-303-000	IT - Police Other Office Supplies	7,821.82	5,291.35	8,899.78	6,180.00	8,000.00	
01-4210-5677-325-000	IT - Police Equipment Repair Parts	2,265.70	1,078.32	7,543.20	1,500.00	4,800.00	
01-4210-5677-403-000	IT - Police Small Equipment	6,327.82	1,318.64	311.94	0.00	0.00	
01-4210-5677-411-000	IT - Police, Computer Equipment	19,245.69	16,370.34	26,378.20	27,500.00	25,970.00	
01-4210-5677-450-000	IT - Police Cap Res Fund	5,000.00	5,000.00	5,000.00	5,000.00	5,000.00	
IT - Police Total		74,963.29	66,787.74	77,821.58	85,045.00	85,045.00	

Cmdty		5677 Police IT	Unit	Price p/Uni	Sub TTL	FY17	FY18	% Change
204	с	Large Equipment/Hardware Maintenance Maintenance on crucial police systems	4	6 210	6 210	8,800	6,210	-29.4%
				6,210	6,210			
269		Software Maintenance				36,065	35,065	-2.8%
	С	For all IMC modules maint/R&D: CAD and RMS/Investigation software,						
		9-1-1 interface maintenance; AFIS print interface; Pervasive/Map;						
		MDT Support; Admin/Quest; ddf, Mobile	1	17,000	17,000			
	C	Radio IP (VPN for cruiser laptops);	1	1,696	1,696			
	C	Crim Investigation-forensic analysis maint. (Access Data)	1	1,124	1,124			
	C	Anti-Virus subscription	1	3,900	3,900			
	C C	Symantec Backup Exec w/Active Dir VMWare for virtualized servers	1	420 3,800	420 3,800			
	C	Power DMS - CALEA Standards Manual software maintenance	1	2,175	2,175			
	c	Software for CDR (Crash Data Retrieval) one year	1	950	950			
	c	Exacom Recording System (1 of 5 yr lease)	1	4,000	4,000			
	•			.,	.,			
303		Other Office Supplies				6,180	8,000	29.4%
		for computer and ID supplies, including printer cartridges/toner, cables			8,000			
325		Equipment Repair/Parts				1,500	4,800	220.0%
		for costs associated with unexpected breakdowns of equipment					,	
		not covered by maintenance agreements, including printers			4,800			
403		Small Equipment				0		0.0%
411		Computer Equipment				27,500	25,970	-5.6%
	R	to replace oldest PC's on a 5-yr rotation schedule (51 systems)				,	,	0.070
		Includes 3 yr warranty (using avg cost).	10	990	9,900			
	R	Replacement of 3 toughbook laptops at time of cruiser replacements	3	4,690	14,070			
		Laptop, remote access	1	900	900			
	R	Replacement printer in rotation	1	1,100	1,100			
412		Computer Software				0		0.0%
450		Capital Reserve Fund				5,000	5,000	0.0%
		Police contribution to IT CRF for scheduled software upgrades or other projects	1	5,000	5,000	,	,	
1		Summary						
		Operating Budget				85,045	85,045	0.0%
		Total			_	85,045	85,045	0.0%
Key	С	Contractual Item				,•.•	,•.•	
	R	Replacement						



Please accept this letter and associated documents as the Fire Department's Proposed FY18 Budget.

The Fire Department has forwarded to you, by way of this budget proposal, what we as an organization feel is required to provide emergency and associated services to the Town for FY18. The objective for our FY18 budget request remains constant with our prior requests; which is, continuing to provide emergency and support services to the Town of Hudson with the highest degree of excellence, proficiency and compassion. This goal is accomplished through preparation of our people, a consistent and efficient prevention effort, and the protection of the community and our employees when an emergency does arise. Not only are the personnel within the department our greatest asset, but also the equipment, and training which allows us to perform our duties safely.

This budget cycle continues to support the maintenance of our equipment and buildings. The maintenance of equipment ranges from apparatus, ambulances, radio communications, Town wide fire alarm infrastructure, personal protective equipment, extrication equipment and more. The goal for the department is to continue to strive to meet the mission statement of the Hudson Fire Department and the proper maintenance of our equipment directly reflects how successful we are at meeting this goal.

We offer the following warrant articles for the Board of Selectmen consideration:

- 1. Replacement Ambulance
- 2. Replacement Fire Pump
- 3. Construction of a new fire station

Please contact me directly with any questions or if you require additional information regarding any item that is contained in this budget submittal.

Run: 10/14/16 12:01PM		FY1	8 Dept Hea Town of Huds	-			Page: 59 kcarpentier
		1 FY14 Actuals	2 FY15 Actuals	3 FY16 Actuals	4 FY17 Budget	5 FY18 Dept Head Budget	
		As of June 2014	As of June 2015	As of June 2016	As of June 2017	Buuget	
5710 Fire - Administration							
01-4220-5710-101-000	Fire - Admin, Salaries Full Time	397,116.12	366,594.18	383,146.23	378,524.00	396,421.00	
01-4220-5710-108-000	Fire - Admin, Fica	12,404.42	12,117.49	11,685.00	12,781.00	11,998.00	
01-4220-5710-112-000	Fire - Admin, State Retirement	8,998.60	9,367.84	9,018.25	10,237.00	10,407.00	
01-4220-5710-114-000	Fire - Admin, Fire Retirement	86,982.17	77,656.20	87,806.44	83,654.00	97,256.00	
01-4220-5710-121-000	Fire - Admin, Flex Cash Benefits	49,992.38	42,955.62	40,040.56	45,096.00	31,214.00	
01-4220-5710-122-000	Fire - Admin, Insurance Benefits	25,668.00	24,684.18	18,740.64	16,997.00	41,260.00	
01-4220-5710-214-000	Fire - Admin, Notices/Newspaper Ads	2,841.96	855.41	2,164.10	600.00	600.00	
01-4220-5710-215-000	Fire - Admin, Publications	308.89	288.10	1,322.40	226.00	226.00	
01-4220-5710-217-000	Fire - Admin, Association Dues/Fees	4,703.60	4,166.40	4,467.32	3,955.00	3,955.00	
01-4220-5710-220-000	Fire - Admin, Service Recognition	2,043.04	1,270.66	1,301.05	2,000.00	2,000.00	
01-4220-5710-221-000	Fire - Admin, Equipment Rental	0.00	0.00	2,511.65	3,292.00	3,292.00	
01-4220-5710-230-000	Fire - Admin, Meals (In Town)	803.97	670.75	676.80	500.00	500.00	
01-4220-5710-231-000	Fire - Admin, Meals (Out of Town)	414.61	546.61	498.16	700.00	700.00	
01-4220-5710-232-000	Fire - Admin, Transportation	355.00	451.52	590.26	800.00	800.00	
01-4220-5710-233-000	Fire - Admin, Mileage Reimbursement	405.10	384.46	100.00	300.00	200.00	
01-4220-5710-234-000	Fire - Admin, Lodging	1,621.55	338.01	354.76	1,000.00	1,000.00	
01-4220-5710-235-000	Fire - Admin, Registration Fees	710.00	70.00	235.00	1,000.00	1,000.00	
01-4220-5710-236-000	Fire - Admin, Education Reim.	0.00	0.00	0.00	500.00	500.00	
01-4220-5710-237-000	Fire - Admin, Training	1,766.25	4,054.00	7,093.86	5,000.00	5,000.00	
01-4220-5710-238-000	Fire - Admin, Postage	773.32	535.50	4,344.79	2,600.00	4,000.00	
01-4220-5710-241-000	Fire - Admin, Printing	1,140.45	561.47	1,093.70	750.00	1,000.00	
01-4220-5710-244-000	Fire - Admin, Medical Exams	16,312.60	14,439.10	14,659.75	16,420.00	16,420.00	
01-4220-5710-252-000	Fire - Admin, Professional Services	0.00	0.00	93.50	0.00	0.00	
01-4220-5710-254-000	Fire - Admin, Towing	950.00	551.00	425.00	1,500.00	1,500.00	

Run: 10/14/16 12:01PM		Page: 60 kcarpentier _{ReportBudgetMF}					
		1 FY14 Actuals As of June 2014	2 FY15 Actuals As of June 2015	3 FY16 Actuals As of June 2016	4 FY17 Budget As of June 2017	5 FY18 Dept Head Budget	
01-4220-5710-301-000	Fire - Admin, Paper	807.10	590.88	307.06	650.00	650.00	
01-4220-5710-302-000	Fire - Admin, Copier Supplies/Usage	2,740.24	2,525.45	1,903.04	0.00	0.00	
01-4220-5710-303-000	Fire - Admin, Office Supplies	2,009.88	1,858.06	2,417.70	3,700.00	2,117.00	
01-4220-5710-304-000	Fire - Admin, Gasoline	9,904.09	9,125.72	6,360.87	10,030.00	8,500.00	
01-4220-5710-319-000	Fire - Admin, Uniform Purchases	3,244.29	3,161.20	3,010.81	1,800.00	1,800.00	
01-4220-5710-325-000	Fire - Admin, Equip Repair Parts	0.00	14.37	0.00	100.00	100.00	
01-4220-5710-326-000	Fire - Admin, Furniture	1,090.99	2,046.00	2,483.99	1,298.00	1,298.00	
Fire - Administration Total		636,108.62	581,880.18	608,852.69	606,010.00	645,714.00	

Cmdty	5710 Fire Administration	Unit	Price p/Unit	Sub TTL	FY17	FY18	% Change
1XX's	Salaries and Benefits	1		588,555			
	Salaries & Benefits				547,288	588,555	8%
214	Notices/Newspaper Ads				600	600	0%
	~Examples: vacant positions, RFP's, sales of equipment	6	100	600			
215	Publications and Subscriptions				226	226	0%
	NH RSA'S	1	150	150			
	Publications, Trade Journals	1	76	76			
217	Association Dues/Fees				3,955	3,955	0%
	Border Area Mutual Aid	1	50	50			
	Executive Fire Officer	1	75	75			
	Hillsborough County Warden	1	70	70			
	International Association of Fire Chiefs	1	175	175			
	NH Assoc. of Fire Chiefs	3	85	255			
	Souhegan Mutual Aid	1	60	60			
	Souhegan Mutual Aid Response Team	1	3,270	3,270			
220	Service Recognition				2,000	2,000	0%
	Chief's Awards	2	250	500			
	Department Awards Program	1	1,500	1,500			
221	Copier Supplies/Usages				3,292	3,292	100%
	2 Copy Machine Units w/Usage and Other fees	12	274	3,292			
230	Meals In Town				500	500	0%
	~Examples: Meetings with officers, training, association meetings, emergency rehab	1	500	500			
231	Meals Out of Town				700	700	0%
	~Examples: Out of town meetings, educational travel, transport of trucks to vendors.	1	700	700			
232	Transportation				800	800	0%
	Chief Conference Transportation	1	400	400			
	National Fire Academy Transportation	1	400	400			
233	Mileage / Car Reimbursement				300	200	-33%
	Reimbursement for employee for personal vehicle mileage	1	200	200			
234	Lodging - Conference				1,000	1,000	0%
	Conferences or Training events that require lodging expense	2	500	1,000		-	
235	Conference Fees				1,000	1,000	0%
	Conference & Registration fees	2	430	860		-	
	Seminar & Registration fees	2	70	140			
236	Education Reimbursement				500	500	0%
	Professional development seminar reimbursement or approved college training	2	250	500			

C - Contract N - New R - Replacement

Cmdty	5710 Fire Administration	Unit	Price p/Unit	Sub TTL	FY17	FY18	% Change
237	Training				5,000	5,000	0%
	Promotional Testing (Capt, Lt) NH Fire Academy	1	4,000	4,000	-,	-,	0,0
	Professional training paid to institutions.	4	250	1,000			
238	Postage All Areas				2,600	4,000	54%
	Postage & shipping expenses	1	4,000	4,000	,	,	
241	Printing				750	1,000	33%
	Business Cards. Letterhead, Offical Stock paper	1	1,000	1,000			
244	Medical Exams				16,420	16,420	0%
	NFPA 1500 exams	40	380	15,200			
	Hep B Series / Hep Titer	1	220	220			
	Pulmonary Function	5	120	600			
	Cardiac Stress Test	1	320	320			
	Hep C Vaccination	1	80	80			
	~ Fire personnel over the age of 40 yrs has a full FF. medical exam annually. Personnel under the age of 40 receive a PFT exam, however every other year must receive a full exam.						
254	Towing				1,500	1,500	0%
	All vehicles: Cars, Fire Trucks and Ambulances	6	250	1,500			
301	Paper				650	650	0%
	~ Copy machine paper needs for all fire buildings and usages	1	650	650			
303	Office Supplies				3,700	2,117	-43%
	Office Supplies & Materials	1	2,117	2,117			
304	Gasoline				10,030	8,500	-15%
	All gasoline powered vehicles (as charged through HPD)	3,400	2.500	8,500			
319	Uniform Purchases				1,800	1,800	0%
	Chief	1	600	600			
C	2 Deputy Chief	2	600	1,200			
325	Equipment Repair Parts				100	100	0%
	Administrative Office Equipment (printers, shredders)	1	100	100			
326	Furniture				1,298	1,298	0%
	Replacement Furniture (desk, chair, cabinets, shelving)	2	649	1,298			
	Summary				E 4 E 2 00		0.04
	Salary and Benefits				547,288	588,555	8%
	Operating Budget				58,721	57,158	-3%
	Total			-	606,009	645,713	7%

Town of Hudson Employee Wage & Benefit Detail Fiscal Year 2018 Budget Department 5710 Fire Administration

								Life &		
Employee	Employee	Annual	Flex	FICA/		Health	Dental	Disability	Total	Total Wage
Name	Title	Wages		Medicare	Pension	Insurance	Insurance	Insurance	Benefits	& Benefits
FULL TIME EMPLO	YEES									
Buxton, Robert	Fire Chief	\$106,328	\$13,367	\$1,736	\$33,908	\$0	\$0	\$836	\$836	\$156,175
Cheyne, Helen	Administrative Aide II	\$45,573	\$2,053	\$3,643	\$5,186	\$13,122	\$533	\$489	\$14,144	\$70,599
LaRiviere, Erika	Executive Coordinator	\$45,875	\$0	\$3,509	\$5,221	\$21,357	\$1,876	\$443	\$23,676	\$78,281
O'Brien, John	Deputy Fire Chief	\$99,322	\$10,078	\$1,586	\$31,674	\$0	\$1,031	\$786	\$1,818	\$144,478
Tice, Scott	Deputy Fire Chief	\$99,322	\$5,716	\$1,523	\$31,674	\$0	\$0	\$786	\$786	\$139,022
					<u> </u>		·		·	
	Total Full Time # 101	\$396,421	\$31,214	\$11,998	\$107,663	\$34,479	\$3,441	\$3,340	\$41,260	\$588,555
OVERTIME										
Fire Administration	Overtime	\$0	\$0	\$0	\$0	\$0	\$0	\$0	\$0	\$0
	Total Overtime # 105	\$0	\$0	\$0	\$0	<u>\$0</u>	\$0	\$0	\$0	<u>\$0</u>
TOTAL 5710		\$396,421	\$31,214	\$11,998	\$107,663	\$34,479	\$3,441	\$3,340	\$41,260	\$588,555

Run: 10/14/16 12:01PM	FY18 Dept Head Budget Town of Hudson, NH									
		1 FY14 Actuals	2 FY15 Actuals	3 FY16 Actuals	4 FY17 Budget	5 FY18 Dept Head Budget				
		As of June 2014	As of June 2015	As of June 2016	As of June 2017					
5715 Fire - Facilities										
01-4220-5715-101-000	Fire - Facility, Salaries Full Time	3,516.85	3,694.20	3,967.04	4,210.00	4,293.00				
01-4220-5715-102-000	Fire - Facility, Salaries Part Time	0.00	23.81	0.00	0.00	0.00				
01-4220-5715-105-000	Fire - Facility, Salaries Overtime	150.00	0.00	52.94	0.00	0.00				
01-4220-5715-108-000	Fire - Facility, Fica	274.88	263.43	307.10	322.00	328.00				
01-4220-5715-112-000	Fire - Facility, State Retirement	361.46	368.57	448.87	470.00	489.00				
01-4220-5715-202-000	Fire - Facility, Small Equip Maint	1,451.00	4.78	880.00	1,850.00	1,850.00				
01-4220-5715-203-000	Fire - Facility, Small Equip Repairs	0.00	0.00	1.79	500.00	500.00				
01-4220-5715-204-000	Fire - Facility, Large Equip Maint	95.00	0.00	1,275.00	2,400.00	1,275.00				
01-4220-5715-206-000	Fire - Facility, Electricity	19,206.03	23,144.97	20,481.25	25,542.00	20,027.00				
01-4220-5715-207-000	Fire - Facility, Water and Sewer	1,613.86	1,254.97	1,210.82	1,700.00	1,700.00				
01-4220-5715-208-000	Fire - Facility, Telephone	13,526.08	14,676.40	13,232.75	14,220.00	14,220.00				
01-4220-5715-209-000	Fire - Facility, Heating Oil	18,080.10	13,627.01	5,755.46	14,000.00	14,000.00				
01-4220-5715-210-000	Fire - Facility, Natural Gas	12,128.04	11,054.92	6,921.78	12,000.00	12,000.00				
01-4220-5715-213-000	Fire - Facility, Fire Alarm Mtce.	0.00	0.00	0.00	525.00	250.00				
01-4220-5715-217-000	Fire - Facility, Association Dues/Fees	200.00	0.00	100.00	250.00	250.00				
01-4220-5715-224-000	Fire - Facility, Building Maint	89,403.89	128,524.51	93,847.49	38,050.00	38,050.00				
01-4220-5715-253-000	Fire - Facility, Pest Control	1,584.00	1,584.00	1,638.00	1,584.00	1,700.00				
01-4220-5715-322-000	Fire - Facility, Janitorial Supplies	4,574.11	3,154.76	3,609.63	4,500.00	4,500.00				
01-4220-5715-325-000	Fire - Facility, Equipment Repair Parts	0.00	586.00	620.00	1,000.00	1,000.00				
01-4220-5715-326-000	Fire - Facility, Furniture	527.99	353.00	0.00	0.00	0.00				
01-4220-5715-403-000	Fire - Facility, Small Equipment	0.00	14.88	0.00	0.00	0.00				
Fire - Facilities Total		166,693.29	202,330.21	154,349.92	123,123.00	116,432.00				

Cmdty	5715 Facilities	Unit	Price p/Unit	Sub TTL	FY17	FY18	% Change
		Unit	Unit Price				
1XX's	Salaries and Benefits	1		5,110			
	Salaries & Benefits				5,002	5,110	2%
202	Small Equipment Maintenance (Maintenance agreements)				1,850	1,850	0%
	Air Compressor maintenance	1	500	500			
	Water System (Burns Hill and Robinson Road)	1	1,000	1,000			
	Workout equipment maintenance	1	350	350			
203	Small Equipment Repairs				500	500	0%
	Repair costs to fix various in-house items such as washers, dryers, dish	1	500	500			
204	Large Equipment Maintenance				2,400	1,275	-47%
	Station generator maintenance	3	425	1,275	,	,	
206	Electricity				25,542	20,027	-22%
	Electricity for 4 buildings.	1	20,027	20,027	,	,	
207	Water & Sewer				1,700	1,700	0%
	Water & Sewer for 4 buildings	1	1,700	1,700	,	,	
208	Telephone				14,220	14,220	0%
	Comcast - Robinson Road. Internet connection	12	120	1,440	,	,	
	FairPoint - Radio Communication lines Robinson Road/ Water Tower	12	160	1,920			
	FairPoint - Centrex lines, Fax lines and Telestaff	12	875	10,500			
	A T & T Fire phone lines	12	30	360			
209	Heating Oil				14,000	14,000	0%
	~Burns Hill and Robinson Road Stations	1	14,000	14,000	, , , , , , , , , , , , , , , , , , ,	,	
210	Natural Gas				12,000	12,000	0%
	~Central Station and Administration Building - Based on FY16	1	12,000	12,000			
213	Fire Alarm Maintenance				525	250	-52%
	Fire Alarm Maintenance and Inspection	2	125	250			
217	Boiler Inspections and Air Tanks				250	250	0%
	Required State Inspections	1	250	250			
224	Building Maintenance				38,050	38,050	0%
	Furnace/ A/C Cleaning	10	175	1,750			

C - Contract

N - New

R - Replacement Fiscal Year 2018 Budget

Cmdty	5715 Facilities	Unit	Price p/Unit	Sub TTL	FY17	FY18	% Change
	Grounds Upkeep - All buildings	1	1,500	1,500			
	Water Filters	2	1,900	3,800			
	Building Maintenance - All buildings	1	31,000	31,000			
253	Pest Control				1,584	1,700	7%
	Pest Control - all 4 buildings	12	142	1,700			
322	Janitorial Supplies				4,500	4,500	0%
	Cleaning products for building and apparatus. All 4 buildings.	1	4,500	4,500		·	
325	Equipment Repair Parts				1,000	1,000	0%
	Overhead Door Repairs/Maintenance	4	250	1,000			
	Summary						
	Salary and Benefits				5,002	5,110	2%
	Operating Budget				118,121	111,322	-6%
				-	123,123	116,432	-5%

Town of Hudson Employee Wage & Benefit Detail Fiscal Year 2018 Budget Department 5715 Fire Facilities

Employee Name	Employee Title	Annual Wages	Flex	FICA/ Medicare	Pension	Health Insurance	Dental Insurance	Life & Disability Insurance	Total Benefits	Total Wage & Benefits
FULL TIME EMPLO	YEES									
Madeiros, Wayne	Custodian	\$4,293	\$0	\$328	\$489	\$0	\$0	\$0	\$0	\$5,110
	Total Full Time # 101	\$4,293	<u>\$0</u>	\$328	\$489	<u>\$0</u>	<u>\$0</u>	<u>\$0</u>	<u>\$0</u>	\$5,110
TOTAL 5715		\$4,293	\$0	\$328	\$489	\$0	\$0	\$0	\$0	\$5,110

Run: 10/14/16 12:01PM	FY18 Dept Head Budget Town of Hudson, NH										
		1 FY14 Actuals	2 FY15 Actuals	3 FY16 Actuals	4 FY17 Budget	5 FY18 Dept Head					
		As of June 2014	As of June 2015	As of June 2016	As of June 2017	Budget					
5720 Fire - Communication	s										
01-4220-5720-101-000	Fire-Communications, Salaries FT	128,336.24	142,373.70	157,807.01	154,562.00	166,050.00					
01-4220-5720-105-000	Fire-Communications, Salaries OT	58,949.74	45,702.01	29,105.30	54,437.00	54,437.00					
01-4220-5720-108-000	Fire-Communications, Fica	14,051.63	15,029.28	15,860.55	18,772.00	18,841.00					
01-4220-5720-112-000	Fire-Communications, State Retrmnt	15,990.76	16,736.09	18,976.71	23,345.00	25,091.00					
01-4220-5720-114-000	Fire-Communications, Fire Pension	10,686.05	8,945.35	4,962.82	0.00	0.00					
01-4220-5720-121-000	Fire-Communications, Flex Cash Benef	29,446.10	36,389.60	37,089.40	36,389.00	25,796.00					
01-4220-5720-122-000	Fire-Communications, Ins. Benefits	18,082.86	13,418.43	15,344.80	15,861.00	39,337.00					
01-4220-5720-158-000	Fire-Communications, Incentive Pay	2,000.00	0.00	0.00	0.00	0.00					
01-4220-5720-202-000	Fire-Communications, Sm. Equip Mtce	0.00	930.00	246.11	1,000.00	1,000.00					
01-4220-5720-203-000	Fire-Communications, Sm Equip Rprs.	800.00	0.00	0.00	4,542.00	4,542.00					
01-4220-5720-205-000	Fire-Communications, Lg Equip Rprs	960.00	318.00	648.87	1,200.00	1,200.00					
01-4220-5720-208-000	Fire - Communications, Telephone	4,560.00	5,256.50	4,976.43	5,256.00	5,256.00					
01-4220-5720-212-000	Fire-Communications, Radio Repairs	3,683.18	507.00	2,047.60	4,000.00	4,000.00					
01-4220-5720-237-000	Fire-Communications, Training	1,098.00	359.00	488.00	500.00	500.00					
01-4220-5720-252-000	Fire-Communications, Prof. Services	3,850.00	4,300.00	4,200.00	4,620.00	4,620.00					
01-4220-5720-319-000	Fire-Communications, Uniform Purch.	1,941.38	3,374.79	2,370.54	2,500.00	2,500.00					
01-4220-5720-325-000	Fire-Communications, Equip Rpr Parts	8,007.23	3,469.00	59.95	4,350.00	4,350.00					
01-4220-5720-326-000	Fire-Communications, Furniture	0.00	0.00	3,134.00	0.00	0.00					
01-4220-5720-403-000	Fire-Communications, Small Equip	960.48	34,846.98	28,799.00	3,150.00	3,150.00					
Fire - Communications Tot	al	303,403.65	331,955.73	326,117.09	334,484.00	360,670.00					

Cmdty		5720 Fire Communications	Unit	Price p/Unit	Sub TTL	FY17	FY18	% Change
			Unit	Unit Price				
1XX's		Salaries and Benefits	1		329,552			
		Salaries & Benefits				303,366	329,552	9%
202		Small Equipment Maintenance				1,000	1,000	0%
		Dispatch Center	1	1,000	1,000			
203		Small Fauinmant Danain				4,542	4,542	0%
205		Small Equipment Repair Battery Back-up	1	4,542	4,542	4,542	4,542	0%
		Dattery Dack-up	1	4,542	7,572			
205		LG Equipment Repair				1,200	1,200	0%
		Dispatch Center	1	1,200	1,200			
208		Telephone	10	429	5.050	5,256	5,256	0%
		Radio Lines for Interoperability	12	438	5,256			
212		Radio Repairs				4,000	4,000	0%
		Radio Repairs	1	4,000	4,000	.,	-,	
		_						
237		Training				500	500	0%
		Specialized Dispatcher Training & Certificati	1	500	500			
252		Other Professional Services				4,620	4,620	0%
252		2-Way Communications Contract	1	4,620	4,620	4,020	4,020	070
				.,	.,			
319		Uniform Purchases				2,500	2,500	0%
	С	Dispatch Uniforms	4	500	2,000			
	С	Class A Uniform	1	500	500			
325		Equipment Repair Parts				4,350	4,350	0%
525		Portable Radio Batteries	1	1,350	1,350	7,000	ч,550	070
		Portable Radio Parts and Repairs	1	3,000	3,000			
403	_	Small Equipment				3,150	3,150	0%
	R	Replacement Speaker Mics	3	250	750			
	R	Replacement Headsets	6	400	2,400			
		Summary						
		Salary and Benefits				303,366	329,552	9%
		Operating Budget				31,118	31,118	0%
							a.c=-	001
					-	334,484	360,670	8%

Town of Hudson Employee Wage & Benefit Detail Fiscal Year 2018 Budget Department 5720 Fire Communications

Employee Name	Employee Title	Annual Wages	Flex	FICA/ Medicare	Pension	Health Insurance	Dental Insurance	Life & Disability Insurance	Total Benefits	Total Wage & Benefits
FULL TIME EMPLOY	YEES									
Castonguay, Melissa Collins, John Open Position Glenn, Warren	Dispatcher Dispatcher Dispatcher Dispatcher	\$41,976 \$40,622 \$38,679 \$44,772	\$13,367 \$0 \$12,429	\$4,234 \$3,108 \$2,959 \$4,376	\$4,777 \$4,623 \$4,402 \$5,095	\$0 \$10,498 \$21,357 \$0	\$0 \$1,876 \$1,876 \$1,876	\$414 \$414 \$546 \$480	\$414 \$12,788 \$23,779 \$2,356	\$64,768 \$61,141 \$69,818 \$69,028
	Total Full Time # 101	\$166,050	\$25,796	\$14,676	\$18,896	\$31,855	\$5,629	\$1,853	\$39,337	\$264,755
PART TIME EMPLO	YEES									
Fire Dispatch	Part Time	\$0	\$0	\$0	\$0	\$0	\$0	\$0	\$0	\$0
	Total Part Time #102	\$0	\$0	\$0	\$0	\$0	\$0	\$0	\$0	\$0
OVERTIME										
Fire Dispatch	Overtime	\$54,437	\$0	\$4,164	\$6,195	\$0	\$0	\$0	\$0	\$64,796
	Total Overtime # 105	\$54,437	\$0	\$4,164	\$6,195	\$0	\$0	\$0	\$0	\$64,796
INCENTIVE PAY										
Fire Dispatch	Incentive Pay	\$0	\$0	\$0	\$0	\$0	\$0	\$0	\$0	\$0
	Total Incentive Pay # 158	<u>\$0</u>	<u>\$0</u>	<u>\$0</u>	\$0	<u>\$0</u>	<u>\$0</u>	<u>\$0</u>	\$0	<u> </u>
TOTAL 5720		\$220,487	\$25,796	\$18,841	\$25,091	\$31,855	\$5,629	\$1,853	\$39,337	\$329,552

Run: 10/14/16 12:01PM		Page: 63 kcarpentier ReportBudgetMF					
		1 FY14 Actuals	2 FY15 Actuals	3 FY16 Actuals	4 FY17 Budget	5 FY18 Dept Head Budget	
		As of June 2014	As of June 2015	As of June 2016	As of June 2017	Dudget	
5730 Fire - Suppression							
01-4220-5730-101-000	Fire - Suppression, Salaries Full Time	1,733,677.01	1,887,540.48	1,988,785.11	1,998,844.00	2,070,928.00	
01-4220-5730-102-000	Fire - Suppression, Salaries Part Time	19,818.16	13,045.90	13,282.69	12,000.00	12,000.00	
01-4220-5730-105-000	Fire - Suppression, Salaries Overtime	402,812.97	327,376.08	442,593.00	379,269.00	379,269.00	
01-4220-5730-108-000	Fire - Suppression, Fica	30,126.37	30,883.12	34,601.04	34,387.00	38,375.00	
01-4220-5730-114-000	Fire - Suppression, Fire Retirement	590,920.31	611,391.08	700,702.34	693,458.00	781,368.00	
01-4220-5730-121-000	Fire - Suppression, Flex Cash Benefits	170,426.58	168,272.90	163,078.22	159,723.00	133,033.00	
01-4220-5730-122-000	Fire - Suppression, Insurance Benefits	354,291.80	382,123.96	355,761.41	399,647.00	423,845.00	
01-4220-5730-158-000	Fire - Suppression, Incentive Pay	7,900.00	0.00	0.00	0.00	0.00	
01-4220-5730-202-000	Fire - Suppression, Small Equip Maint	2,324.50	2,329.50	8,624.40	8,850.00	8,850.00	
01-4220-5730-203-000	Fire - Suppression, Small Equip Repair	1,130.66	12,140.06	20,769.03	4,100.00	6,100.00	
01-4220-5730-204-000	Fire - Suppression, Large Equip Maint	13,393.61	13,787.14	36,351.63	27,850.00	27,850.00	
01-4220-5730-205-000	Fire - Suppression, Large Equip Repair	46,709.49	71,293.46	50,628.66	23,278.00	23,278.00	
01-4220-5730-208-000	Fire - Suppression, Telephone	0.00	340.66	153.23	252.00	252.00	
01-4220-5730-215-000	Fire - Suppression, Publications	415.62	841.35	0.00	500.00	0.00	
01-4220-5730-217-000	Fire - Suppression, Asso.Dues/Fees	485.00	210.00	160.00	595.00	595.00	
01-4220-5730-236-000	Fire - Suppression, Education Reim	125.00	0.00	472.50	8,000.00	8,000.00	
01-4220-5730-237-000	Fire - Suppression, Training	750.00	3,289.77	5,357.17	12,650.00	12,650.00	
01-4220-5730-252-000	Fire - Suppression, Prof. Services	1,711.84	0.00	853.80	3,700.00	3,700.00	
01-4220-5730-305-000	Fire - Suppression, Diesel	32,102.68	28,667.85	18,140.28	30,240.00	24,000.00	
01-4220-5730-306-000	Fire - Suppression, Oil and Grease	718.59	635.18	862.79	550.00	900.00	
01-4220-5730-307-000	Fire - Suppression, Tires	3,366.26	2,090.67	3,894.04	8,510.00	8,510.00	
01-4220-5730-319-000	Fire - Suppression, Uniform Purchases	49,076.75	68,541.44	52,564.81	54,054.00	54,054.00	
01-4220-5730-321-000	Fire - Suppression, Hose and Equip	1,248.15	15,709.13	12,924.79	17,860.00	17,860.00	
01-4220-5730-324-000	Fire - Suppression, Chemicals	95.00	0.00	300.00	975.00	300.00	

Run: 10/14/16 12:01PM		Page: 64 kcarpentier ReportBudgettMF					
		1 FY14 Actuals As of June 2014	2 FY15 Actuals As of June 2015	3 FY16 Actuals As of June 2016	4 FY17 Budget As of June 2017	5 FY18 Dept Head Budget	
01-4220-5730-325-000	Fire - Suppression, Equip Repair Parts	9,492.42	12,809.72	4,982.13	13,195.00	8,995.00	
01-4220-5730-340-000	Fire - Suppression, Sm. Oper. Equip	1,180.90	105.87	7,607.76	11,200.00	10,950.00	
01-4220-5730-403-000	Fire - Suppression, Small Equip	0.00	631.61	13,126.40	2,080.00	2,080.00	
01-4220-5730-404-000	Fire - Suppression, Trucks	23,999.56	16,408.44	8,000.00	8,000.00	8,000.00	
01-4220-5730-450-755	Fire - Suppression, Fire Apparatus CRF	50,000.00	50,000.00	50,000.00	50,000.00	50,000.00	
01-4220-5730-450-782	Fire - Suppression, Fire Equip CRF	20,000.00	20,000.00	20,000.00	20,000.00	20,000.00	
01-4220-5730-450-793	Fire - Suppression, Appr Refurb & Repr	20,000.00	20,000.00	20,000.00	20,000.00	20,000.00	
Fire - Suppression Total		3,588,299.23	3,760,465.37	4,034,577.23	4,003,767.00	4,155,742.00	

Cmdty	5730 Fire Suppression	Unit	1	Sub TTL	FY17	FY18	% Change
		Unit	Unit Price				
1XX's	Salaries and Benefits	1		3,838,817			
	Salaries & Benefits				3,677,327	3,838,817	4%
202	Small Equipment Maintenance				8,850	8,850	0%
	Face Piece Fit Test	60	35	2,100			
	SCBA Cylinder Hydro	15	30	450			
	Hydraulic Rescue Equipment	1	3,200	3,200			
	SCBA Cylinder Flow Test	38	50	1,900			
	Recharge / Service Fire Extinguishers	1	1,200	1,200			
203	Small Equipment Repairs				4,100	6,100	49%
	Small Equipment Repairs / Replacement	1	3,300	3,300			
	Forestry Hose, Gate and Nozzles	1	2,800	2,800			
204	Large Equipment Maintenance				27,850	27,850	0%
	Aerial Maint - every 6 months	2	1,750	3,500			
	LOF (Lub Oil Filter) Small Trucks and Cars	6	222	1,330			
	Preventative Maintenance	1	6,500	6,500			
	LOF Large Trucks	10	400	4,000			
	Pump Maintenance & Testing	5	450	2,250			
	Pump Repairs	2	3,500	7,000			
	State Inspection ~ Cars, Pick-ups and Tahoes	7	60	420			
	State Inspection ~ every 6 months (5 trucks)	5	370	1,850			
	Transmission Fluid Change	10	100	1,000			
205	Large Equipment Repairs				23,278	23,278	0%
	Large Equipment Repairs	8	2,222	17,778			
	Repair/Repaint Apparatus	1	5,500	5,500			
208	Telephone						
	Mechanical Ipad	12	21	252	252	252	0%
215	Publications and Subscriptions				500	-	-100%
	Training Publications - Training Network & Safety Officer	1	0	-			
				I			

Cmdty		5730 Fire Suppression	Unit	Price p/Unit	Sub TTL	FY17	FY18	% Change
217		Association Dues, Fees				595	595	0%
	С	Commercial Drivers License Fees	8	70	560			
		Mechanics Association Dues	1	35	35			
236		Education Reimbursement				8,000	8,000	0%
	С	Education Reimbursement - FF, Lt, Disp	1	6,000	6,000			
	С	Education Reimbursement - Others (Captains)	1	2,000	2,000			
237		Training				12,650	12,650	0%
		Certified Fire Courses	5	110	550			
		Prop Construction Materials	1	1,500	1,500			
		Outside Hire	1	10,000	10,000			
		NFA Course Attendance	4	150	600			
252		Other Professional Services				3,700	3,700	0%
		Aerial Ladder Cert. Testing and Ground Ladder Testing	1	2,500	2,500	-		
		Breathing Air Compressor Service & Air Quality Test	1	1,200	1,200			
305		Diesel				30,240	24,000	-21%
		Apparatus	5,500	2.500	13,750			
		Ambulances	4,100	2.500	10,250			
306		Oil and Grease				550	900	64%
		Grease, Oil & Assorted Fluids	1	900	900			
307		Tires				8,510	8,510	0%
		Administration Tires	6	155	930	-		
		Ambulance Tires	3	450	1,350			
		Apparatus Tires	7	890	6,230			

Cmdty		5730 Fire Suppression	Unit	Price p/Unit	Sub TTL	FY17	FY18	% Change
319		Uniform Purchases				54,054	54,054	0%
		Badges/Collar Devices/ Name Tags etc	8	70	560			
	С	Class A Uniforms	3	500	1,500			
		Forestry Shirts	4	86	344			
		Reflective Safety Vests	5	70	350			
		Gear Cleaner	1	750	750			
		Gloves NFPA Leather	15	59	885			
		Nomex Hoods	15	48	720			
		OSHA Standard Eye Protection	25	16	400			
		Leather Utility Gloves	15	34	510			
		Repair Turnout Gear & Decontamination	4	500	2,000			
		Turn Out Coats & Pants - NFPA	10	1,995	19,950			
		Uniforms - Call Personnel	8	100	800			
		Uniforms - Damaged on duty	1	1,500	1,500			
		Protective Clothing - New Hires	3	1,995	5,985			
	С	Uniform - Clothing Allowance Captains	4	450	1,800			
	С	Uniform - Clothing Allowance FF's & Lt's	32	500	16,000			
321		Hose & Equipment				17,860	17,860	0%
521		Fire Hose 4'	1	3,200	3,200	17,000	17,000	070
		Fire Hose 1.75 & 2 1/2	1	12,860	12,860			
		Hose Repair & Equipment	1	12,800	1,800			
324		Other Chemicals				975	300	-69%
		Other Chemicals and Foam	1	300	300	510	200	0770
325		Equipment Repair Parts				13,195	8,995	-32%
		Extinguisher Repair Parts	6	70	420			
		Mechanical Parts	1	2,300	2,300			
		SCBA Repair Parts/Maint	1	4,500	4,500			
	R	SCBA Face pieces	5	265	1,325			
		Air Monitoring Equipment/Repair	1	450	450			
					-			
340		Small Operating Materials				11,200	10,950	-2%
		Hydraulic Rescue Equipment	1	3,000	3,000			
		Haz Mat Absorbent Equipment	1	500	500			
		Haz Mat Spill Kits	1	400	400			
	R	Positive Pressure Fans	1	4,000	4,000			
	R	Nozzles and Appliances	1	1,800	1,800			
	R	Tools - Mechanical / Station	1	1,250	1,250			
403		Small Equipment				2,080	2,080	0%

Cmdty	5730 Fire Suppression	Unit	Price p/Unit	Sub TTL	FY17	FY18	% Change
	Cold Water Submersion Suit Repairs	1	750	750			
	Gas Meter Test Gas	1	330	330			
	Gas Meter Maintenance Sensors & Repairs	1	1,000	1,000			
				-			
404	Trucks				8,000	8,000	0%
	Command Vehicle (Year 3 of 4)	1	8,000	8,000			
450	Capital Reserve/Trust Funds				90,000	90,000	0%
	Apparatus Reserve Fund 5730-450-755	1	50,000	50,000			
	Referb & Repair Reserve Fund 5730-450-793	1	20,000	20,000			
	Fire Equipment Capital Reserve 5730-450-782	1	20,000	20,000			
	Summary						
	Salary and Benefits				3,677,327	3,838,817	4%
	Operating Budget				326,438	316,923	-3%
				-	4,003,765	4,155,740	4%

Total

Town of Hudson Employee Wage & Benefit Detail Fiscal Year 2018 Budget Department 5730 Fire Suppression

									Life &		
Employee		Employee	Annual	Flex	FICA/		Health	Dental	Disability	Total	Total Wage
Name		Title	Wages		Medicare	Pension	Insurance	Insurance	Insurance	Benefits	& Benefits
FULL TIME EMPLO	OYEE	8									
Armand, Michael	1	Firefighter/AEMT	\$54,600	\$13,367	\$986	\$17,412	\$0	\$0	\$562	\$562	\$86,927
Bavaro, James	2	Firefighter/AEMT	\$54,600	\$0	\$792	\$17,412	\$22,926	\$1,031	\$562	\$24,520	\$97,323
Benner, Craig	3	Firefighter/Paramedic	\$59,855	\$2,053	\$898	\$19,088	\$13,122	\$533	\$560	\$14,215	\$96,109
Berube, Todd	4	Firefighter/Paramedic	\$59,855	\$4,689	\$936	\$19,088	\$7,910	\$533	\$591	\$9,034	\$93,602
Blinn, Kevin	5	Firefighter/Paramedic	\$59,855	\$12,429	\$1,048	\$19,088	\$0	\$1,876	\$577	\$2,453	\$94,873
Bradish, Glenn	6	Firefighter/EMT-I	\$54,600	\$0	\$792	\$17,412	\$21,357	\$1,876	\$535	\$23,768	\$96,571
Brideau, David	7	Firefighter/AEMT	\$54,600	\$12,429	\$972	\$17,412	\$0	\$1,876	\$501	\$2,377	\$87,790
Canavan, Ian	8	Firefighter/AEMT	\$47,796	\$0	\$693	\$15,242	\$7,910	\$533	\$486	\$8,929	\$72,660
Clarenbach, Brian	9	Firefighter/AEMT	\$50,679	\$0	\$735	\$16,161	\$7,910	\$533	\$486	\$8,929	\$76,504
Conlon, Martin	10	Lieutenant/AEMT	\$57,444	\$0	\$833	\$18,319	\$21,357	\$1,876	\$580	\$23,814	\$100,409
Cormier, David	11	Firefighter/AEMT	\$54,600	\$13,367	\$986	\$17,412	\$0	\$0	\$562	\$562	\$86,927
Crane, Benjamin	12	Firefighter/Paramedic	\$59,855	\$0	\$868	\$19,088	\$21,357	\$1,876	\$577	\$23,810	\$103,621
Dube, Allan	13	Fire Captain/AEMT	\$78,403	\$0	\$1,137	\$25,003	\$15,820	\$1,031	\$653	\$17,504	\$122,047
Gannon, Stephen	14	Fire Captain/Paramedic	\$92,333	\$0	\$1,339	\$29,445	\$11,463	\$533	\$746	\$12,742	\$135,859
Gardner, Andrew	15	Firefighter/AEMT	\$47,184	\$0	\$684	\$15,047	\$7,910	\$533	\$463	\$8,906	\$71,821
Graham, Sarah	16	Firefighter/AEMT	\$54,600	\$2,053	\$821	\$17,412	\$13,122	\$533	\$510	\$14,165	\$89,052
Green, Alexander	17	Firefighter/AEMT	\$47,184	\$0	\$684	\$15,047	\$21,357	\$1,876	\$463	\$23,697	\$86,611
Haernick, Dennis	18	Firefighter/AEMT	\$54,600	\$0	\$792	\$17,412	\$21,357	\$1,876	\$562	\$23,796	\$96,599
Lambert, Eric	19	Firefighter/AEMT	\$59,133	\$0	\$857	\$18,857	\$21,357	\$1,876	\$580	\$23,814	\$102,661
Lappin, James	20	Firefighter/EMT-I	\$48,685	\$2,053	\$736	\$15,526	\$13,122	\$533	\$501	\$14,156	\$81,155
Levesque, Kyle	21	Firefighter/AEMT	\$48,575	\$0	\$704	\$15,491	\$7,910	\$533	\$486	\$8,929	\$73,699
Mallen, Michael	22	Firefighter/AEMT	\$54,600	\$13,367	\$986	\$17,412	\$0	\$0	\$562	\$562	\$86,927
Mamone, Sean	23	Fire Captain/AEMT	\$78,403	\$2,053	\$1,167	\$25,003	\$13,122	\$533	\$653	\$14,308	\$120,934
Mulcay, Michael	24	Firefighter/AEMT	\$54,600	\$0	\$792	\$17,412	\$21,357	\$1,876	\$562	\$23,796	\$96,599
Paquette, James	25	Fire Captain/Paramedic	\$82,779	\$0	\$1,200	\$26,398	\$15,820	\$1,031	\$684	\$17,536	\$127,913
Patterson, Brian	26	Firefighter/AEMT	\$54,282	\$2,600	\$825	\$17,310	\$0	\$533	\$532	\$1,065	\$76,081
Perkins, Andrew	27	Firefighter/AEMT	\$50,679	\$5,200	\$810	\$16,161	\$0	\$1,031	\$486	\$1,517	\$74,368
Provencal, Toby	28	Lieutenant/AEMT	\$57,444	\$13,367	\$1,027	\$18,319	\$0	\$0	\$580	\$580	\$90,737
Rich, Gregory	29	Lieutenant/Paramedic	\$60,242	\$2,053	\$903	\$19,211	\$13,122	\$533	\$592	\$14,248	\$96,657
Sands, Jeffrey	30	Firefigher/AEMT	\$54,600	\$13,367	\$986	\$17,412	\$0	\$0	\$501	\$501	\$86,865
Sullivan, Thomas	31	Firefighter/Paramedic	\$59,855	\$12,851	\$1,054	\$19,088	\$0	\$1,031	\$591	\$1,623	\$94,471
Tracy, Justin	32	Firefighter/AEMT	\$48,056	\$2,866	\$738	\$15,325	\$0	\$0	\$463	\$463	\$67,449

Town of Hudson Employee Wage & Benefit Detail Fiscal Year 2018 Budget Department 5730 Fire Suppression

Employee Name		nployee Title	Annual Wages	Flex	FICA/ Medicare	Pension	Health Insurance	Dental Insurance	Life & Disability Insurance	Total Benefits	Total Wage & Benefits
Open Position	•	/Paramedic	\$60,242	\$0	\$874	\$19,211	\$21,357	\$1,876	\$546	\$23,779	\$104,106
Open Position	U	/Paramedic	\$60,242	\$0	\$874	\$19,211	\$21,357	\$1,876	\$546	\$23,779	\$104,106
Whitney, Zachary	34 Firefighter		\$47,184	\$2,866	\$726	\$15,047	\$0	\$0	\$463	\$463	\$66,286
Winsor, Alan	35 Firefighter	/EM1-1	\$48,685	\$0	\$706	\$15,526	\$7,910	\$533	\$501	\$8,944	\$73,860
	Total Ful	Time # 101	\$2,070,928	\$133,033	\$31,957	\$660,419	\$371,313	\$32,724	\$19,807	\$423,845	\$3,320,182
PART TIME EMPLO	YEES										
Fire Suppression	Call Firefi	ghters	\$12,000	\$0	\$918	\$0	\$0	\$0	\$0	\$0	\$12,918
	Total Par	t Time # 102	\$12,000	\$0	\$918	\$0	\$0	\$0	\$0	\$0	\$12,918
OVERTIME											
Fire Suppression	Overtime		\$379,269	\$0	\$5,499	\$120,949	\$0	\$0	\$0	\$0	\$505,717
	Total Ove	ertime # 105	\$379,269	\$0	\$5,499	\$120,949	<u>\$0</u>	\$0	<u>\$0</u>	<u>\$0</u>	\$505,717
INCENTIVE PAY											
Fire Suppression	Incentive	Pay	\$0	\$0	\$0	\$0	\$0	\$0	\$0	\$0	\$0
	Total Inc	entive #158	\$0	\$0	\$0	\$0	\$0	\$0	\$0	\$0	\$0
TOTAL 5730			\$2,462,197	\$133,033	\$38,375	\$781,368	\$371,313	\$32,724	\$19,807	\$423,845	\$3,838,817

Run: 10/14/16 12:01PM		Page: 65 kcarpentier ReportBudgetMF					
		1 FY14 Actuals	2 FY15 Actuals	3 FY16 Actuals	4 FY17 Budget	5 FY18 Dept Head Budget	
		As of June 2014	As of June 2015	As of June 2016	As of June 2017	5	
5740 Fire - Inspectional Se	rvices						
01-4220-5740-101-000	Fire - Inspec Serv, Salaries Full Time	106,295.60	109,697.32	186,486.48	206,821.00	218,580.00	
01-4220-5740-102-000	Fire - Inspec Serv, Salaries, Part-time	0.00	0.00	22,874.53	23,762.00	23,762.00	
01-4220-5740-105-000	Fire - Inspec Serv, Salaries Overtime	1,214.70	2,500.82	3,037.80	5,513.00	5,513.00	
01-4220-5740-108-000	Fire - Inspec Serv, Payroll Taxes	569.24	644.25	7,382.69	10,555.00	11,132.00	
01-4220-5740-112-000	Fire - Inspec Serv, State Retirement	0.00	0.00	2,640.90	10,404.00	11,415.00	
01-4220-5740-114-000	Fire - Inspec Serv, Fire Retirement	29,868.27	31,153.67	34,096.43	34,756.00	39,476.00	
01-4220-5740-121-000	Fire - Inspec Serv, Flex Benefits	0.00	0.00	203.72	10,593.00	10,593.00	
01-4220-5740-122-000	Fire - Inspec Serv, Insurance Benefits	49,908.53	54,307.94	75,783.19	73,316.00	72,558.00	
01-4220-5740-158-000	Fire - Inspec Serv, Incentive Pay	500.00	0.00	0.00	0.00	0.00	
01-4220-5740-208-000	Fire - Inspec Serv, Telephone	0.00	0.00	2,893.73	2,520.00	2,520.00	
01-4220-5740-215-000	Fire - Inspec Serv, Publications	1,845.00	1,395.00	1,360.00	700.00	700.00	
01-4220-5740-217-000	Fire - Inspec Serv, Assoc Dues/Fees	139.00	86.00	771.00	525.00	525.00	
01-4220-5740-230-000	Fire - Inspec Serv, Meals (In Town)	0.00	0.00	0.00	100.00	100.00	
01-4220-5740-236-000	Fire - Inspec Serv, Education Reim	0.00	0.00	0.00	750.00	750.00	
01-4220-5740-237-000	Fire - Inspec Serv, Training	640.00	948.95	2,776.00	1,500.00	1,500.00	
01-4220-5740-252-000	Fire - Inspec Srvs, Prof Services	0.00	0.00	8,486.13	0.00	0.00	
01-4220-5740-319-000	Fire - Inspec Serv, Uniform Purchases	688.94	866.37	1,845.13	1,450.00	1,700.00	
01-4220-5740-325-000	Fire - Inspec Serv, Equip. Repair Parts	8.78	389.86	121.60	250.00	250.00	
01-4220-5740-326-000	Fire - Prevention, Furniture	0.00	0.00	404.99	0.00	0.00	
01-4220-5740-349-000	Fire - Inspec Serv, Public Educ Mtrls.	1,722.66	1,411.40	3,293.25	1,670.00	1,670.00	
Fire - Inspectional Services	s Total	193,400.72	203,401.58	354,457.57	385,185.00	402,744.00	

Cmdty		5740 Inspectional Services	Unit	Price p/Unit	Sub TTL	FY17	FY18	% Change
1XX's		Salaries and Benefits	1	-	393,029			
		Salaries & Benefits				375,721	393,029	5%
208		Telephone	12	210	2,520	2,520	2,520	0%
215		Publications and Subscriptions				700	700	0%
		BOCA code, Electrical, Plumbing, Life Safety	1	700	700			
217		Association Dues, Fees				525	525	0%
		ICC and NH Building Officials	1	400	400			
		Assoc. Dues NH Fire Prevention Society	5	25	125			
230		Meals in Town				100	100	0%
		Fire Investigations	1	100	100			
236		Education Reimbursement				750	750	0%
		Education Reimbursement 2 Fire Prevention E	2	375	750			
237		Training				1,500	1,500	0%
		Professional Development Training	1	1,500	1,500		,	
252		Other Professional Services				_	-	0%
		Administrative Services	1	-	-			
319		Uniform Purchases				1,450	1,700	17%
	С	Uniform and Boot Allowance - Inspector	1	600	600	,	,	
	С	Uniform Allowance - Fire Inspector	1	500	500			
	С	Uniform Allowance - Fire Prevention Officer	1	600	600			
325		Equipment Repair Parts				250	250	0%
		Mechanical Parts	1	250	250			
349		Public Education Materials				1,670	1,670	0%
		Adult Education Materials - Brochures & Pror	1	350	350	,	,	
		Fire Prevention Week in a box	1	540	540			
		Station Tour Materials - Helmets	1	400	400			
		Fire Extinguisers for Public Training	1	380	380			
		Summary						
		Salary and Benefits				375,721	393,029	5%
		Operating Budget				9,465	9,715	3%
		Total			-	385,186	402,744	5%

C - Contract N - New R - Replacement Fiscal Year 2018 Budget

Town of Hudson Employee Wage & Benefit Detail Fiscal Year 2018 Budget Department 5740 Inspectional Services

Employee Name	Employee Title	Annual Wages	Flex	FICA/ Medicare	Pension	Health Insurance	Dental Insurance	Life & Disability Insurance	Total Benefits	Total Wage & Benefits
FULL TIME EMPLO	YEES									
Dube, Steven Hebert, David Kennedy, Juliette Triolo, Joseph	Fire Prevention Officer Inspector Permit Technician Fire Inspector Total Full Time # 101	\$66,486 \$51,885 \$48,417 \$51,792 \$218,580	\$0 \$10,593 \$0 \$0 \$10,593	\$0 \$4,780 \$3,704 \$751 \$9,235	\$21,202 \$5,905 \$5,510 \$16,516 \$49,133	\$28,345 \$0 \$15,820 \$21,357 \$65,522	\$1,876 \$0 \$1,031 <u>\$1,876</u> \$4,784	\$637 \$538 \$502 \$576 \$2,252	\$30,858 \$538 \$17,353 \$23,809 \$72,558	\$118,546 \$73,701 \$74,984 \$92,869 \$360,099
PART TIME										
Open Postion	Inspector	\$23,762	\$0	\$1,818	\$0	\$0	\$0	\$0	\$0	\$25,580
	Total Part Time # 102	\$23,762	\$0	\$1,818	\$0	\$0	\$0	\$0	\$0	\$25,580
OVERTIME										
Fire	Overtime	\$5,513	\$0	\$80	\$1,758	\$0	\$0	\$0	\$0	\$7,351
	Total Overtime # 105	\$5,513	\$0	\$80	\$1,758	\$0	\$0	\$0	\$0	\$7,351
INCENTIVE PAY										
Fire	Incentive Pay	\$0	\$0	\$0	\$0	\$0	\$0	\$0	\$0	\$0
	Total Incentive #158	\$0	\$0	\$0	\$0	\$0	\$0	\$0	\$0	\$0
TOTAL 5740		\$247,855	\$10,593	\$11,132	\$50,891	\$65,522	\$4,784	\$2,252	\$72,558	\$393,029

Fiscal Year 2018 Budget

Run: 10/14/16 12:01PM		FY1	8 Dept Hea Town of Huds	0			Page: 68 kcarpentier
		1 FY14 Actuals	2 FY15 Actuals	3 FY16 Actuals	4 FY17 Budget	5 FY18 Dept Head Budget	
		As of June 2014	As of June 2015	As of June 2016	As of June 2017	2	
5747 Zoning							
01-4191-5747-101-000	Zoning, Salaries Full-time	0.00	66,105.54	71,307.26	72,342.00	78,156.00	
01-4191-5747-102-000	Zoning, Salaries, Part-time	0.00	2,552.81	0.00	0.00	0.00	
01-4191-5747-105-000	Zoning, Overtime	0.00	0.00	610.09	300.00	0.00	
01-4191-5747-108-000	Zoning, Payroll Taxes	0.00	4,935.91	5,726.63	5,557.00	5,979.00	
01-4191-5747-112-000	Zoning, State Retirement	0.00	6,665.68	8,033.28	8,113.00	8,894.00	
01-4191-5747-121-000	Zoning, Flex Cash Benefits	0.00	0.00	5,296.72	0.00	0.00	
01-4191-5747-122-000	Zoning, Health Insurance	0.00	24,667.67	7,412.24	23,867.00	17,521.00	
01-4191-5747-204-000	Zoning, Large Equip Maint	0.00	541.48	0.00	0.00	0.00	
01-4191-5747-208-000	Zoning, Telephone	0.00	688.35	604.68	650.00	650.00	
01-4191-5747-215-000	Zoning, Publications & Subscriptions	0.00	464.55	119.74	500.00	500.00	
01-4191-5747-217-000	Zoning, Association Dues, Fees	0.00	178.47	0.00	0.00	0.00	
01-4191-5747-221-000	Zoning, Equipment Rental	0.00	4,336.10	3,835.70	4,200.00	4,200.00	
01-4191-5747-233-000	Zoning, Mileage Reimbursement	0.00	41.83	0.00	0.00	0.00	
01-4191-5747-237-000	Zoning, Training	0.00	1,158.00	55.00	500.00	500.00	
01-4191-5747-238-000	Zoning, Postage	0.00	69.58	0.00	0.00	0.00	
01-4191-5747-241-000	Zoning, Printing	0.00	554.25	0.00	0.00	0.00	
01-4191-5747-252-000	Zoning, Professional Services	0.00	29,267.72	23,964.82	20,000.00	20,000.00	
01-4191-5747-301-000	Zoning, Paper	0.00	676.64	519.64	500.00	500.00	
01-4191-5747-303-000	Zoning, Office Supplies	0.00	98.97	0.00	0.00	0.00	
01-4191-5747-319-000	Zoning, Uniform Purchases	0.00	0.00	0.00	125.00	125.00	
Coning Total		0.00	143,003.55	127,485.80	136,654.00	137,025.00	

Comdty	5747 Zoning	# of Units Price p	/Unit Sub TTL	FY17	FY18	% Change
1XX	Salary and Benefits Salaries and benefits for the Zoning Administrator		110,550	110,180	110,550	0.3%
208	Telephone Zoning Administrator (Mahila		(50)	650	650	0.0%
215	Zoning Administrator/Mobile Publications/Subscriptions		650 500	500	500	100.0%
213			500	500	500	100.0%
221	Equipment Rental Copier machine rental		4,200	4,200	4,200	0.0%
237	Training Staff development courses		500	500	500	0.0%
252	Other Professional Services		500	20,000	20,000	0.0%
	Mosquito Control/Spraying		20,000	20,000	20,000	0.070
301	Paper Paper and Mylar for copy machine		500	500	500	0.0%
319	Uniforms			125	125	0.0%
	Boots		125			
	Summary					
	Salary and Benefits Operating Budget			110,180 26,475	110,550 26,475	0.3% 0.0%
	Total Budget Request		-	136,655	137,025	0.3%

Town of Hudson Employee Wage & Benefit Detail Fiscal Year 2018 Budget Department 5747 Zoning Department

Employee Name	Employee Title	Annual Wages	Flex	FICA/ Medicare	Pension	Health Insurance	Dental Insurance	Life & Disability Insurance	Total Benefits	Total Wage & Benefits
FULL TIME EMPLOY	LES									
Buttrick, Bruce	Zoning Administrator	\$78,156	\$0	\$5,979	\$8,894	\$15,820	\$1,031	\$669	\$17,521	\$110,550
	Total Full Time # 101	\$78,156	\$0	\$5,979	\$8,894	\$15,820	\$1,031	\$669	\$17,521	\$110,550
Overtime										
Zoning	Overtime	\$0	\$0	\$0	\$0	\$0	\$0	\$0	\$0	\$0
	Total Over Time # 105	<u>\$0</u>	<u>\$0</u>	\$0	\$0	\$0	\$0	\$0	\$0	<u>\$0</u>
TOTAL 5747		\$78,156	\$0	\$5,979	\$8,894	\$15,820	\$1,031	\$669	\$17,521	\$110,550

Run: 10/14/16 FY18 Dept Head Budget 12:01PM Town of Hudson, NH							
		1 FY14 Actuals	2 FY15 Actuals	3 FY16 Actuals	4 FY17 Budget	5 FY18 Dept Head Budget	
		As of June 2014	As of June 2015	As of June 2016	As of June 2017		
5748 Zoning Board of Adju	stment						
01-4191-5748-214-000	Zoning Brd Adj, News Ads	0.00	1,751.75	2,904.14	2,000.00	2,900.00	
01-4191-5748-235-000	Zoning Brd Adj, Registratioon Fees	0.00	105.00	220.00	500.00	500.00	
01-4191-5748-238-000	Zoning Brd Adj, Postage	0.00	1,428.92	0.00	0.00	0.00	
01-4191-5748-252-000	Zoning Brd Adj, Professional Services	0.00	1,373.74	2,485.70	2,500.00	2,500.00	
Zoning Board of Adjustme	nt Total	0.00	4,659.41	5,609.84	5,000.00	5,900.00	

Comdty	5748 Zoning Board of Adjustment	# of Units	Price p/Unit	Sub TTL	FY17	FY18	% Change
214	Notices, Newspaper Ads Miscellaneous required notices			2,900	2,000	2,900	45.0%
235	Registration Fees conferences, seminars, law lectures			500	500	500	0.0%
252	Other Professional Services Meeting minute taker and transcription			2,500	2,500	2,500	0.0%
	Total Budget Request			-	5,000	5,900	18.0%

Run: 10/14/16 12:01PM		FY1	8 Dept Hea Town of Huds	0			Page: 70 kcarpentier
		1 FY14 Actuals	2 FY15 Actuals	3 FY16 Actuals	4 FY17 Budget	5 FY18 Dept Head Budget	
		As of June 2014	As of June 2015	As of June 2016	As of June 2017		
5750 Fire - Ambulance							
01-4220-5750-102-000	Fire - Ambulance, Salaries Part Time	11,012.86	10,348.76	10,888.76	22,542.00	22,998.00	
01-4220-5750-108-000	Fire - Ambulance, Fica	842.46	791.66	832.98	1,724.00	1,759.00	
01-4220-5750-202-000	Fire - Ambulance, Small Equip Maint	4,374.72	4,857.72	4,857.72	4,800.00	4,800.00	
01-4220-5750-203-000	Fire - Ambulance, Small Equip Repairs	0.00	369.75	0.00	4,800.00	4,800.00	
01-4220-5750-204-000	Fire - Ambulance, Lg Equip Main	1,280.41	2,448.51	1,500.91	2,130.00	2,130.00	
01-4220-5750-205-000	Fire - Ambulance, Large Equip Repairs	12,907.39	11,573.55	12,509.29	5,000.00	5,000.00	
01-4220-5750-208-000	Fire - Ambulance, Telephone	2,461.06	2,809.14	2,711.15	2,520.00	2,520.00	
01-4220-5750-215-000	Fire - Ambulance, Publications	0.00	0.00	386.41	500.00	500.00	
01-4220-5750-217-000	Fire - Ambulance, Asso. Dues/Fees	360.00	195.00	919.00	700.00	700.00	
01-4220-5750-221-000	Fire - Ambulance, Equip. Rental	395.34	397.25	482.95	490.00	490.00	
01-4220-5750-237-000	Fire - Ambulance, Training	11,960.50	1,942.50	1,175.00	15,360.00	15,360.00	
01-4220-5750-325-000	Fire - Ambulance, Equip. Repair Parts	1,251.77	557.61	839.30	1,500.00	1,500.00	
01-4220-5750-349-000	Fire - Ambulance, Public Educ Matrials	83.98	0.00	0.00	200.00	200.00	
01-4220-5750-350-000	Fire - Ambulance, Medical Supplies	37,663.33	62,212.51	30,984.20	31,595.00	31,595.00	
01-4220-5750-450-000	Fire - Ambulance, Capital Reserve	45,000.00	45,000.00	60,000.00	100,000.00	100,000.00	
Fire - Ambulance Total		129,593.82	143,503.96	128,087.67	193,861.00	194,352.00	

Cmdty	5750 Ambulance	Unit	Price p/Unit	Sub TTL	FY17	FY18	% Change
		Unit	Unit Price				Ŭ
1XX's	Salaries and Benefits	1		24,758			
	Salaries & Benefits				24,266	24,758	2%
202	Small Equipment Maintenance				4,800	4,800	0%
	Maint & Calibration - Cardiac Defib	3	1,000	3,000			
	Maint Agreement for AED's (coverage for 4 units)	1	1,800	1,800			
203	Small Equipment Repair				4,800	4,800	0%
	Medical Equipment Repair	1	4,000	4,000			
	Oxygen Bottle Replacement Hydro test	8	100	800			
204	Large Equipment Maintenance				2,130	2,130	0%
	State Inspection	6	65	390			
	Transmission Fluid Service	2	320	640			
	LOF (Lube, Oil, Filter)	3	250	750			
	Air Conditioning Service	3	117	350			
205	Large Equipment Repairs				5,000	5,000	0%
	Outside Hire - vendor to repair Ambulances	1	5,000	5,000			
208	Telephone				2,520	2,520	0%
	Ambulance & Defibrillator phones	12	210	2,520			
	EMS Deputy Phone & TEMSIS Ipads						
	Mobile IMC & TEMSIS Programs Ipads (4)						
215	Publications and Subscriptions				500	500	0%
	Video Training / Publications & Update Drug guides	1	500	500			
217	Association Dues, Fees				700	700	0%
	National Association of EMS Educators	1	90	90			
	National Registry Licenses (required)	1	610	610			
221	Equipment Rental				490	490	0%
	Medical Oxygen Bottle Rental	7	70	490			

Cmdty	5750 Ambulance	Unit	Price p/Unit	Sub TTL	FY17	FY18	% Change
237	Training				15,360	15,360	0%
231	EMT Course Refresher/Recertification	1	600	600	13,500	15,500	0 /0
	EMT-P Refresher Course	1	2,100	2,100			
	Public Education Training	1	2,100	2,100			
	CPR Instructor Course	1	200	200 225			
	CPR Cards/Books/Manikins	1	850	850			
	Training -ALS Training Classes	1	1,425	1,425			
	Paramedic School	1	9,560	1,423 9,560			
	AED Trainer	1	400	9,300 400			
	AED Hamer	1	400	400			
325	Equipment Repair Parts				1,500	1,500	0%
	Mechanical Parts	1	1,500	1,500			
349	Public Education Materials				200	200	0%
	EMS Week Supplies	1	200	200			
350	Medical Supplies				31,595	31,595	0%
	Misc. Medical Supplies	1	31,595	31,595	,	,	
450	Capital Reserve/Trust Funds (BOS increased by \$40	k)			100,000	100,000	0%
	Ambulance Replacement	1	100,000	100,000	,	- /	
	Summary						
	Salary and Benefits				24,266	24,758	2%
	Operating Budget				169,595	169,595	0%
				-	193,861	194,353	0%

Town of Hudson Employee Wage & Benefit Detail Fiscal Year 2018 Budget Department 5750 Fire Ambulance

Employee Name	Employee Title	Annual Wages	Flex	FICA/ Medicare	Pension	Health Insurance	Dental Insurance	Life & Disability Insurance	Total Benefits	Total Wage & Benefits
PART TIME EMPLO	YEES									
Rudolph, Michelle	EMS Coordinator	\$22,998	\$0	\$1,759	\$0	\$0	\$0	\$0	\$0	\$24,758
	Total Part Time # 102	\$22,998	\$0	\$1,759	\$0	<u>\$0</u>	\$0	\$0	<u>\$0</u>	\$24,758
TOTAL 5750		\$22,998	\$0	\$1,759	\$0	\$0	\$0	\$0	\$0	\$24,758

Run: 10/14/16 12:01PM		FY1	8 Dept Hea Town of Huds		Page: 71 kcarpentier ReportBudgetMF		
		1 FY14 Actuals	2 FY15 Actuals	3 FY16 Actuals	4 FY17 Budget	5 FY18 Dept Head Budget	
		As of June 2014	As of June 2015	As of June 2016	As of June 2017		
5765 Fire - Fire Alarm							
01-4220-5765-204-000	Fire - Fire Alarm, Large Equip Maint	0.00	201.59	30.00	380.00	0.00	
01-4220-5765-205-000	Fire - Fire Alarm, Large Equip Repairs	0.00	0.00	550.00	1,350.00	1,350.00	
01-4220-5765-217-000	Fire - Fire Alarm, Asso. Dues/Fees	0.00	0.00	0.00	140.00	0.00	
01-4220-5765-252-000	Fire - Fire Alarm, Prof. Services	0.00	0.00	1,000.00	0.00	0.00	
01-4220-5765-325-000	Fire - Fire Alarm, Equip. Repair Parts	1,406.49	1,397.88	1,345.00	2,716.00	2,396.00	
Fire - Fire Alarm Total		1,406.49	1,599.47	2,925.00	4,586.00	3,746.00	

Cmdty	5765 Fire Alarm	Unit	Price p/Unit	Sub TTL	FY17	FY18	% Change
		Unit	Unit Price				
204	Equipment Maintenance				380	-	-100%
	Misc. Materials	1	380	-			
205	Equipment Repairs				1,350	1,350	0%
	Outside Repairs Equipment	1	600	600			
	Fire Alarm Plant	1	750	750			
217	Association Dues, Fees				140	-	-100%
		1	140	-			
237	Training				-	-	0%
	F.A. Tech Class	0	-	-			
252	Professional Services				-	-	0%
		0	-	-			
325	Equipment Repair Parts				2,716	2,396	-12%
	Wire/ Parts/Cable	1	1,160	1,160			
	Alarm "C" Wire	1	1,236	1,236			
	Summary						
	Salary and Benefits				-	-	0%
	Operating Budget				4,586	3,746	-18%
				-	4,586	3,746	-18%

Run: 10/14/16 12:01PM		FY1	8 Dept Hea Town of Huds	0			Page: 72 kcarpentier ReportBudgetMF
		1 FY14 Actuals	2 FY15 Actuals	3 FY16 Actuals	4 FY17 Budget	5 FY18 Dept Head Budget	
		As of June 2014	As of June 2015	As of June 2016	As of June 2017	.	
5770 Fire - Emergency Mgn	nt						
01-4220-5770-208-000	Emergency Mgmt, Telephone	4,839.91	3,465.58	4,442.92	4,020.00	4,443.00	
01-4220-5770-230-000	Emergency Mgmt, Meals (In Town)	0.00	0.00	0.00	600.00	600.00	
01-4220-5770-237-000	Emergency Mgmt, Training	0.00	0.00	0.00	1,500.00	1,500.00	
01-4220-5770-241-000	Emergency Mgmt, Printing	0.00	0.00	0.00	250.00	250.00	
01-4220-5770-301-000	Emergency Mgmt, Paper	0.00	0.00	0.00	100.00	0.00	
01-4220-5770-302-000	Emergency Mgmt, Copier Splys/Usage	0.00	0.00	0.00	150.00	150.00	
01-4220-5770-303-000	Emergency Mgmt, Office Supplies	79.72	32.99	0.00	250.00	0.00	
01-4220-5770-403-000	Emergency Mgmt, Small Equipment	4,032.00	1,247.22	520.00	2,000.00	2,000.00	
Fire - Emergency Mgmt Tot	al	8,951.63	4,745.79	4,962.92	8,870.00	8,943.00	

Cmdty	5770 Emergency Management	Unit	Price p/Unit	Sub TTL	FY17	FY18	% Change
		Unit	Unit Price				
208	Telephone				4,020	4,443	11%
	Cellular Telephones	12	370	4,443			
230	Meals In Town				600	600	0%
	Emergency Disaster	1	600	600			
237	Training				1,500	1,500	0%
	Emergency Planning Training	1	1,500	1,500			
241	Printing				250	250	0%
	Printing of Plans	1	250	250			
301	Paper				100	-	-100%
	Paper for plans	1	100				
302	Copier Supplies and Usage				150	150	0%
	Copy Machine supplies to reproduce various pla	1	150	150			
303	Office Supplies				250	-	-100%
	Office Supplies to reproduce various plans	1	250				
403	Small Equipment				2,000	2,000	0%
	Small Equipment	1	2,000	2,000			
	Summary						
	Salary and Benefits						
	Operating Budget				8,870	8,943	1%
				-	8,870	8,943	1%

C - Contract N - New R - Replacement Fiscal Year 2018 Budget

Run: 10/14/16 12:01PM		Page: kcarpenti _{ReportBudgetW}					
		1 FY14 Actuals	2 FY15 Actuals	3 FY16 Actuals	4 FY17 Budget	5 FY18 Dept Head Budget	
		As of June 2014	As of June 2015	As of June 2016	As of June 2017		
5777 IT - Fire							
01-4220-5777-215-000	IT - Fire, Software Subscriptions	0.00	0.00	299.00	1,170.00	870.00	
01-4220-5777-269-000	IT - Fire Software Mtce	19,025.56	17,274.90	18,812.97	24,197.00	24,227.00	
01-4220-5777-303-000	IT - Fire Other Office Supplies	1,990.51	2,004.34	1,951.89	1,900.00	1,900.00	
01-4220-5777-325-000	IT - Fire Equipment Repair Parts	191.00	299.00	0.00	0.00	0.00	
01-4220-5777-403-000	IT - Fire Small Equipment	6,429.47	953.00	833.89	4,710.00	5,140.00	
01-4220-5777-411-000	IT - Fire, Computer Equipment	773.00	8,435.82	6,083.04	6,100.00	5,940.00	
01-4220-5777-412-000	IT - Fire Computer Software	0.00	1,929.15	1,929.15	0.00	0.00	
IT - Fire Total		28,409.54	30,896.21	29,909.94	38,077.00	38,077.00	

Comdty		5777 IT - Fire	# of Units	Price p/Unit	Sub TTL	FY17	FY18	% Change
1XX		Salary and Benefits				-	-	0.0%
					-			
215	С	Software Subscriptions				1,170	870	-25.6%
		Anti-virus subscriptions for Fire Dept computers	29	30	870			
269	С	Software Maintenance				24,197	24,227	0.1%
		For maintenance on all modules in Fire IMC software including						
		CAD (dispatch), RMS (Records), IMC Mobile, Quest, Admin	1	9,687	9,687			
		Telestaff Scheduling Maint	1	4,020	4,020			
		Exacom Recorder-Dispatch (year 2 of 5 year lease)	1	4,000	4,000			
		Fleet System Upgrade	1	6,120	6,120			
		Fleet Maint Pro Support	1	400	400			
303		Other Office Supplies				1,900	1,900	0.0%
		Printer Cartridges for 4 Fire facilities	1	1,900	1,900			
403		Small Equipment				4,710	5,140	9.1%
	R/N	Field Mobile Technology	5	900	4,500	-		
	R	Uninterrupted Power Supply replacement batteries	2	70	140			
		Replacement desk phones	2	250	500			
411		Replacement Computers				6,100	5,940	-2.6%
	R	Printers in replacement cycle and/or service;	0	0	0	-	,	
		Replacment PC's on 5 yr cycle (out of 29 systems)	6	990	5,940			
		Summary						
		Salary and Benefits				-	-	0.0%
		Operating Budget				38,077	38,077	0.0%
		Total			-	38,077	38,077	0.0%

C - Contract N - New R - Replacement Fiscal Year 2018 Budget

Run: 10/14/16 12:01PM			Page: 74 kcarpentier ReportBudgetMF				
		1 FY14 Actuals	2 FY15 Actuals	3 FY16 Actuals	4 FY17 Budget	5 FY18 Dept Head	
		As of June 2014	As of June 2015	As of June 2016	As of June 2017	Budget	
5810 Recreation - Administ	ration						
01-4520-5810-101-000	Rec - Admin , Salaries FT	52,461.84	55,235.64	55,966.20	56,099.00	90,656.00	
01-4520-5810-102-000	Rec - Admin , Salaries PT	27,453.75	28,071.00	29,955.07	31,049.00	11,274.00	
01-4520-5810-108-000	Rec - Admin , Fica	6,940.81	7,212.75	7,398.18	7,438.00	9,006.00	
01-4520-5810-112-000	Rec - Admin, State Retirement	5,657.63	5,946.29	6,290.19	6,266.00	10,317.00	
01-4520-5810-121-000	Rec - Admin, Flex Cash Benefits	9,846.10	10,077.60	10,271.40	10,078.00	15,793.00	
01-4520-5810-122-000	Rec - Admin, Insurance Benefits	1,620.54	1,657.44	1,643.04	1,614.00	1,980.00	
01-4520-5810-202-000	Rec - Admin, Small Equip Maint	156.00	113.15	592.04	300.00	300.00	
01-4520-5810-205-000	Rec - Admin, Lrg Equipment Repairs	206.19	130.65	19.99	375.00	375.00	
01-4520-5810-206-000	Rec - Admin, Electricity	2,815.48	2,325.46	2,743.39	3,000.00	3,000.00	
01-4520-5810-207-000	Rec - Admin , Water and Sewer	1,522.47	2,433.50	340.97	1,200.00	1,200.00	
01-4520-5810-208-000	Rec - Admin , Telephone	2,561.91	2,858.70	2,211.71	2,500.00	2,500.00	
01-4520-5810-210-000	Rec - Admin, Natural Gas	2,881.44	2,956.91	1,982.21	2,700.00	2,500.00	
01-4520-5810-214-000	Rec - Admin, Notices/Newspaper Ads	254.84	212.76	192.94	300.00	300.00	
01-4520-5810-217-000	Rec - Admin, Association Dues/Fees	0.00	65.00	85.01	70.00	85.00	
01-4520-5810-221-000	Rec - Admin, Equipment Rental	1,984.51	2,154.06	2,728.35	2,560.00	3,972.00	
01-4520-5810-224-000	Rec - Admin, Building Maint	912.74	5,165.39	10,686.68	1,000.00	1,000.00	
01-4520-5810-226-000	Rec - Admin, Film Developing	139.68	120.00	108.47	150.00	150.00	
01-4520-5810-234-000	Res - Admin, Lodging	563.90	527.43	487.50	575.00	575.00	
01-4520-5810-235-000	Rec - Admin, Registration Fees	520.00	650.00	300.00	500.00	500.00	
01-4520-5810-236-000	Rec - Admin, Education Reim	0.00	310.00	75.00	150.00	150.00	
01-4520-5810-238-000	Rec - Admin, Postage	185.69	110.97	285.06	100.00	275.00	
01-4520-5810-241-000	Rec - Admin, Printing, Stat, Forms	1,749.81	1,019.00	1,305.00	1,300.00	1,300.00	
01-4520-5810-252-000	Rec - Admin, Outside Hire	266.50	450.80	909.66	750.00	750.00	
01-4520-5810-270-000	Rec - Admin, Rec Program Mtls	1,315.84	599.48	1,152.25	1,300.00	1,300.00	

Run: 10/14/16 12:01PM		FY1	8 Dept Hea Town of Huds	•			Page: 75 kcarpentier ReportBudgetMF
		1 FY14 Actuals	2 FY15 Actuals	3 FY16 Actuals	4 FY17 Budget	5 FY18 Dept Head Budget	
		As of June 2014	As of June 2015	As of June 2016	As of June 2017		
01-4520-5810-301-000	Rec - Admin, Paper	987.57	800.57	750.65	1,000.00	1,000.00	
01-4520-5810-302-000	Rec - Admin, Copier Supplies/Usage	1,116.06	1,178.65	714.57	300.00	0.00	
01-4520-5810-303-000	Rec - Admin , Office Supplies	704.68	1,089.38	1,167.05	650.00	650.00	
01-4520-5810-304-000	Rec - Admin, Gasoline	650.00	650.00	650.00	650.00	650.00	
01-4520-5810-322-000 Rec - Admin, Janitorial Supplies		790.29	563.12	748.64	800.00	800.00	
Recreation - Administration	Recreation - Administration Total		134,685.70	141,761.22	134,774.00	162,358.00	

Cmdty	5810 Recreation Administration	Unit	Price p/Unit	Sub TTL	FY17	FY18	Incr/(Decr)
1XX	Salary and Benefits			139,026	112,544	139,026	19.0%
202	Small Equipment Maintenance				300	300	0.0%
	Repair and service field maintenance equipment.			300			
205	Large Equipment Maintenance				375	375	0.0%
	Repair and service to automobile			375			
206	Electricity				3,000	3,000	0.0%
	Reflects anticipated cost.			3,000			
207	Water and Sewer				1,200	1,200	0.0%
	Reflects anticipated cost.			1,200			
208	Telephone/Telecommunications				2,500	2,500	0.0%
	Includes all telephone service to include cellular phone.			2,500			
210	Natural Gas				2,700	2,500	-8.0%
	Reflects anticipated cost.			2,500			
214	Notices, Newspaper Ads				300	300	0.0%
	Costs associated with ads for employment, advertising, and league standings for adult leagues.			300			
217	Association Dues/Fees				70	85	17.6%
	Annual dues for membership to NHRPA.			85			
221	Equipment Rental				2,560	3,972	35.5%
	Currently this department has a RICOH copier under contract with CIT Financial with a mention set of $\$268.00$. It is estimated that this department will see the			3,972			
	monthly cost of \$268.09. It is estimated that this department will copy approximately 40,000 copies per year.						
224					1 000	1,000	0.0%
224	Building Maintenance Regular maintenance to Recreation Center.			1,000	1,000	1,000	0.0%
226	Film Developing				150	150	0.0%
220	Developing of film for activities and programs.			150	150	150	0.0%
234	Lodging				575	575	0.0%
234	At professional conferences.			575	515	5/5	0.0%
235	Registration Fees				500	500	0.0%
233	Conference fee to attend the annual Northern New England Recreation and Parks Conference			500	500	500	0.0%
	and/or Sports Administrator's Certification.						

Cmdty	5810 Recreation Administration	Unit	Price p/Unit	Sub TTL	FY17	FY18	Incr/(Decr)
236	Education Reimbursement Annual CPR and first aid training and the Playground Leaders Workshop for summer			150	150	150	0.0%
	employees.			150			
238	Postage				100	275	63.6%
	Reflects anticipated postage costs of all department mailings.			275			
241	Printing Stationary, Forms Registration forms			1,300	1,300	1,300	0.0%
				1,500			
252	Outside Hire To conduct criminal background checks on Summer Program employees, Sport Coordinators,			750	750	750	0.0%
	volunteer youth sports coaches and assistant coaches. Background checks are conducted						
	through Protect Youth Sports. Volunteers are \$7.95, employees are \$56.25.						
270	Rec. Program Materials Fire extinguisher checks, replacement equipment, community service and supplies			1,300	1,300	1,300	0.0%
	Associated costs with Movie Nights which are held the first Friday of each month, Tot			1,000			
	Playgroup which is held every Thursday morning at the Rec. Ctr., Old Home Days, and promo items.						
301	Paper				1,000	1,000	0.0%
	Copier paper.			1,000			
302	Copier Supplies/Usage			0	300	0	100.0%
	Per copy charge			0			
303	Office Supplies Miscellaneous office supplies.			650	650	650	0.0%
				000			
304	Gasoline For Recreation Department vehicle and small equipment at \$2.50 per gallon. It is estimated			650	650	650	0.0%
	this department will use an average of 20 gallons per month.						
322	Janitorial Supplies				800	800	0.0%
	For miscellaneous cleaning supplies, paper towels, trash bags, stripper/wax, toilet paper, etc.			800			
450	Capital Reserve Fund (removed by BOS)			0	0	0	0.0%
	To be placed in the Recreation Equipment CRF Summary			0			
	Salary & Benefits Operating Budget				112,544 22,230	139,026 23,332	19.0% 4.7%
	Total			-	134,774	162,358	17.0%

Town of Hudson Employee Wage & Benefit Detail Fiscal Year 2018 Budget Department 5810 Recreation Administration

Employee Name	Employee Title	Annual Wages	Flex	FICA/ Medicare	Pension	Health Insurance	Dental Insurance	Life & Disability Insurance	Total Benefits	Total Wage & Benefits
FULL TIME EMPLO	DYEES									
Peterson, Chrissy Yates, David	Office Assistant Recreation Director	\$33,436 \$57,220	\$5,716 \$10,078	\$2,995 \$5,148	\$3,805 \$6,512	\$0 \$0	\$0 \$1,031	\$358 \$591	\$358 \$1,622	\$46,311 \$80,579
	Total Full Time # 101	\$90,656	\$15,793	\$8,143	\$10,317	\$0	\$1,031	\$949	\$1,980	\$126,890
PART TIME EMPLO	DYEES									
Bernard, Leo	Maintenance	\$11,274	\$0	\$862	\$0	\$0	\$0	\$0	\$0	\$12,136
	Total Part Time # 102	\$11,274	\$0	\$862	\$0	<u>\$0</u>	<u>\$0</u>	<u>\$0</u>	\$0	\$12,136
TOTAL 5810		\$101,930	\$15,793	\$9,006	\$10,317	<u>\$0</u>	\$1,031	\$949	\$1,980	\$139,026

Run: 10/14/16 12:01PM		FY1	Page: 76 kcarpentier ReportBudgetMF				
		1 FY14 Actuals	2 FY15 Actuals	3 FY16 Actuals	4 FY17 Budget	5 FY18 Dept Head Budget	
		As of June 2014	As of June 2015	As of June 2016	As of June 2017	Dudgot	
5815 Recreation - Merrifiel	d Park						
01-4520-5815-266-000	Rec - Merrifield Park, Portable Toilet Re	377.15	622.07	797.36	560.00	560.00	
01-4520-5815-267-000 Rec - Merrifield Park, Park Maint.		227.46	571.82	71.97	500.00	400.00	
Recreation - Merrifield Parl	k Total	604.61	1,193.89	869.33	1,060.00	960.00	

Comdty	5815 Merrifield Park	# of Units	Price	e p/Unit	Sub TTL	FY17	FY18	Incr/(Decr)
266	Portable Toilet Rental Portable toilets are in place Apr-Oct	7	\$	80	560	560	560	0.0%
267	Park Maintenance To include replacement hardware, table stain, signage repair and replacement.				400	500	400	-25.0%
	Summary Operating Budget					1,060	960	-10.4%
	Total				-	1,060	960	-10.4%

Run: 10/14/16 12:01PM		FY1	8 Dept Hea Town of Huds	•			Page: 7 kcarpentie ReportBudgetMF	
		1 FY14 Actuals	2 FY15 Actuals	3 FY16 Actuals	4 FY17 Budget	5 FY18 Dept Head Budget		
		As of June 2014	As of June 2015	As of June 2016	As of June 2017	Dudget		
5821 Recreation - Supervis	ed Play							
01-4520-5821-102-000	Rec - Supervised Play, Salaries PT	55.00	1,000.00	0.00	5,500.00	5,500.00		
01-4520-5821-104-000	Rec - Supervised Play, Salaries Sesnl	61,901.47	66,890.70	72,596.74	63,360.00	64,800.00		
01-4520-5821-108-000	Rec - Supervised Play, Fica	4,754.28	5,193.81	5,553.96	5,268.00	5,378.00		
01-4520-5821-215-000	Rec - Supervised Play, Subscriptions	725.40	757.40	788.40	0.00	0.00		
01-4520-5821-232-000	Rec - Supervised Play, Transportation	8,400.00	8,400.00	8,400.00	8,400.00	8,400.00		
01-4520-5821-266-000	Rec - Supervised Play, Port.Toilet Rent	512.78	632.80	699.28	320.00	320.00		
01-4520-5821-270-000	Rec Supervised Play, Rec Progr. Mtls	8,182.44	9,389.99	9,508.50	7,323.00	7,923.00		
01-4520-5821-271-000	Rec - Supervised Play, Rec Prog.Equip	1,561.35	1,589.62	582.11	1,500.00	1,500.00		
01-4520-5821-273-000	Rec - Supervised Play, Field Trips	12,576.76	13,350.45	14,776.64	10,950.00	11,950.00		
01-4520-5821-319-000	Rec - Supervised Play, Unif. Purchases	857.30	576.85	1,096.15	500.00	500.00		
Recreation - Supervised Pl	ay Total	99,526.78	107,781.62	114,001.78	103,121.00	106,271.00		

Comdty	5821 Supervised Play Reven	nue: 140,195	# of Units	Price p/Unit	Sub TTL	FY17	FY18	Incr/(Decr)
1XX	Salary and Benefits				75,678	74,128	75,678	2.0%
232	Transportation					8,400	8,400	0.0%
	Cost associated with hire of 3 or 4 buses for e and field trips.	each weekly skate trij	ps		8,400	, ,		
266	Portable Toilet Rental					320	320	0.0%
	Located outside of Community Center & H.O outside activities and when building is closed		during		320			
270	Program Materials					7,323	7,923	7.6%
	Lunches and supplies				3,000			
	Shirts 500 x \$6.50				3,250			
	Certificate and awards				673			
	Arts and craft supplies				1,000			
271	Program Equipment					1,500	1,500	0.0%
	Replacement athletic and game equipment.				1,500			
273	Field Trips					10,950	11,950	8.4%
	Roller Kingdom, 8 x \$450				3,600			
	State Park trips				350			
	Various trips				8,000			
	(Boston Red Sox, Water Country, Fun Spot, C	Chunky's,						
	Liquid Planet, Canobie Lake Park)							
319	Uniform Purchase					500	500	0.0%
	Cost for Summer Staff uniforms				500			
	Summary							
	Salary & Benefits					74,128	75,678	2.0%
	Operating Budget					28,993	30,593	5.2%
	Total				-	103,121	106,271	3.0%

Fiscal Year 2018 Budget

Town of Hudson Employee Wage & Benefit Detail Fiscal Year 2018 Budget Department 5821 Recreation Supervised Play

Employee Name	Employee Title	Annual Wages	Flex	FICA/ Medicare	Pension	Health Insurance	Dental Insurance	Life & Disability Insurance	Total Benefits	Total Wage & Benefits
PART TIME EMPLOY	PART TIME EMPLOYEES									
Supervised Play	Summer Coordinator	\$5,500	\$0	\$421	\$0	\$0	\$0	\$0	\$0	\$5,921
	Total Part Time # 102	\$5,500	<u>\$0</u>	\$421	\$0	<u>\$0</u>	<u>\$0</u>	\$0	\$0	\$5,921
SEASONAL EMPLOY	TEES									
Supervised Play	Summer Staff	\$64,800	\$0	\$4,957	\$0	\$0	\$0	\$0	\$0	\$69,757
	Total Seasonal # 104	\$64,800	<u>\$0</u>	\$4,957	<u>\$0</u>	<u>\$0</u>	<u>\$0</u>	<u>\$0</u>	<u>\$0</u>	\$69,757
TOTAL 5821		\$70,300	\$0	\$5,378	\$0	\$0	\$0	\$0	\$0	\$75,678

Run: 10/14/16 12:01PM		Page: 78 kcarpentier ReportBudgetMF					
		1234FY14FY15FY16FY17ActualsActualsActualsBudgetAs of June 2014As of June 2015As of June 2016As of June 2016		FY17	5 FY18 Dept Head Budget		
5822 Recreation - Robinson	1 Pond						
01-4520-5822-104-000	Rec - Robinson Pnd, Salaries Seasonl	1,029.09	66.00	1,354.25	2,130.00	2,130.00	
01-4520-5822-108-000	Rec - Robinson Pnd, Fica	64.27	5.05	103.62	163.00	163.00	
01-4520-5822-206-000	Rec - Robinson Pnd, Electricity	199.25	202.89	230.30	200.00	200.00	
01-4520-5822-224-000	Rec - Robinson Pnd, Building Maint	294.32	337.55	116.44	250.00	250.00	
01-4520-5822-264-000	Rec - Robinson Pnd, Water Quality Mo	240.00	240.00	420.00	300.00	360.00	
01-4520-5822-266-000	Rec - Robinson Pnd, Port.Toilet Rent	489.00	653.56	525.00	540.00	540.00	
Recreation - Robinson Pon	d Total	2,315.93	1,505.05	2,749.61	3,583.00	3,643.00	

Comdty	5822 Robinson Pond	# of Units	Price p/Unit	Sub TTL	FY17	FY18	Incr/(Decr)
1XX	Salaries and Benefits Weekend gate personnel			2,293	2,293	2,293	0.0%
206	Electricity			200	200	200	0.0%
224	Building Maintenance To maintain the boat house for current storage and for possible opening in the future.			250	250	250	0.0%
264	Water Quality Tests For water quality test @ \$90 per test which are done every other week throughout the summer.			360	300	360	16.7%
266	Portable Toilet Rental Monthly portable toilet rental, three months @ \$80 per month.			540	540	540	0.0%
	Summary Salary & Benefits Operating Budget				2,293 1,290	2,293 1,350	0.0% 4.4%
	Total			-	3,583	3,643	1.6%

Town of Hudson Employee Wage & Benefit Detail Fiscal Year 2018 Budget Department 5822 Recreation Robinson Pond

Employee Name	Employee Title	Annual Wages	Flex	FICA/ Medicare	Pension	Health Insurance	Dental Insurance	Life & Disability Insurance	Total Benefits	Total Wage & Benefits
SEASONAL EMPLO	OYEES									
Robinson Pond	Attendants	\$2,130	\$0	\$163	\$0	\$0	\$0	\$0	\$0	\$2,293
	Total Seasonal # 104	\$2,130	\$0	\$163	\$0	\$0	<u>\$0</u>	<u>\$0</u>	\$0	\$2,293
TOTAL 5822		\$2,130	\$0	\$163	\$0	\$0	\$0	\$0	\$0	\$2,293

Run: 10/14/16 12:01PM		8 Dept Hea Town of Huds	-		Page: 79 kcarpentier ReportBudgetMF		
		1 FY14 Actuals	2 FY15 Actuals	3 FY16 Actuals	4 FY17 Budget	5 FY18 Dept Head Budget	
		As of June 2014	As of June 2015	As of June 2016	As of June 2017		
5824 Recreation - Ballfields	5						
01-4520-5824-104-000	Rec - Ballfields, Salaries Seasonal	600.00	600.00	1,267.02	1,200.00	1,200.00	
01-4520-5824-108-000	Rec - Ballfields, Fica	45.90	45.90	91.81	92.00	92.00	
01-4520-5824-206-000	Rec - Ballfields, Electricity	4,862.52	5,951.23	4,988.42	4,100.00	4,500.00	
01-4520-5824-207-000	Rec - Ballfields, Water and Sewer	0.00	0.00	1,706.45	2,000.00	1,750.00	
01-4520-5824-217-000	Rec - Ballfields, Asso. Dues/Fees	420.00	420.00	350.00	455.00	455.00	
01-4520-5824-252-000	Rec - Ballfields, Prof. Services	8,071.00	8,205.00	10,569.20	8,208.00	8,208.00	
01-4520-5824-266-000	Rec - Ballfields, Portable Toilet Rent	706.07	619.39	330.16	960.00	960.00	
01-4520-5824-267-000	Rec - Ballfields, Park Maint	6,616.26	6,328.08	10,756.04	6,400.00	6,400.00	
01-4520-5824-271-000	Rec - Ballfields, Rec Program Equip	2,675.98	1,142.19	1,505.19	1,900.00	1,700.00	
Recreation - Ballfields Tota	al	23,997.73	23,311.79	31,564.29	25,315.00	25,265.00	

Comdty	5824 BallfieldsRevenue: \$11,535# of UnitsPrice p/U	nit Sub TTL	FY17	FY18	Incr/(Decr)
1XX	Seasonal Salaries	1,292	1,292	1,292	0.0%
206	Electricity Anticipated costs for lights for Jette Field and Greeley Street basketball courts.	4,500	4,100	4,500	8.9%
207	Water and Sewer Irrigation at Greeley Field	1,750	2,000	1,750	100.0%
217	Association Dues/Fees For 13 teams @ \$35 per team	455	455	455	0.0%
252	Professional Services Including playoffs the men's league plays 108 games and the women's league plays 50 games @ \$52 per game for umpires.	8,208	8,208	8,208	0.0%
266	Portable Toilet Rental Monthly portable toilet rental for Jette Field and Greeley Park, six months @ \$80 each.	960	960	960	0.0%
267	Park Maintenance To include electrical and light repair, sprinkler maintenance, fence and gate repairs, field maintenance supplies and field marking, playground and basketball court maintenance.	6,400	6,400	6,400	0.0%
271	Program Equipment Softballs and other related equipment for the Men's and Women's leagues.	1,700	1,900	1,700	-11.8%
450	Capital Reserve (removed by BOS) with the continued participation levels of Lacrosse and Soccer we would anticipate constructing Freedom Field II in two years.	0	0	0	100.0%
	Summary Salary & Benefits Operating Budget		1,292 24,023	1,292 23,973	0.0% -0.2%
	Total	-	25,315	25,265	-0.2%

Town of Hudson Employee Wage & Benefit Detail Fiscal Year 2018 Budget Department 5824 Recreation Ball fields

Employee Name	Employee Title	Annual Wages	Flex	FICA/ Medicare	Pension	Health Insurance	Dental Insurance	Life & Disability Insurance	Total Benefits	Total Wage & Benefits
SEASONAL EMP	LOYEES									
Softball Softball	Men's League Coordinator Women's League Coordinator	\$600 \$600	\$0 \$0	\$46 \$46	\$0 \$0	\$0 \$0	\$0 \$0	\$0 \$0	\$0 \$0	\$646 \$646
	Total Seasonal # 104	\$1,200	\$0	\$92	\$0	<u>\$0</u>	<u>\$0</u>	\$0	\$0	\$1,292
TOTAL 5824		\$1,200	\$0	\$92	\$0	\$0	\$0	\$0	\$0	\$1,292

Run: 10/14/16 12:01PM	FY18 Dept Head Budget Town of Hudson, NH								
		1 FY14 Actuals	2 FY15 Actuals	3 FY16 Actuals	4 FY17 Budget	5 FY18 Dept Head Budget			
		As of June 2014	As of June 2015	As of June 2016	As of June 2017	Duugot			
5825 Recreation - Tennis									
01-4520-5825-104-000	Rec - Instruct. Tennis, Salaries Season	3,232.05	3,289.51	3,348.00	4,000.00	3,526.00			
01-4520-5825-108-000	Rec - Instruct Tennis, Fica	223.04	251.66	256.15	306.00	270.00			
01-4520-5825-271-000	Rec - Tennis, Rec Program Equip	381.50	6,448.00	726.00	600.00	600.00			
Recreation - Tennis Total		3,836.59	9,989.17	4,330.15	4,906.00	4,396.00			

Comdty	5825 Tennis	Revenue: \$4680.00	# of Units	Price p/Unit	Sub TTL	FY17	FY18	Incr/(Decr)
1XX	Salaries and Benefits				3,796	4,306	3,796	-13.4%
271	Program Equipment To purchase tennis balls and	related equipment.			600	600	600	0.0%
	Summary Salary & Benefits Operating Budget					4,306 600	3,796 600	-13.4% 0.0%
	Total				-	4,906	4,396	-11.6%

Town of Hudson Employee Wage & Benefit Detail Fiscal Year 2018 Budget Department 5825 Recreation Instructional Tennis

Employee Name	Employee Title	Annual Wages	Flex	FICA/ Medicare	Pension	Health Insurance	Dental Insurance	Life & Disability Insurance	Total Benefits	Total Wage & Benefits
SEASONAL EMPLOY	YEES									
Instructional Tennis	Tennis Instructors	\$3,526	\$0	\$270	\$0	\$0	\$0	\$0	\$0	\$3,796
	Total Seasonal # 104	\$3,526	\$0	\$270	\$0	<u>\$0</u>	<u>\$0</u>	\$0	\$0	\$3,796
TOTAL 5825		\$3,526	\$0	\$270	\$0	\$0	\$0	\$0	\$0	\$3,796

Run: 10/14/16 12:01PM	FY18 Dept Head Budget Town of Hudson, NH										
		1 FY14 Actuals	2 FY15 Actuals	3 FY16 Actuals	4 FY17 Budget	5 FY18 Dept Head Budget					
		As of June 2014	As of June 2015	As of June 2016	As of June 2017	5					
5826 Recreation - Lacrosse											
01-4520-5826-104-000	Rec - Lacrosse, Seasonal Salaries	600.00	600.00	600.00	600.00	600.00					
01-4520-5826-108-000	Rec - Lacrosse, Payroll Taxes	45.90	0.00	45.90	46.00	46.00					
01-4520-5826-217-000	Rec - Lacrosse, Dues/Fees	2,430.00	2,397.50	4,846.25	3,960.00	3,160.00					
01-4520-5826-252-000	Rec - Lacrosse, Prof Services	1,395.00	5,060.00	2,166.25	2,160.00	2,430.00					
01-4520-5826-266-000	Rec - Lacrosse, Portable Toilets	88.39	0.00	0.00	240.00	240.00					
01-4520-5826-270-000	Rec - Lacrosse, Program Materials	3,138.34	3,527.94	5,234.89	5,460.00	5,135.00					
01-4520-5826-271-000	Rec - Lacrosse, Program Equipment	4,193.18	1,557.31	1,343.08	2,500.00	2,500.00					
Recreation - Lacrosse Tota	I	11,890.81	13,142.75	14,236.37	14,966.00	14,111.00					

Comdty	5826 Lacrosse Revenue: \$13,665.00 # of Units Price p/U	Jnit Sub TTL	FY17	FY18	Incr/(Decr)
1XX	Salaries and Benefits	646	646	646	0.0%
217	Dues/Fees		3,960	3,160	100.0%
	Team membership, $$145 \times 8 = 1160	3,160			
	Coach certification, $200 \times 10 = 2000$				
252	Professional Services		2,160	2,430	11.1%
	Officials, 27 games x \$90	2,430			
266	Portable Toilet Rental		240	240	0.0%
	Portable toilets for 3 months @ \$80/mo.	240			
270	Program Materials		5,460	5,135	-6.3%
	Facility rental	5,135	-,	-,	
	Indoor, $680 \times 4 = 2,720.00$				
	PMA, $115 x 3.5 x 6 weeks = 2,415$				
271	Program Equipment		2,500	2,500	0.0%
	Replacement balls, nets, sticks, goals and related equipment, trophies & other related	d iter 2,500	ŕ	,	
	Summary				
	Salary & Benefits		646	646	0.0%
	Operating Budget		14,320	13,465	-6.3%
	Total	-	14,966	14,111	-6.1%

Town of Hudson Employee Wage & Benefit Detail Fiscal Year 2018 Budget Department 5826 Lacrosse

Employee Name	Employee Title	Annual Wages	Flex	FICA/ Medicare	Pension	Health Insurance	Dental Insurance	Life & Disability Insurance	Total Benefits	Total Wage & Benefits
SEASONAL EMPLOY	EES									
Lacrosse Coordinator	Lacrosse Coordinator	\$600	\$0	\$46	\$0	\$0	\$0	\$0	\$0	\$646
	Total Seasonal # 104	\$600	<u>\$0</u>	<u>\$46</u>	<u>\$0</u>	<u>\$0</u>	<u>\$0</u>	<u>\$0</u>	<u>\$0</u>	<u>\$646</u>
TOTAL 5825		\$600	\$0	\$46	\$0	<u>\$0</u>	\$0	\$0	<u>\$0</u>	\$646

Run: 10/14/16 12:01PM		Page: 82 kcarpentier ReportBudgetMF					
		1 FY14 Actuals As of June 2014	2 FY15 Actuals As of June 2015	3 FY16 Actuals As of June 2016	4 FY17 Budget As of June 2017	5 FY18 Dept Head Budget	
5831 Recreation - Basketba	311						
01-4520-5831-104-000	Rec - Basketball, Salaries Seasonal	5,650.00	5,550.00	5,405.00	5,950.00	5,950.00	
01-4520-5831-108-000	Rec - Basketball, Fica	459.78	527.02	221.69	455.00	455.00	
01-4520-5831-112-000	Rec - Basketball, State Retirement	0.00	0.00	6.26	0.00	0.00	
01-4520-5831-252-000	Rec - Basketball, Services	29,966.50	27,072.75	30,001.50	29,668.00	30,628.00	
01-4520-5831-270-000	Rec - Basketball, Rec Program Mtls	14,273.04	15,921.42	13,261.11	13,550.00	14,000.00	
01-4520-5831-271-000	Rec - Basketball, Rec Program Equip	933.85	1,539.27	2,736.00	1,700.00	1,700.00	
Recreation - Basketball Tot	tal	51,283.17	50,610.46	51,631.56	51,323.00	52,733.00	

Comdty	5831 Basketball	Revenue: \$50,953	# of Units	Price p/Unit	Sub TTL	FY17	FY18	Incr/(Decr)
1XX	Seasonal Salary				6,405	6,405	6,405	0.0%
252	Other Professional Services					29,668	30,628	3.1%
	For certified officials at \$28 eac	ch per game for regular season and				,	,	
		als \$40 each per game for Men's Le	eague					
		eepers @ \$8.00 per game for invita	•					
	and playoffs.		Games	Officials				
	Regular season and playoffs		280	58	16,240			
	4th grade regular season		90	20	1,800			
	Men's League		48	80	3,840			
	Teen League		40	80	3,200			
	Tournament,		73	60	4,380			
	Tournament Scorer		73	16	1,168			
270	Program Materials					13,550	14,000	3.2%
	8	equipment, tournament fees for Tra	vel			,	,	
		first aid supplies, trophies for regu						
	season and invitational tournam							
	Participant shirts, 900 @ \$6.50	= \$5850	900	7	6,300			
	League entry fee, $10 @ $300 =$		10	300	3,000			
	League trophies, \$1900	. ,	190	10	1,900			
	Tournament trophies, \$1900		190	10	1,900			
	Related supplies, \$900		1	900	900			
271	Program Equipment					1,700	1,700	0.0%
	Replacement basketballs and re	lated equipment.			1,700			
	Summary					< 40 F	< 10 -	0.00/
	Salary & Benefits Operating Budget					6,405 44,918	6,405 46,328	0.0% 3.0%
	Total				-	51,323	52,733	2.7%

Fiscal Year 2018 Budget

Town of Hudson Employee Wage & Benefit Detail Fiscal Year 2018 Budget Department 5831 Recreation Winter Basketball

Employee Name	Employee Title	Annual Wages	Flex	FICA/ Medicare	Pension	Health Insurance	Dental Insurance	Life & Disability Insurance	Total Benefits	Total Wage & Benefits
SEASONAL EMPLO	YEES									
Winter Basketball Winter Basketball Winter Basketball	Basketball Coordinators Instructional Coordinator Teen Coordinator	\$4,200 \$1,000 \$750	\$0 \$0 \$0	\$321 \$77 \$57	\$0 \$0 \$0	\$0 \$0 \$0	\$0 \$0 \$0	\$0 \$0 \$0	\$0 \$0 \$0	\$4,521 \$1,077 \$807
	Total Seasonal # 104	\$5,950	\$0	\$455	\$0	<u>\$0</u>	<u>\$0</u>	\$0	\$0	\$6,405
TOTAL 5831		\$5,950	\$0	\$455	\$0	\$0	\$0	\$0	\$0	\$6,405

Run: 10/14/16 12:01PM			Page: 83 kcarpentier ReportBudgetMF				
		1 FY14 Actuals	2 FY15 Actuals	3 FY16 Actuals	4 FY17 Budget	5 FY18 Dept Head Budget	
		As of June 2014	As of June 2015	As of June 2016	As of June 2017		
5834 Recreation - Soccer							
01-4520-5834-104-000	Rec - Soccer, Salaries Seasonal	2,050.00	2,050.00	2,050.00	2,050.00	1,550.00	
01-4520-5834-108-000	Rec - Soccer, Fica	156.83	156.83	156.83	157.00	119.00	
01-4520-5834-252-000	Rec - Soccer, Professional Services	2,550.00	3,358.25	3,095.60	3,784.00	3,784.00	
01-4520-5834-266-000	Rec - Soccer, Portable Toilet Rent	54.00	276.53	0.00	240.00	240.00	
01-4520-5834-270-000	Rec - Soccer, Rec Program Mtls	7,393.59	6,955.73	5,335.10	5,750.00	6,700.00	
01-4520-5834-271-000	Rec - Soccer, Rec Program Equip	664.77	719.52	795.61	800.00	800.00	
Recreation - Soccer Total		12,869.19	13,516.86	11,433.14	12,781.00	13,193.00	

Comdty	5834 Soccer Revenue: \$32,220	# of Units	Price p/Unit	Sub TTL	FY17	FY18	Incr/(Decr)
1XX	Salaries and Benefits			1,669	2,207	1,669	-32.3%
	Soccer Field Supervisors			1,007	_,_ • • •	_,,	021070
252	Professional Services				3,784	3,784	0.0%
	For referees for 9 week season.				,	,	
	K-4, 172 @ \$10 = \$1720	172	10	1,720			
	Grades 5-8, 86 @ \$24 = \$2064	86	24	2,064			
266	Portable Toilet Rental				240	240	0.0%
	Three portable toilets for 3 months @ \$80/mo.	3	80	240			
270	Program Materials				5,750	6,700	14.2%
	For shirts, trophies and other related supplies and equipment.						
	Participant shirts, 500 @ \$6.50 = \$3250	600	7	4,200			
	League trophies, \$2000	200	10	2,000			
	Related supplies, \$500	1	500	500			
271	Program Equipment				800	800	0.0%
	Replacement soccer balls and related equipment.			800			
	Summary						
	Salary & Benefits				2,207	1,669	-32.3%
	Operating Budget				10,574	11,524	8.2%
	Total			-	12,781	13,193	3.1%

Town of Hudson Employee Wage & Benefit Detail Fiscal Year 2018 Budget Department 5834 Recreation Soccer

Employee Name	Employee Title	Annual Wages	Flex	FICA/ Medicare	Pension	Health Insurance	Dental Insurance	Life & Disability Insurance	Total Benefits	Total Wage & Benefits
SEASONAL EM	IPLOYEES									
Soccer Soccer	Soccer Field Supervisor Soccer Field Supervisor	\$775 \$775	\$0 \$0	\$59 \$59	\$0 \$0	\$0 \$0	\$0 \$0	\$0 \$0	\$0 \$0	\$834 \$834
	Total Seasonal # 104	\$1,550	\$0	\$119	\$0	\$0	\$0	\$0	\$0	\$1,669
TOTAL 5834		\$1,550	\$0	\$119	\$0	\$0	\$0	\$0	\$0	\$1,669

Run: 10/14/16 12:01PM		FY18 Dept Head Budget Town of Hudson, NH						
		1 FY14 Actuals	2 FY15 Actuals	3 FY16 Actuals	4 FY17 Budget	5 FY18 Dept Head Budget		
		As of June 2014	As of June 2015	As of June 2016	As of June 2017	Dudget		
5835 Recreation - Senior O	perations							
01-4520-5835-102-000	Rec - Sr Activ, Part-time Salaries	0.00	23,152.50	24,227.39	24,174.00	24,659.00		
01-4520-5835-108-000	Rec - Sr Activ, Payroll Taxes	0.00	1,771.60	1,853.51	1,849.00	1,886.00		
01-4520-5835-208-000	Rec - Sr Activ, Telecommunications	0.00	675.34	788.05	750.00	800.00		
01-4520-5835-214-000	Rec - Sr Activ, Advertising	0.00	522.90	0.00	500.00	100.00		
01-4520-5835-215-000	Rec - Sr Activ, News and Magazines	0.00	0.00	398.00	400.00	400.00		
01-4520-5835-217-000	Rec - Sr. Activ, Assoc Dues and Fees	0.00	0.00	0.00	0.00	50.00		
01-4520-5835-221-000	Rec - Sr Activ, Equipment	0.00	876.16	1,012.05	3,000.00	1,000.00		
01-4520-5835-226-000	Rec - Sr Activ, Film	0.00	0.00	0.00	75.00	75.00		
01-4520-5835-235-000	Rec - Sr Activ, Registration Fees	0.00	0.00	0.00	0.00	100.00		
01-4520-5835-238-000	Rec - Sr Activ, Postage	0.00	0.00	0.00	250.00	250.00		
01-4520-5835-252-000	Rec - Sr Activ, Other Prof Services	0.00	29.94	645.05	0.00	0.00		
01-4520-5835-270-000	Rec - Sr Activ, Programs	0.00	1,714.36	3,438.10	2,000.00	3,500.00		
01-4520-5835-301-000	Rec - Sr Activ, Paper	0.00	0.00	47.97	500.00	500.00		
01-4520-5835-303-000	Rec - Sr Activ, Office Supplies	0.00	1,569.69	1,605.50	1,400.00	1,400.00		
01-4520-5835-322-000	Rec - Sr Activ, Janitor	0.00	532.23	194.84	0.00	0.00		
01-4520-5835-326-000	Rec - Sr Activ, Furniture	0.00	539.84	0.00	0.00	0.00		
01-4520-5835-356-000	Rec - Sr Activ, Decorations	0.00	1,066.71	739.35	1,000.00	1,000.00		
01-4520-5835-403-000	Rec - Sr Activ, Small Equipment	0.00	755.09	1,262.71	625.00	500.00		
Recreation - Senior Operat	ions Total	0.00	33,206.36	36,212.52	36,523.00	36,220.00		

Comdty	5835 Senior Center/Cable Facility	# of Units	Price p/Unit	Sub TTL	FY17	FY18	% Change
1XX	Salary and Benefits Salary & benefits costs for one part-time position			26,546	26,024	26,546	2.0%
208	Telephone/Telecommunications Includes all telephone service, wireless internet, cable and security system			800	750	800	6.3%
214	Notices, Newspaper Ads Costs associated with advertising activities, events and general information			100	500	100	100.0%
215	Publications and Subscriptions Newspaper and magazine subscriptions			400	400	400	0.0%
217	Association Dues/Fees New Hampshire Association of Senior Centers			50	0	50	100.0%
221	Equipment Rental For copier with a service contract and warrantee, estimated 20,000 copies a year			1,000	3,000	1,000	100.0%
226	Film Developing Developing of film images for activities and programs			75	75	75	0.0%
235	Registration Fee New Hampshire Association of Senior Center Confrences			100	0	100	100.0%
238	Postage Postage for cards and fliers			250	250	250	0.0%
270	Program Materials Arts and crafts supplies, weekley coffee club, games and other related costs			3,500	2,000	3,500	42.9%
301	Paper			500	500	500	0.0%
303	Office Supplies Miscellaneous office supplies			1,400	1,400	1,400	0.0%
356	Decorations Decorations to include pictures, holiday and seasonal decorations, lamps.			1,000	1,000	1,000	0.0%
403	Small Equipment General: Other miscellaneous equipment			500	625	500	-25.0%
	Summary Salary and Benefits Operating Budget				26,024 10,500	26,546 9,675	2.0% -8.5%
	Total			(0)	36,524	36,221	-0.8%

Town of Hudson Employee Wage & Benefit Detail Fiscal Year 2018 Budget Department 5835 Senior Activites

Employee Name PART TIME EM	Employee Title	Annual Wages	Flex	FICA/ Medicare	Pension	Health Insurance	Dental Insurance	Life & Disability Insurance	Total Benefits	Total Wage & Benefits
Lori Bowen	Senior Services Coordinator	\$24,659	\$0	\$1,886	\$0	\$0	\$0	\$0	\$0	\$26,546
	Total Full Time # 102	\$24,659	<u>\$0</u>	\$1,886	\$0	<u>\$0</u>	<u>\$0</u>	<u>\$0</u>	<u>\$0</u>	\$26,546
TOTAL 5835		\$24,659	\$0	\$1,886	<u>\$0</u>	\$0	\$0	<u>\$0</u>	\$0	\$26,546

Run: 10/14/16 12:01PM		FY1	Page: 85 kcarpentier ReportBudgetMF				
		1 FY14 Actuals	2 FY15 Actuals	3 FY16 Actuals	4 FY17 Budget	5 FY18 Dept Head Budget	
		As of June 2014	As of June 2015	As of June 2016	As of June 2017	Dadgot	
5836 Recreation - Teen Da	nces						
01-4520-5836-120-000	Rec - Teen Dances, Police Detail	600.00	960.00	657.00	640.00	640.00	
01-4520-5836-252-000	Rec - Teen Dances, Prof. Services	701.49	600.00	900.00	1,200.00	1,200.00	
01-4520-5836-270-000	Rec- Teen Dances, Rec Program Mtls	229.89	582.81	0.00	200.00	200.00	
Recreation - Teen Dances	Total	1,531.38	2,142.81	1,557.00	2,040.00	2,040.00	

Comm	5836 Teen Dances	Revenue: \$5,555	# of Units	Price p/Unit	Sub TTL	FY17	FY18	Incr/(Decr)
120	Police Detail Detailed officer, 4 @ \$160 = \$640		4	160	640	640	640	0.0%
252	Professional Services DJ, 4 @ \$300 = \$1200		4	300	1,200	1,200	1,200	0.0%
270	Program Materials For supplies and other related items				200	200	200	0.0%
	Summary Salary & Benefits Operating Budget					640 1,400	640 1,400	0.0% 0.0%
	Total				-	2,040	2,040	0.0%

Run: 10/14/16 12:01PM		FY18 Dept Head Budget Town of Hudson, NH						
		1 FY14 Actuals	2 FY15 Actuals	3 FY16 Actuals	4 FY17 Budget	5 FY18 Dept Head Budget		
		As of June 2014	As of June 2015	As of June 2016	As of June 2017	200901		
5839 Recreation - Commur	ity Activ							
01-4520-5839-120-000	Rec - Comm. Activities, Police Detail	600.00	240.00	720.00	640.00	640.00		
01-4520-5839-252-000	Rec - Comm. Activities, Other Prof Serv	3,700.00	3,250.00	3,927.00	4,500.00	4,500.00		
01-4520-5839-270-000	Rec - Comm. Activities Rec Prog.Mtls	1,351.84	693.21	1,371.30	700.00	850.00		
Recreation - Community A	ctiv Total	5,651.84	4,183.21	6,018.30	5,840.00	5,990.00		

Comm	5839 Community Activity	Revenue \$13,310	# of Units	Price p/Unit	Sub TTL	FY17	FY18	Incr/(Decr)
120	Police Detail			1.00	(10)	640	640	0.0%
252	Detailed officer, 4 @ \$160 = \$640 Professional Services This funding will cover the cost of Prof	essional DJ, comedians, soun	4 d	160	640 4,500	4,500	4,500	0.0%
270	engineers and other applicable professi Program Materials Associated costs.	onals.			850	700	850	17.6%
	Summary Salary & Benefits Operating Budget					640 5,200	640 5,350	0.0% 2.8%
	Total				-	5,840	5,990	2.5%

Run: 10/14/16 12:01PM		FY18 Dept Head Budget Town of Hudson, NH								
		1 FY14 Actuals As of June 2014	2 FY15 Actuals As of June 2015	3 FY16 Actuals As of June 2016	4 FY17 Budget As of June 2017	5 FY18 Dept Head Budget				
5877 IT - Recreation										
01-4520-5877-215-000	IT- Recreation, Software	0.00	300.00	300.00	300.00	200.00				
01-4520-5877-269-000	IT - Recreation Software Mtce	0.00	390.00	408.00	390.00	400.00				
01-4520-5877-303-000	IT - Recreation Other Office Supplies	779.59	835.85	350.28	1,146.00	700.00				
01-4520-5877-403-000	IT - Recreation Small Equipment	0.00	24.67	375.00	0.00	0.00				
01-4520-5877-411-000	IT - Recreation New Computers	1,950.74	0.00	0.00	0.00	0.00				
01-4520-5877-412-000	IT - Recreation Computer Software Mtc	0.00	0.00	0.00	0.00	536.00				
IT - Recreation Total		2,730.33	1,550.52	1,433.28	1,836.00	1,836.00				

	5877 IT -Recreation	# of Units	Price p/Unit	Sub TTL	FY17	FY18	% Inc/Decr
215	Software Subscriptions AntiVirus subscription Oakwood, Commty Ctr, Sr Ctr	5	40	200	300	200	-50.0%
269	Software Maintenance ID system maint/upgrades	1	400	400	390	400	2.5%
303	Other Office Supplies printer Cartridges for Rec, incl. Senior & Youth activities			700	1,146	700	-63.7%
412	Software Online scheduling software			536	0	536	100.0%
	Summary Operating Budget				1,836	1,836	0.0%
	Total			-	1,836	1,836	0.0%

Recreation Department FY 2018 Additional Budget Requests

<u>Recreation Equipment Capital Reserve - \$5,000</u> – As part of the FY15 budget a warrant article was approved to establish a Capital Reserve Fund for improving/renovating and replacing equipment at Recreation Facilities. Request \$5000 be placed in this year's budget to be placed in the fund.

<u>Recreation Field Space Construction Capital Reserve - \$75,000</u> – As part of the FY15 budget a warrant article was approved to establish a Capital Reserve Fund for the purpose of constructing and upgrading field space for recreation programs. Request \$75,000 be placed in this year's budget to be placed in the fund.

<u>Greeley Basketball Court Lights - \$19,875</u> - Recently the basketball courts at Greeley Park were completely resurfaced to include new backboards and rims through the Recreation Department donation account. However, during construction it was noticed that the light pole was rotten and was removed for safety of the many user of the courts. Replacement cost to supply and install new steel poles with lights is estimated at \$19,875.

Run: 10/14/16 12:01PM		Page: 89 kcarpentier ReportBudgetMF					
		1 FY14 Actuals	2 FY15 Actuals	3 FY16 Actuals	4 FY17 Budget	5 FY18 Dept Head Budget	
		As of June 2014	As of June 2015	As of June 2016	As of June 2017		
5910 Insurance							
01-4196-5910-116-000	Insurance, Unemployment Ins.	1,161.99	2,342.18	6,768.38	10,000.00	5,000.00	
01-4196-5910-117-000	Insurance, Workers Comp.	184,577.00	188,233.00	214,846.00	215,000.00	248,000.00	
01-4196-5910-201-000	Insurance, Property and Liability Ins.	245,723.70	217,367.00	233,018.00	233,000.00	250,000.00	
Insurance Total		431,462.69	407,942.18	454,632.38	458,000.00	503,000.00	

Comdty	5910 - Insurance	# of Units	Price p/Unit	Sub TTL	FY17	FY18	% Change
116	Unemployment Insurance Coverage for previous personnel			5,000	10,000	5,000	-50.0%
117	Workers Comp Insurance premium for employees injured on the job. Premiums are be on estimated payroll and current rates are adjusted for the Town's claim experience. (FY17 plus 5%)	ased		248,000	215,000	248,000	15.3%
201	Property and Liability Insurance Insurance premium for coverage for the Town. (FY17 plus 5%) (Note: \$7,300 also charged to Water Fund)			250,000	233,000	250,000	7.3%
	Summary Salary and Benefits Operating Budget				0 458,000	0 503,000	<mark>0.0%</mark> 9.8%
	Total			-	458,000	503,000	9.8%

Run: 10/14/16 12:01PM		Page: 90 kcarpentier ReportBudgetMF					
		1 FY14 Actuals	2 FY15 Actuals	3 FY16 Actuals	4 FY17 Budget	5 FY18 Dept Head Budget	
		As of June 2014	As of June 2015	As of June 2016	As of June 2017		
5920 Community Grants							
01-4199-5920-259-000	Community Grants, Community Grants	96,393.00	96,893.00	90,893.00	88,026.00	88,026.00	
Community Grants Total		96,393.00	96,893.00	90,893.00	88,026.00	88,026.00	

Cmdty	5920 Community Grants	Unit	Price p/Unit	Sub TTL	FY17	FY18	% Change
259	Community Grants (see attached list) Community Grants to local area agencies	Unit	Unit Price	88,026	88,026	88,026	0.0%
	Summary Salary and Benefits Operating Budget				0 88,026	0 88,026	0.0% 0.0%
	Total			-	88,026	88,026	0.0%

		Tow	n of Hudson				
		Department 592	20 - Community G	Frants			
		•	al Year 2018				
	Fiscal Year 2016	Fiscal Year 2017	Fiscal Year 2017	Changes	Fiscal Year 2017	Fiscal Year 2018	Fiscal Year 2018
Agency	Actual Appropriation	Funds Requested	Budget Proposal	made by BOS	Approved Requests	Funds Requested	Budget Proposal
American Red Cross	\$5,000	\$5,000	\$5,000		\$5,000	\$5,000	\$5,000
Big Brothers/Big Sisters	\$3,000	\$3,000	\$3,000		\$3,000	\$3,000	\$3,000
Bridges (Rape & Assault)	\$4,000	\$6,000	\$4,000		\$4,000	\$6,000	\$4,000
CASA of NH	\$500	\$500	\$500		\$500	\$500	\$500
Child Advocacy Center	\$3,000	\$3,000	\$3,000	\$2,000	\$5,000	\$0	\$5,000 *
CHIPS	\$3,000	\$3,000	\$3,000		\$3,000	\$3,000	\$3,000
Community Council	\$9,000	\$9,000	\$9,000		\$9,000	\$79,895	\$9,000
Family Promise (Anne-Marie House)	\$3,000	\$10,000	\$3,000		\$3,000	\$0	\$3,000 *
Gateways (Area Agency of Greater Nashua)	\$2,000	\$2,000	\$2,000		\$2,000	\$2,000	\$2,000
Harbor Homes	\$3,000	\$7,500	\$3,000		\$3,000	\$7,500	\$3,000
Healthy at Home	\$600	\$3,000	\$600	(\$600)	\$0	\$0	\$0
Home Health & Hospice	\$10,000	\$18,000	\$10,000		\$10,000	\$10,000	\$10,000
Hudson Fish and Game				\$500	\$500	\$500	\$500
Keystone Hall	\$2,000	\$5,000	\$2,000		\$2,000	\$5,000	\$2,000
Lamprey Health (Nashua Health Center)	\$8,000	\$8,000	\$8,000	(\$8,000)	\$0	\$8,000	\$0
The Front Door (Nashua Pastoral Care)	\$4,000	\$5,000	\$4,000		\$4,000	\$5,000	\$4,000
Nashua Soup Kitchen & Shelter	\$7,500	\$7,500	\$7,500		\$7,500	\$7,500	\$7,500
Nashua Transit (at \$5.00 rate)	\$13,691	\$13,675	\$13,691		\$13,691	\$16,173	\$13,691
Operation Troop Care				\$2,000	\$2,000	\$2,000	\$2,000
Salvation Army				\$1,000	\$1,000	\$1,000	\$1,000
St. Joseph Community Services	\$3,835	\$10,320	\$3,835		\$3,835	\$11,520	\$3,835
St. John XXIII Food Pantry	\$5,000	\$5,000	\$5,000	\$1,000	\$6,000	\$6,000	\$6,000
Southern NH HIV/AIDS Task Force	\$767	\$1,000	\$767	(\$767)	\$0	\$0	\$0
Total Community Grants	\$90,893	\$125,495	\$90,893	(\$2,867)	\$88,026	\$179,588	\$88,026
* Did not submit a funding request							

Run: 10/14/16 12:01PM		FY18 Dept Head Budget Town of Hudson, NH							
		1 FY14 Actuals	2 FY15 Actuals	3 FY16 Actuals	4 FY17 Budget	5 FY18 Dept Head Budget			
		As of June 2014	As of June 2015	As of June 2016	As of June 2017	2			
5930 Patriotic Purposes									
01-4583-5930-260-000	Patriotic Purposes, Patriotic Purposes	5,600.00	5,600.00	4,745.35	5,600.00	5,600.00			
Patriotic Purposes Total		5,600.00	5,600.00	4,745.35	5,600.00	5,600.00			

Cmdty	5930 Patriotic Purposes	Unit	Price p/Unit	Sub TTL	FY17	FY18	% Change
		Unit	Unit Price				
260	Patriotic Purposes				5,600	5,600	0.0%
	Contribution to American Legion for Memorial Day Observance & Parade			1,500			
	Contribution for Old Home Days			1,600			
	Contribution for Old Home Days Fireworks			2,500			
	Summary						
	Salary and Benefits				0	0	0.0%
	Operating Budget				5,600	5,600	0.0%
	Total			-	5,600	5,600	0.0%

Run: 10/14/16 12:01PM		Page: 92 kcarpentier _{ReportBudgetMF}					
		1 FY14 Actuals	2 FY15 Actuals	3 FY16 Actuals	4 FY17 Budget	5 FY18 Dept Head Budget	
		As of June 2014	une 2014 As of June 2015 As of June 2016		As of June 2017		
5940 Non-Departmental - O	ther						
01-4199-5940-208-000	Other Expenses, Telephone	26,693.87	27,449.44	29,527.90	27,000.00	30,000.00	
01-4199-5940-221-000	Other Expenses, Equipment Rental	1,728.71	2,421.74	2,066.62	1,800.00	2,100.00	
01-4199-5940-238-000	Other Expenses, Postage	840.59	705.50	713.41	1,000.00	750.00	
01-4199-5940-298-000	Other Expenses, Contingency	2,200.00	0.00	0.00	75,000.00	75,000.00	
01-4199-5940-304-000	Other Expenses, Gas & Diesel Conting	0.00	0.00	0.00	25,000.00	0.00	
01-4199-5940-403-000	Other Expenses, Sm. Equipment	0.00	3,001.00	0.00	0.00	0.00	
01-4199-5940-450-000	Other Expenses, Capital Reserve	101,852.00	60,000.00	60,000.00	60,000.00	60,000.00	
Non-Departmental - Other	Fotal	133,315.17	93,577.68	92,307.93	189,800.00	167,850.00	

Comdty	5940 - Other Expenses	# of Units	Price p/Unit	Sub TTL	FY17	FY18	% Change
208	Telephone Telephone Service (AT&T, BayRing Communications, Fairpoint)			30,000	27,000	30,000	11.1%
221	Equipment Rental Annual cost for maintenance of postage meter.			2,100	1,800	2,100	16.7%
238	Postage Annual cost for postage supplies of postage meter.			750	1,000	750	-25.0%
298	Contingency Board of Selectmen contingency account for unplanned expenses/emergencies.			75,000	75,000	75,000	0.0%
304	Gas and Diesel Contingency Board of Selectmen contingency account for gas and diesel fuel.			0	25,000	0	100.0%
450	Capital Reserve Fund Funding for the Employees Earned Time Trust Fund. This fund is used to pay accrued Earned Time upon termination from Town employment based on union contract agreements.			60,000	60,000	60,000	0.0%
	Summary Salary and Benefits Operating Budget				0 189,800	0 167,850	<mark>0.0%</mark> -11.6%
	Total			-	189,800	167,850	-11.6%

Town of Hudson, NH Employees' Earned Time Analysis

<u>Rollforward</u>

As of June 30, 2016 Fiscal Year 2017 Funding	574,768 60,000
Projected FY17 Balance (before any payouts) Estimated % Funded	634,768 35%
Percent Funded	
As of June 30, 2016 Compensated Absence Liability Capital Reserve Fund Balance Percent Funded	1,811,736 574,768 32%
As of June 30, 2015 Compensated Absence Liability Capital Reserve Fund Balance Percent Funded	1,617,640 514,853 32%
As of June 30, 2014 Compensated Absence Liability Capital Reserve Fund Balance Percent Funded	1,474,410 459,927 31%
As of June 30, 2013 Compensated Absence Liability Capital Reserve Fund Balance Percent Funded	1,498,001 408,962 27%
As of June 30, 2012 Compensated Absence Liability Capital Reserve Fund Balance Percent Funded	1,550,010 337,639 22%

Run: 10/14/16 12:01PM	FY1	Page: 93 kcarpentier ReportBudgetMF				
	1 FY14 Actuals	2 FY15 Actuals	3 FY16 Actuals	4 FY17 Budget	5 FY18 Dept Head Budget	
	As of June 2014	As of June 2015	As of June 2016	As of June 2017		
5960 Hydrant Rental						
01-4220-5960-255-000 Hydrant Rental	276,970.44	276,970.44	276,970.44	277,000.00	277,000.00	
Hydrant Rental Total	276,970.44	276,970.44	276,970.44	277,000.00	277,000.00	

Cmdty	5960 - Hydrant Rental	Unit	Price p/Unit	Sub TTL	FY17	FY18	% Change
		Unit	Unit Price				
255	Hydrant Rental			277,000	277,000	277,000	0.0%
	Summary						
	Salary and Benefits				0	0	0.0%
	Operating Budget				277,000	277,000	0.0%
	Total			-	277,000	277,000	0.0%

Run: 10/14/16 12:01PM		Page: 94 kcarpentier ReportBudgetMF					
		1 FY14 Actuals	2 FY15 Actuals	3 FY16 Actuals	4 FY17 Budget	5 FY18 Dept Head Budget	
		As of June 2014	As of June 2015	As of June 2016	As of June 2017		
5970 Solid Waste							
01-4321-5970-217-000	Soild Waste, Association Dues	0.00	0.00	11,395.00	11,395.00	11,395.00	
01-4321-5970-242-000	Solid Waste, Collection	1,459,684.61	1,486,764.16	1,506,624.39	1,545,000.00	1,545,000.00	
01-4321-5970-340-000	Solid Waste, Small Oper Materials	709.10	479.00	0.00	0.00	0.00	
Solid Waste Total		1,460,393.71	1,487,243.16	1,518,019.39	1,556,395.00	1,556,395.00	

Comdty	5970 Solid Waste Contract	# of Units	Price p/Unit	Sub TTL	FY17	FY18	% Change
1XX	Salary and Benefits			0	0	0	0.0%
217	Association Dues Transfer from 5555-217, Nashua Solid Waste Management District dues including the household Hazardous Waste Collection Program.			11,395	11,395	11,395	0.0%
242	Solid Waste/Recycling To continue the Solid Waste and Recycling Program			1,545,000	1,545,000	1,545,000	0.0%
	Summary Salary and Benefits Operating Budget				0 1,556,395	0 1,556,395	<mark>0.0%</mark> 0.0%
	Total			-	1,556,395	1,556,395	0.0%

Town of Hudson Sewer Utility Revenue Estimate Fiscal Year 2018 Budget

4180	Interest on Sewer Utility	\$20,000	
4181	Sewer Betterment Interest	\$800	
4182	Sewer Capital Assessment Interest	\$50	
4612	Grants - Ottarnic Pond Project	\$21,816	
4702	Bank Charges	(\$4,000)	
4750	Belknap Betterment Assessment	\$0	
4754	Glen Dr Betterment Assessment	\$63,000	
4773	Otarnic Pond Betterment Assessment	\$27,605	
4780	Sewer Base Charges	\$545,000	
4781	Sewer Consumption Charges	\$583,742	
4782	Sewer Capital Assessment	\$50,000	
4783	Sewer Capital Assessment Other Charges	\$500	
4922	From Capital Reserve Fund	\$600,000	partial reimbursement of 5564-608 & 5564-624
Fiscal Year 2018 Budget	Total Projected Sewer Revenue	\$1,908,513	-

Run: 10/14/16 12:01PM		FY1	8 Dept Hea Town of Huds	0			Page: 9 kcarpentier ReportBudgetMF
		1 FY14 Actuals	2 FY15 Actuals	3 FY16 Actuals	4 FY17 Budget	5 FY18 Dept Head Budget	
		As of June 2014	As of June 2015	As of June 2016	As of June 2017	Dudget	
Sewer Fund							
5561 Sewer - Billing/Collec	tion						
02-4326-5561-101-000	Sewer - Billing/Coll., Salaries FT	41,288.01	42,531.20	49,695.20	43,805.00	45,572.00	
02-4326-5561-103-000	Sewer - Billing/Coll, Salaries Temp.	1,598.48	860.72	0.00	3,074.00	3,500.00	
02-4326-5561-105-000	Sewer - Billing/Coll, Salaries OT	602.94	651.84	363.29	1,000.00	1,183.00	
02-4326-5561-108-000	Sewer - Billing/Coll, Fica	3,207.89	3,050.24	3,535.34	3,663.00	3,845.00	
02-4326-5561-112-000	Sewer - Billing/Coll, State Retirement	4,511.50	4,654.11	5,591.71	5,005.00	5,321.00	
02-4326-5561-122-000	Sewer - Billing/Coll, Ins.Benefits	23,406.56	18,708.46	16,723.82	17,330.00	17,340.00	
02-4326-5561-214-000	Sewer - Billing/Coll, Ads	119.00	0.00	0.00	0.00	0.00	
02-4326-5561-216-000	Sewer - Billing/Coll, Deeds/Legal Doc	784.73	923.53	1,024.05	1,000.00	1,000.00	
02-4326-5561-228-000	Sewer - Billing/Coll, Audit	2,000.00	2,200.00	2,200.00	2,200.00	2,200.00	
02-4326-5561-233-000	Sewer - Billing/Coll, Mileage Reim.	0.00	0.00	0.00	25.00	25.00	
02-4326-5561-237-000	Sewer - Billing/Coll,Training	0.00	0.00	180.90	100.00	100.00	
02-4326-5561-238-000	Sewer - Billing/Coll, Postage	11,926.67	11,988.03	13,093.13	16,000.00	16,000.00	
02-4326-5561-252-000	Sewer - Billing/Coll, Services	3,412.64	4,060.40	3,800.71	6,000.00	6,000.00	
02-4326-5561-268-000	Sewer - Billing/Coll, Investment Exp.	52,370.04	42,379.03	0.00	0.00	0.00	
02-4326-5561-269-000	Sewer - Billing/Coll. Software Mtce.	997.54	997.59	2,271.37	2,225.00	2,275.00	
02-4326-5561-272-000	Sewer - Billing/Coll, Interfund Admin Fe	40,000.00	44,000.00	44,000.00	44,000.00	44,000.00	
02-4326-5561-303-000	Sewer - Billing/Coll, Office Supplies	3,540.91	3,501.58	3,493.55	3,500.00	3,700.00	
02-4326-5561-412-000	Sewer - Billing, Software	1,195.00	0.00	0.00	0.00	0.00	
Sewer - Billing/Collection	Fotal	190,961.91	180,506.73	145,973.07	148,927.00	152,061.00	

Cmdty	5561- Sewer Billing & Collection	Unit	Unit Price Sub TTL	FY17	FY18	% Change
1XX	Salary and Benefits			73,877	76,761	3.9%
	Sewer Utility Administrative Aide & Temporary help (vacation coverage) & MUC meeting attendance		76,761	,	,	0.970
216				1 000	1 000	0.00/
216	Deeds & Legal Documents To record/release liens & notices.		1,000	1,000	1,000	0.0%
	To record/release news & notices.		1,000			
228	Audit			2,200	2,200	0.0%
	annual audit expense		2,200			
233	Mileage reimbursement			25	25	0.0%
	Expense of travel for employees		25			
237	Training			100	100	0.0%
	Training for the Administrative Aide		100			
238	Postage			16,000	16,000	0.0%
	The Utility mails out apprx. 5100 utility bills 4 x/ year (5100 x .50 x 4)		10,200	,	,	
	FY16 had over 900 properties in the sewer & Betterment lien process & over 400 certified mailings		3,400			
	betterment, IDA bills, mortgagee notices & daily correspondence		2,400			
	Note: Lien certified postage costs get recouped to the Sewer Utility by fees charged.					
252	Professional Services			6,000	6,000	0.0%
	NH Mailing Services, mortgagee research and on call consulting services		6,000			
269	Software Maintenance					
	Annual AutoCad subscription - 1 of 2 licenses		1,050	2,225	2,275	2.2%
	Sewer Utility share of Munismart annual maintenance charge		1,225			
272	Interfund Administrative Fees					
	Covers services of the Tax Collector, Finance Department, Engineering Department, Legal Counsel			44,000	44,000	0.0%
	and Town Insurance.		44,000			
303	Office Supplies			3,500	3,700	5.7%
	Perforated paper for quarterly sewer bills		900			
	Envelopes for all bills		2,000			
	Misc office supplies/ storage boxes/ toner		800			
	Summary					
	Salary & Benefits			73,877	76,761	3.9%
	Operating Budget			75,050	75,300	0.3%
	Total		-	148,927	152,061	2.1%

Town of Hudson Employee Wage & Benefit Detail Fiscal Year 2018 Budget Department 5561 Sewer Utility Administration

Employee Name	Employee Title	Annual Wages	Flex	FICA/ Medicare	Pension	Health Insurance	Dental Insurance	Life & Disability Insurance	Total Benefits	Total Wage & Benefits
FULL TIME EMPLOYI	EES									
Staffier-Sommers, Donna	Sewer Utility Clerk	\$45,572	\$0	\$3,486	\$5,186	\$15,820	\$1,031	\$489	\$17,340	\$71,584
	Total Full Time # 101	\$45,572	\$0	\$3,486	\$5,186	\$15,820	\$1,031	\$489	\$17,340	\$71,584
TEMPORARY EMPLO	YEES									
Sewer Utility	Vacation Coverage	\$3,500	\$0	\$268	\$0	\$0	\$0	\$0	\$0	\$3,768
	Total Temporary # 103	\$3,500	<u>\$0</u>	\$268	\$0	\$0	<u>\$0</u>	\$0	\$0	\$3,768
OVERTIME										
Sewer Utility	Overtime	\$1,183	\$0	\$91	\$135	\$0	\$0	\$0	\$0	\$1,408
	Total Overtime # 105	\$1,183	<u>\$0</u>	<u>\$91</u>	\$135	<u>\$0</u>	<u>\$0</u>	<u>\$0</u>	<u>\$0</u>	\$1,408
TOTAL 5561		\$50,255	\$0	\$3,845	\$5,321	\$15,820	\$1,031	\$489	\$17,340	\$76,760

Run: 10/14/16 12:01PM			Page: 9 kcarpentier ReportBudgetMF				
		1 FY14 Actuals	2 FY15 Actuals	3 FY16 Actuals	4 FY17 Budget	5 FY18 Dept Head Budget	
		As of June 2014	As of June 2015	As of June 2016	As of June 2017	Buugei	
5562 Sewer - Operations/M	laint						
02-4326-5562-101-000	Sewer - Oper/Maint, Salaries FT	171,169.57	179,541.68	188,549.41	176,670.00	171,965.00	
02-4326-5562-105-000	Sewer - Oper/Maint, Salaries OT	2,926.58	4,364.56	2,217.59	10,300.00	10,300.00	
02-4326-5562-107-000	Sewer - Oper/Maint, Standby	3,040.00	2,520.00	3,778.00	3,380.00	3,380.00	
02-4326-5562-108-000	Sewer - Oper/Maint, Fica	13,673.90	14,507.79	15,235.19	15,380.00	15,610.00	
02-4326-5562-112-000	Sewer - Oper/Maint, State Retirement	19,076.87	20,058.18	21,602.26	21,262.00	21,119.00	
02-4326-5562-121-000	Sewer - Oper/Maint, Flex Cash Benefits	10,242.22	10,700.56	11,229.34	10,700.00	18,413.00	
02-4326-5562-122-000	Sewer - Oper/Maint, Insurance Benefits	40,887.36	47,467.88	44,845.87	46,767.00	33,415.00	
02-4326-5562-203-000	Sewer - Oper/Maint, Sm. Equip Repairs	14,981.43	8,477.20	3,807.34	7,000.00	14,000.00	
02-4326-5562-206-000	Sewer - Oper/Maint, Electricity	25,932.91	23,672.73	25,277.08	30,000.00	30,000.00	
02-4326-5562-207-000	Sewer - Oper/Maint, Water and Sewer	2,492.94	2,417.04	2,413.74	2,600.00	2,600.00	
02-4326-5562-208-000	Sewer - Oper/Maint, Telephone	9,170.32	5,830.25	5,340.91	6,000.00	6,500.00	
02-4326-5562-213-000	Sewer - Oper/Maint, Fire Alarm Maint	1,500.00	2,027.47	1,621.50	2,500.00	2,500.00	
02-4326-5562-221-000	Sewer - Oper/Maint, Equip Rental	9,000.00	11,183.33	11,125.00	11,000.00	11,000.00	
02-4326-5562-235-000	Sewer - Oper/Maint, Registration Fees	115.00	155.00	400.00	500.00	500.00	
02-4326-5562-238-000	Sewer - Oper/Maint, Postage	1.84	0.00	24.41	0.00	0.00	
02-4326-5562-239-000	Sewer - Oper/Maint, Sewage Treatmen	364,764.36	499,762.18	492,430.80	500,000.00	500,000.00	
02-4326-5562-241-000	Sewer - Oper/Maint, Printing	125.00	0.00	0.00	200.00	200.00	
02-4326-5562-244-000	Sewer - Oper/Maint, Medical Exams	241.00	0.00	494.00	400.00	400.00	
02-4326-5562-252-000	Sewer - Oper/Maint, Prof. Services	2,965.12	5,125.85	9,108.96	8,400.00	8,400.00	
02-4326-5562-310-000	Sewer - Oper/Maint, Gravel	209.93	0.00	414.16	500.00	500.00	
02-4326-5562-311-000	Sewer - Oper/Maint, Stone	643.98	1,399.05	511.74	550.00	550.00	
02-4326-5562-312-000	Sewer - Oper/Maint, Sand	1,199.09	0.00	111.60	550.00	550.00	
02-4326-5562-313-000	Sewer - Oper/Maint, Manhole Structure	1,212.00	421.00	4,263.78	2,000.00	2,000.00	
02-4326-5562-314-000	Sewer - Oper/Maint, Grates/Frames/Co	3,498.92	3,394.58	5,475.40	7,000.00	7,000.00	

Run: 10/14/16 12:01PM			Page: 97 kcarpentier						
		1 FY14 Actuals		FY15 FY16 Actuals Actuals		5 FY18 Dept Head Budget	ReportBudgetMF		
		As of June 2014	As of June 2015 As of June 2016 As		ne 2014 As of June 2015 As of June 2016 As of June 2017		As of June 2017	Baagot	
02-4326-5562-315-000	Sewer - Oper/Maint, Pipe and Fabris	580.00	70.40	0.00	1,000.00	1,000.00			
02-4326-5562-318-000	Sewer - Oper/Maint, Film	79.94	0.00	75.00	300.00	300.00			
02-4326-5562-319-000	Sewer - Oper/Maint, Uniform Purchases	2,478.08	1,682.25	1,838.94	2,300.00	2,300.00			
02-4326-5562-323-000	Sewer - Oper/Maint, Sewage Chemical:	10,341.54	15,000.00	15,000.00	16,000.00	16,000.00			
02-4326-5562-340-000	Sewer - Oper/Maint, Sm. Oper. Mtls	7,562.89	6,547.77	8,116.72	5,000.00	5,000.00			
02-4326-5562-401-000	Sewer - Oper/Maint, Lg Operating Equi	9,741.36	8,948.00	8,948.00	8,948.00	17,000.00			
02-4326-5562-403-000	Sewer - Oper/Maint, Small Equip	17,866.90	12,298.17	20,644.72	10,168.00	29,250.00			
02-4326-5562-404-000	Sewer - Oper/Maint, Trucks	26,642.43	26,642.43	26,642.43	0.00	0.00			
02-4326-5562-410-000	Sewer - Oper/Maint, Sewer Rpr/Maint	28,032.47	12,942.30	21,205.52	8,700.00	8,700.00			
02-4326-5562-450-000	Sewr - Oper/Maint, Capital Reserve Fur	15,000.00	15,000.00	15,000.00	15,000.00	15,000.00			
Sewer - Operations/Maint 1	Total	817,395.95	942,157.65	967,749.41	931,075.00	955,452.00			

Comm	5562 Sewer Operations & Maintenance #of	Units Price p/Unit	Sub TTL	FY17	FY18	% Change
1XX's	Salaries and Benefits		274,202	284,461	274,202	-3.6%
203	Small Equipment Repairs Hoses, bearing, seals, valves, plugs, electrical system items for the pumping stations. Replace flow recorder.		14,000	7,000	14,000	100.0%
206	Electricity For five pump stations and flume.		30,000	30,000	30,000	0.0%
207	Water Water at the pump station and for flushing service lines.		2,600	2,600	2,600	0.0%
208	Telephone For telephone services/alarms at five pump stations and flume. For cellular service to laptop used for sewer GIS layers		6,000 500	6,000	6,500	8.3%
213	Alarm Maintenance Maintenance and repair of pump stations alarm systems.		2,500	2,500	2,500	0.0%
221	Equipment Rental Rental of tools, specialty equipment, to do sewerage work. This line item include rental fee of \$225. for usage of a sewer manhole within the Boston & Maine Railroad property.		11,000	11,000	11,000	0.0%
235	Registration Fees Safety and training seminars.		500	500	500	0.0%
239	Sewage Treatment Payment to the City of Nashua, for sewage treatment.		500,000	500,000	500,000	0.0%
241	Printing Business cards, forms and pump station flow charts.		200	200	200	0.0%
244	Medical Exams To comply with Federal law requiring a drug and alcohol testing program for all commerical vehicle drivers, and for pre-employment physic	al.	400	400	400	0.0%
252	Other Professional Service Monitoring of restaurants -to cover cost of random inspections and		8,400	8,400	8,400	0.0%

	waste water sampling. Sewer pump station generator load bank testing, once every 3 years.				
310	Gravel	500	500	500	0.0%
	For sewer system repairs.				
311	Stone	550	550	550	0.0%
	For sewer system repairs.				
312	Sand	550	550	550	0.0%
	For sewer system repairs.				
313	Manhole Structures	2,000	2,000	2,000	0.0%
	Replacement, as needed.		,	,	
314	Frames & Covers	7,000	7,000	7,000	0.0%
	Replacement, as needed.	,	,	,	
315	Ріре	1,000	1,000	1,000	0.0%
	Replacement, as needed.	,	,	,	
318	Film	300	300	300	0.0%
	Compact discs and video tapes to document sewer problems and projects.				
319	Uniform Purchases	2,300	2,300	2,300	0.0%
	40% of uniforms and boot allowance, 60% paid by Drain Division cost				
	center.				
323	Sewer Chemicals	16,000	16,000	16,000	0.0%
	Acids, degreaser, enzymes, lift station solvent, odor control, rust cleaner, and liquid tracing dyes.				
340	Small Oper. Materials	5,000	5,000	5,000	0.0%
	Brick, cement, water, plugs, concrete blocks, ladder, manhole lifting	2,000	2,000	2,000	0.070
	hooks, hand tools spray paint etc.				
401	Large Operating Equipment	17,000	8,948	17,000	90.0%
	This is the 1st year of 5 year lease purchase for Excavator, \$17,000. The cost is being shared between 5552 Streets, 5554 Drains, and 5562				
	The cost is being shared between 5552 breeds, 5554 Drains, and 5562				
403	Small Equipment	29,250	10,168	29,250	187.7%
	This will allow continued leases purchase of five pick up trucks.	27,200	10,100	,0	10/.//0

	This is the 5th of a 5 year lease purchase. With the cost split as follows. 5552-403,5554-403 and 5562-403, (\$10,250) Flatbed Truck purchase (\$19,000) with cost split to 5554-403.				
404	Trucks	0	0	0	0.0%
410	Sewer Repair/Maintenance For emergency repairs and maintenance to correct sanitary sewer problems, such as; infiltration, obstructed and broken sewer lines. The reduction of clear water infiltration and inflow into the sewer system will minimize the billing costs to Hudson ;by City of Nashua, for sewage treatment. Also repair and /or replacement of failed lateral services, per the Sewer Use Ordinance.	8,700	8,700	8,700	0.0%
450	Oper/Maint. Capital Reserve Fund Ten year reserve account to finance next vactor truck. Current one is being used 50/50 Drain/Sewer. Summary Salary and Benefits Operating Budget	15,000	15,000 284,461 646,616	15,000 274,202 681,250	0.0% -3.6% 5.4%
	Total	-	931,077	955,452	2.6%

Town of Hudson Employee Wage & Benefit Detail Fiscal Year 2018 Budget Department 5562 Sewer Operations

Employee Name	Employee Title	Annual Wages	Flex	FICA/ Medicare	Pension	Health Insurance	Dental Insurance	Life & Disability Insurance	Total Benefits	Total Wage & Benefits
FULL TIME EMPLOY	YEES									
Buxton, Michael	Truck Driver/Laborer	\$42,952	\$6,718	\$3,800	\$4,888	\$0	\$533	\$454	\$987	\$59,345
Costa, Matthew	Truck Driver/Laborer	\$52,002	\$0	\$3,978	\$5,918	\$21,357	\$1,876	\$550	\$23,783	\$85,681
Demanche, Jon	Truck Driver/Laborer	\$42,952	\$0	\$3,286	\$4,888	\$21,873	\$0	\$454	\$22,326	\$73,452
Desrochers, Derek	Truck Driver/Laborer	\$55,931	\$12,429	\$5,230	\$6,365	\$0	\$1,876	\$588	\$2,464	\$82,419
Dionne, Eric	Equipment Operator	\$55,931	\$0	\$4,279	\$6,365	\$21,357	\$1,876	\$588	\$23,821	\$90,396
Forrence, Jess	Highway Dept Supervisor	\$92,534	\$10,593	\$7,889	\$10,530	\$0	\$0	\$766	\$756	\$122,303
Greenwood, Timothy	Truck Driver/Laborer	\$47,778	\$2,612	\$3,855	\$5,437	\$7,910	\$533	\$522	\$8,965	\$68,647
Siteman, Michael	Truck Driver/Laborer	\$39,832	\$13,679	\$4,094	<u>\$4,533</u>	\$0	\$0	\$435	\$435	\$62,573
At 40%	Total Full Time # 101	\$171,965	\$18,413	\$14,564	\$19,570	\$28,999	\$2,678	\$1,742	\$33,415	\$257,926
OVERTIME										
Sewer Operations	Overtime	\$10,300	\$0	\$788	\$1,172	\$0	\$0	\$0	\$0	\$12,260
	Total Overtime # 105	\$10,300	<u>\$0</u>	\$788	\$1,172	\$0	<u>\$0</u>	<u>\$0</u>	\$0_	\$12,260
STANDBY PAY										
Sewer Operations	Standby Pay	\$3,380	\$0	\$259	\$378	\$0	\$0	\$0	\$0	\$4,016
	Total Standby # 107	\$3,380	<u>\$0</u>	\$259	\$378	\$0	<u>\$0</u>	<u>\$0</u>	<u>\$0</u>	\$4,016
TOTAL 5562 Fiscal Year 2018 Budg	get	\$185,645	\$18,413	\$15,610	\$21,119	\$28,999	\$2,678	\$1,742	\$33,415	\$274,202

Run: 10/14/16 12:01PM		Page: 9 kcarpentie ReportBudgetMF					
		1 FY14 Actuals			4 FY17 Budget	5 FY18 Dept Head Budget	
		As of June 2014	As of June 2015	As of June 2016	As of June 2017	2 0 0 g 0 1	
5564 Sewer - Capital Projec	ts						
02-4326-5564-608-000	Sewer - Const , Pump Station	0.00	0.00	0.00	0.00	315,000.00	
02-4326-5564-624-000	Sewer - Const, Nashua STP	97,257.50	244,511.21	459,522.35	360,000.00	425,000.00	
02-4326-5564-625-000	Sewer - Const, Inflow/Infiltration Study	0.00	26,814.29	38,793.76	25,000.00	25,000.00	
02-4326-5564-651-000	Winnhaven Drive	0.00	0.00	12,638.82	21,000.00	21,000.00	
02-4326-5564-656-000	Melendy Rd	5,400.00	27,088.67	0.00	0.00	0.00	
02-4326-5564-657-000	Tessier Street	0.00	0.00	8,733.05	0.00	0.00	
02-4326-5564-658-000	Travers Street	0.00	0.00	0.00	15,000.00	15,000.00	
Sewer - Capital Projects To	tal	102,657.50	298,414.17	519,687.98	421,000.00	801,000.00	

Comm	5564 Sewer - Capital Projects	# of Units	Price p/Unit	Sub TTL	FY17	FY18	% Change
608	Construction, Pump Station			315,000		315,000	100.0%
624	Nashua STP			515,000	360,000	425,000	18.1%
	Annual cost of Hudson's share of bond payments for the sludge digester, dewatering upgrade & secondary clarifier / aeration blowers; in addition to Hudson's share of treatment plant capital projects.			425,000			
625	Inflow/infiltration Study To hire outside specialty contractors to gel lines to seal cracks in pipes/manholes to prevent infiltration of ground water into the sewer system and eventually the treatment plant.			25,000	25,000	25,000	0.0%
651	Winnhaven Drive By St. Mary's Bank \$15,000 with \$6,000 for ledge. Replacement of existing sewer line per on going sewer program.			21,000	21,000	21,000	0.0%
625	Travers Street Replacement of existing sewer line per on going sewer program.			15,000	15,000	15,000	0.0%
	Summary Salary and Benefits Operating Budget				421,000	801,000	0.0% 90.3%
	Total			-	421,000	801,000	90.3%

Town of Hudson Water Utility Revenue Estimate Fiscal Year 2018

4390	Rental Fee Private Hydrants	\$58,000
4391	Rental Fee Public Hydrants	\$78,000
4392	Public Fire Protection	\$220,000
4394	Backflow Testing Fees	\$33,000
4395	Water Hook-Up Fee	\$30,000
4396	Water Service Fee	\$11,000
4397	Shut Off / Reconnect Fee	\$8,000
4702	Bank Charges	-\$11,000
4790	Base Charge (Meter)	\$910,000
4791	Water Consumption	\$1,760,410
4792	Fire Access Charge	\$197,000
4793	Other Income	\$2,000
4794	Interest on Delinquent Accounts	\$8,000
4795	Interest on Water Checking	\$0
4799	Water Sales to Pennichuck	\$215,000
4922	From Capital Reserve Funds	\$450,000
4999	Use of Fund Balance	\$167,000
Total Proj	ected Water Revenue	\$4,136,410

Run: 10/14/16 12:01PM		FY1	8 Dept Hea Town of Huds	0			Page: 99 kcarpentier
		1 FY14 Actuals	2 FY15 Actuals	3 FY16 Actuals	4 FY17 Budget	5 FY18 Dept Head Budget	
		As of June 2014	As of June 2015	As of June 2016	As of June 2017	Dudgot	
Vater Fund							
5591 Water - Admin							
03-4332-5591-101-000	Water - Admin, Salaries Full Time	32,432.44	34,187.59	34,906.70	34,154.00	38,799.00	
03-4332-5591-102-000	Water - Admin, Salaries Part Time	23,994.95	24,622.49	27,103.08	26,272.00	28,453.00	
03-4332-5591-105-000	Water - Admin, Overtime	304.49	178.54	203.20	887.00	1,020.00	
03-4332-5591-108-000	Water - Admin, Fica	4,855.04	4,909.65	5,165.74	5,336.00	5,868.00	
03-4332-5591-112-000	Water - Admin, State Retirement	3,464.79	3,570.75	3,913.34	3,815.00	4,415.00	
03-4332-5591-121-000	Water - Admin, Flex Cash Benefits	8,257.19	8,435.44	8,597.66	8,435.00	8,435.00	
03-4332-5591-122-000	Water - Admin, Insurance Benefits	12,008.40	10,364.60	11,126.08	11,406.00	11,423.00	
03-4332-5591-201-000	Water - Admin, Prop.and Liability Ins	7,300.00	7,300.00	7,300.00	7,300.00	7,300.00	
03-4332-5591-214-000	Water - Admin, Notices	119.00	0.00	0.00	0.00	0.00	
03-4332-5591-217-000	Water - Admin, Association Dues/Fees	50.00	0.00	0.00	0.00	0.00	
03-4332-5591-218-000	Water - Admin, Legal Fees	40,724.93	19,987.34	8,129.62	3,600.00	3,600.00	
03-4332-5591-228-000	Water - Admin, Audit	4,000.00	4,400.00	4,400.00	4,400.00	4,400.00	
03-4332-5591-237-000	Water - Admin, Training	0.00	0.00	0.00	200.00	200.00	
03-4332-5591-238-000	Water - Admin, Postage	38,615.02	37,903.24	37,991.79	38,220.00	38,220.00	
03-4332-5591-268-000	Water - Admin, Investment Expenses	0.00	10,295.06	0.00	0.00	0.00	
03-4332-5591-269-000	Water - Admin, Software Mtce	997.54	997.59	2,871.37	2,225.00	2,225.00	
03-4332-5591-272-000	Water - Admin, Interfund Admin Fees	60,000.00	66,000.00	66,000.00	66,000.00	66,000.00	
03-4332-5591-303-000	Water - Admin, Office Supplies	8,187.78	12,124.07	10,307.88	12,000.00	12,000.00	
03-4332-5591-411-000	Water - Admin, Computer Equipment	975.37	0.00	0.00	0.00	0.00	
03-4332-5591-412-000	Water - Admin, Computer Sftwre	1,195.00	0.00	0.00	0.00	0.00	
Water - Admin Total		247,481.94	245,276.36	228,016.46	224,250.00	232,358.00	

Comdty	5591 Water Administration	Sub TTL	FY17	FY18	% Change
1XX	Salary and Benefits		90,304	98,414	9.0%
1717	Salaries and benefits for the full time and part time Water Utility	98,414	20,204	<i>,</i> ,,,,,,,,,,,,,,,,,,,,,,,,,,,,,,,,,,,	2.070
	Clerks. These positions are in the Admin & Support Union.	,,,,,,,,,,,,,,,,,,,,,,,,,,,,,,,,,,,,,,,			
201	Property & Liability Insurance		7,300	7,300	0.0%
	Annual property & liability insurance premium for Water Utility	7,300			
218	Legal Fees		3,600	3,600	0.0%
-10	Legal expenses associated with the water utility. Estimated at \$300/ month.	3,600	2,000	2,000	0.070
		, ,			
228	Audit		4,400	4,400	0.0%
	Annual Town Audit with Plodzik & Sanderson for the Water Fund.	4,400			
	(includes 10% increase)				
237	Training		200	200	0.0%
	2 classes	200			
238	Postage		38,220	38,220	0.0%
230	12 monthly water billings @ 6,500 at .49 each	38,220	30,220	30,220	0.0%
	12 monting water onnings @ 0,500 at .47 caen	56,220			
269	Software Maintenance		2,225	2,225	0.0%
	Auto CAD subscription	1,000			
	Utility Billing Module	1,225			
272	Interfund Admin Fees		66,000	66,000	0.0%
	Charges from the General Fund for labor and services performed by	66,000	00,000	00,000	0.070
	non Utility employees.				
303	Office Supplies		12,000	12,000	0.0%
303	77,400 water bills & envelopes for monthly billings.	11,000	12,000	12,000	0.0%
	Other miscellaneous supplies.	1,000			
	Other miscentaleous supplies.	1,000			
	Summary		00 20 4	00 41 4	0.00/
	Salary and Benefits Operating Budget		90,304 133,945	98,414 133,945	9.0% 0.0%
	Operating budget		133,943	100,945	0.0%
	Total	-	224,249	232,359	3.6%

Town of Hudson Employee Wage & Benefit Detail Fiscal Year 2018 Budget Department 5591 Water Utility Administration

Employee Name	Employee Title	Annual Wages	Flex	FICA/ Medicare	Pension	Health Insurance	Dental Insurance	Life & Disability Insurance	Total Benefits	Total Wage & Benefits
FULL TIME EMPLO	DYEES									
Marquez, Valerie	Water Utility Clerk	\$38,799	\$8,435	\$3,613	\$4,415	\$10,498	\$533	\$392	\$11,423	\$66,686
	Total Full Time # 101	\$38,799	\$8,435	\$3,613	\$4,415	\$10,498	\$533	\$392	\$11,423	\$66,686
PART TIME EMPLO	PART TIME EMPLOYEES									
Barbara O'Brien	Water Clerk	\$28,453	\$0	\$2,177	\$0	\$0	\$0	\$0	\$0	\$30,630
	Total Part Time #102	\$28,453	\$0	\$2,177	<u>\$0</u>	<u>\$0</u>	<u>\$0</u>	\$0	<u>\$0</u>	\$30,630
OVERTIME										
Water Utility	Vacation Coverage	\$1,020	\$0	\$78	\$0	\$0	\$0	\$0	\$0	\$1,098
	Total Overtime # 105	\$1,020	<u>\$0</u>	\$78	<u>\$0</u>	<u>\$0</u>	<u>\$0</u>	\$0	<u>\$0</u>	\$1,098
TOTAL 5591		\$68,272	\$8,435	\$5,868	\$4,415	\$10,498	\$533	\$392	\$11,423	\$98,414

Run: 10/14/16 12:01PM		FY1	8 Dept Hea Town of Huds	0			Page: 10 kcarpentier ReportBudgetMF
		1 FY14 Actuals	2 FY15 Actuals	3 FY16 Actuals	4 FY17 Budget	5 FY18 Dept Head Budget	
		As of June 2014	As of June 2015	As of June 2016	As of June 2017	Dudgot	
5592 Water - Operation/Mai	int						
03-4332-5592-105-000	Water - Oper/Maint, Salaries OT	684.25	121.01	453.77	3,221.00	3,462.00	
03-4332-5592-108-000	Water - Oper/Maint, FICA,Medi Taxes	52.06	9.26	9.28	246.00	265.00	
03-4332-5592-112-000	Water - Oper/Maint, State Retirement	73.69	13.03	13.51	360.00	394.00	
03-4332-5592-120-000	Water - Oper/Maint, Police Detail	18,583.00	0.00	0.00	0.00	0.00	
03-4332-5592-202-000	Water - Oper/Maint, Sm.Equip Maint	51,353.08	44,610.06	66,622.93	45,000.00	50,000.00	
03-4332-5592-204-000	Water - Oper/Maint, Large Equip Maint	125,833.77	123,270.96	187,170.05	170,340.00	160,000.00	
03-4332-5592-205-000	Water - Oper/Maint, Lg. Equip Repairs	1,953.47	0.00	0.00	5,000.00	4,000.00	
03-4332-5592-206-000	Water - Oper/Maint, Electricity	65,462.07	76,592.57	68,889.02	75,000.00	75,000.00	
03-4332-5592-208-000	Water - Oper/Maint, Telephone	3,177.38	2,582.71	2,523.38	2,600.00	2,600.00	
03-4332-5592-210-000	Water - Oper/Maint, Natural Gas	2,662.10	3,499.87	1,480.69	3,500.00	3,500.00	
03-4332-5592-225-000	Water - Oper/Maint, Engineering Fees	22,172.24	39,663.62	54,381.80	45,000.00	45,000.00	
03-4332-5592-252-000	Water - Oper/Maint, Prof. Services	532,614.38	542,538.00	540,488.52	580,650.00	556,830.00	
03-4332-5592-265-000	Water - Oper/Maint, Outside Hire	19,920.00	22,000.00	5,669.00	15,500.00	15,500.00	
03-4332-5592-340-000	Water - Oper/Maint. Sm. Oper. Equip	244.60	14,039.76	11,432.48	2,000.00	5,000.00	
03-4332-5592-401-000	Water - Oper/Maint, Lg. Oper. Equip	0.00	0.00	0.00	0.00	450,000.00	
03-4332-5592-403-000	Water - Oper/Maint, Small Equip	20,306.14	22,885.15	59,374.23	34,000.00	37,500.00	
03-4332-5592-450-000	Water - Oper/Maint, Capital Reserve	185,000.00	163,200.00	190,000.00	175,000.00	175,000.00	
Water - Operation/Maint To	tal	1,050,092.23	1,055,026.00	1,188,508.66	1,157,417.00	1,584,051.00	

Comdty	5592 Water Operations	Sub TTL	FY17	FY18	% Change
1XX	Salary and Benefits 104/hrs @\$33.29 hr O.T. for Highway Dept personnel to support emergency repairs.	4,120	3,828	4,120	7.6%
202	Small Equipment Maintenance Change out customer's water meters. Cost of meter only.	50,000	45,000	50,000	11.1%
204	Large Equipment Maintenance Unplanned maintenance with Pennichuck Water Works.	160,000	170,340	160,000	-6.1%
205	Large Equipment Repairs Equipment repairs	4,000	5,000	4,000	-20.0%
206	Electricity Electricity at water utility booster stations in Hudson.	75,000	75,000	75,000	0.0%
208	Telephone Telephone at water utility booster stations.	2,600	2,600	2,600	0.0%
210	Natural Gas Gas heat at water utility booster stations.	3,500	3,500	3,500	0.0%
225	Engineering Services Engineering services Water Utility Consultant services on call services	30,000 15,000	45,000	45,000	0.0%
252	Other Professional Services Monthly planned maintenance contract with Pennichuck escalated by 1.5% inflation escalation clause. (\$45,717 x 1.015) x 12 months.	556,830	580,650	556,830	-4.1%

Comdty	5592 Water Operations	Sub TTL	FY17	FY18	% Change
265	Outside Hire		15,500	15,500	0.0%
	Fire Hydrant snow removal contract and generator testing to be done every 3 years	15,500			
340	Small Operating Equipment		2,000	5,000	150.0%
	Pavement, gravel, risers, covers and other miscellaneous materials	5,000			
	to support emergency and on call repairs				
401	Large Operating Equipment		0	450,000	100.0%
	Windham Road Booster Station - Install back-up generator	450,000			
	and fire pump. Funds to come from Water Utility Improvement				
	Capital Reserve Fund				
403	Small Equipment		34,000	37,500	10.3%
	Hookup 50 new water services @ \$550 each	27,500			
	Install 2 new fire hydrants @ \$5,000 each	10,000			
450	Reserves		175,000	175,000	0.0%
	Capital Reserve Funding				
	Water Capital Improvements Reserve	175,000			
	Summary				
	Salary and Benefits		3,828	4,120	7.6%
	Operating Budget		1,153,590	1,579,930	37.0%
	Total	-	1,157,418	1,584,050	36.9%

Town of Hudson Employee Wage & Benefit Detail Fiscal Year 2018 Budget Department 5592 Water Operations and Maintenance

Employee Name	Employee Title	Annual Wages	Flex	FICA/ Medicare	Pension	Health Insurance	Dental Insurance	Life & Disability Insurance	Total Benefits	Total Wage & Benefits
OVERTIME										
Water Utility	Highway Coverage	\$3,462	\$0	\$265	\$394	\$0	\$0	\$0	\$0	\$4,120
	Total Overtime # 105	\$3,462	<u>\$0</u>	\$265	\$394	<u>\$0</u>	<u>\$0</u>	<u>\$0</u>	<u>\$0</u>	\$4,120
TOTAL 5592		\$3,462	\$0	\$265	\$394	\$0	<u> </u>	\$0	\$0_	\$4,120

Run: 10/14/16 12:01PM	FY18 Dept Head Budget Town of Hudson, NH							
		1 FY14 Actuals As of June 2014	2 FY15 Actuals As of June 2015	3 FY16 Actuals As of June 2016	4 FY17 Budget As of June 2017	5 FY18 Dept Head Budget		
5593 Water - Supply								
03-4335-5593-206-000	Water - Supply, Electricity	87,020.06	84,177.46	76,487.14	87,000.00	87,000.00		
03-4335-5593-208-000	Water - Supply, Telephone	6,641.99	7,097.85	6,981.32	8,000.00	8,000.00		
03-4335-5593-210-000	Water - Supply, Natural Gas	298.65	0.00	0.00	500.00	500.00		
03-4335-5593-252-000	Water - Supply, Professional Services	139,957.50	413,036.00	398,758.03	115,000.00	20,000.00		
03-4335-5593-293-000	Water - Supply, Water from PWW	274,588.68	444,454.46	575,892.79	377,075.00	460,902.00		
03-4335-5593-401-000	Water - Supply, Large Equip	0.00	0.00	0.00	0.00	167,000.00		
03-4335-5593-411-000	Water - Supply, Computer Equipment	21,421.00	4,921.00	28,246.00	7,500.00	7,500.00		
03-4335-5593-417-000	Water - Supply, Chemicals	62,882.64	79,363.26	70,983.20	75,000.00	75,000.00		
03-4335-5593-418-000	Water - Supply, Water Comp. Prop.Tax	31,788.87	31,989.78	26,451.19	33,000.00	33,000.00		
Water - Supply Total		624,599.39	1,065,039.81	1,183,799.67	703,075.00	858,902.00		

Comdty	5593 Water Supply	Sub TTL	FY17	FY18	% Change
206	Electricity		87,000	87,000	0.0%
	Electricity to power the Dame, Ducharme and Weinstein Pump stations.	87,000			
208	Telephone		8,000	8,000	0.0%
	SCADA telephone lines at the Dame, Ducharme and Weinstein pump	8,000			
	stations. These lines are tied into the SCADA system that continually				
	monitors the water system.				
210	Natural Gas		500	500	0.0%
	Backup propane generators at the Dame, Ducharme and Weinstein pump stations.	500			
252	Other Professional Services		115,000	20,000	-82.6%
	Well Exploration within Hudson	20,000		-	
293	Water from Pennichuck		377,075	460,902	22.2%
	During periods of high demand, the utility has an agreement with	460,902	,	,	
	Pennichuck to purchase additional water to supply our customers.				
	The Town anticipates purchasing 150,000,000 gallons of water from				
	Pennichuck this year. This line item represents that cost. (Annual demand shares of \$22,800, uslumetrie shares of \$2,1248 non 100 subia fact).				
	charge of \$32,800, volumetric charge of \$2.1348 per 100 cubic feet).				
401	Large Operating Equipment		0	167,000	100.0%
	Install Weinstein Well back-up generator.	167,000			
411	Computer		7,500	7,500	0.0%
	SCADA system maintenance.	7,500	ŕ		
417	Chemicals		75,000	75,000	0.0%
	Water treatment chemicals at the Dame, Ducharme and Weinstein wells.	75,000	,	/	
	Chemicals include chlorine, C-9 and caustic acid. Water treatment				
	chemicals equal \$6,667 per month for the three (3) wells.				

Comdty	5593 Water Supply	Sub TTL	FY17	FY18	% Change
418	Water Co. Property Taxes Water Utility property payment to the Town of Litchfield (for wells).	33,000	33,000	33,000	0.0%
	Summary Salary and Benefits Operating Budget		0 703,075	0 858,902	0.0% 22.2%
	Total	-	703,075	858,902	22.2%

Run: 10/14/16 12:01PM		FY1	8 Dept Hea Town of Huds	0			Page: 102 kcarpentier ReportBudgetMF
		1 FY14 Actuals	2 FY15 Actuals	3 FY16 Actuals	4 FY17 Budget	5 FY18 Dept Head Budget	
		As of June 2014	As of June 2015	As of June 2016	As of June 2017	Budgot	
5594 Water - Debt Service	Principle						
03-4711-5594-497-000	Water - Debt Service, Principle	1,060,000.00	1,060,000.00	1,065,000.00	1,065,000.00	1,055,000.00	
03-4721-5594-498-000	Water - Debt Service, Interest	699,330.00	646,330.00	501,947.00	448,699.00	406,099.00	
Water - Debt Service Princi	iple Total	1,759,330.00	1,706,330.00	1,566,947.00	1,513,699.00	1,461,099.00	

Cmdty	5594 Water Utility Debt Service	Sub TTL	FY17	FY18	% Change
497	Principal Principal payment # 20 of 30 for water utility purchase bond Principal payment # 13 of 20 for water utility capital improvements bond	940,000 115,000	1,065,000	1,055,000	-0.9%
498	Interest Interest payment # 20 of 30 for water utility purchase bond Interest payment # 13 of 20 for water utility capital improvements bond	378,666 27,433	448,699	406,099	-9.5%
	Summary Salary and Benefits Operating Budget		0 1,513,699	0 1,461,099	-3.5%
	Total	-	1,513,699	1,461,099	-3.5%

Revenue to offset the Hudson Library Budget FY18

Revenue from fines and payments for lost and damaged books: \$10,900

Revenue from income generating equipment: \$4,000

Revenue from Trust Funds: \$100

Revenue from School for HML: \$4,960

Revenue from donations: \$11,000

Total Revenue: \$30,960

Submitted by Hudson Library Board of Trustees

October 6, 2016

Mission Statement

The mission of the George H. and Ella M. Rodgers Memorial Library is to provide residents of Hudson, NH, with enhanced opportunities for social, cultural, economic and intellectual growth, and to promote literacy through ready access to current and relevant information and a core collection of materials in a well-staffed, comfortable and safe environment.

In order to enhance the quality of life, provide lifelong learning and meet the growing needs of the members of our community, the Rodgers Memorial Library utilizes all traditional and innovative modes of library service; initiates and anticipates future modes of learning through access to technological and electronic/digital means of information access and retrieval; and makes available opportunities for one to one learning and growth for all age groups in the community.

The Library Board of Trustees adopts and declares that it will adhere to and support the Library Bill of Rights and Freedom to Read Policy and Freedom to View Statements adopted by the American Library Association.

The Rodgers Memorial Library provides a wide-ranging menu of services to the Hudson community by

- completing and implementing Strategic Plan
- protecting and preserving the inherent values of library systems which are a key part of our democratic national heritage
- supporting the long and honorable role of public libraries in the state of New Hampshire and the two-century history of the Hudson library system
- insuring effective utilization and stewardship of donated funds dedicated to Library development and growth
- providing a center for community activity based on skill acquisition, intellectual and social development of individuals and groups, and economic attraction for business development
- increasing the number of resident library card holders
- accessing and using traditional and electronic resources for pleasure reading, learning, research and reference
- maintaining state of the art access to electronic and digital resources and providing training for residents in utilization of these resources
- stimulating the growth of reading and knowledge acquisition through reading programs for preschool and school age children, book clubs and study groups for young and mature readers, knowledge based group and individual programs including tutoring groups
- providing interaction and collaboration with Town and school departments and with other community libraries in the state

Challenges

Major challenges facing the Rodgers Memorial Library include

- ongoing education and advocacy to residents on behalf of the library regarding the Incredible value of a strong library system in supporting the community's educational growth and economic development and the preservation of the ideals of democracy
- ongoing fiscal challenges resulting from local budgetary concerns
- concern for just and competitive salary schedules for trained, experienced and dedicated library staff
- restriction of support from the NH State Library resulting in constriction of local databases

Run: 10/14/16 12:01PM		FY1	Page: 103 kcarpentier ReportBudgetMF				
		1 FY14 Actuals	2 FY15 Actuals	3 FY16 Actuals	4 FY17 Budget	5 FY18 Dept Head Budget	
		As of June 2014	As of June 2015	As of June 2016	As of June 2017	Budget	
ibrary Fund							
5060 Library							
04-4550-5060-101-000	Library, Salaries Full Time	364,022.67	367,086.55	372,233.24	376,501.00	374,920.00	
04-4550-5060-102-000	Library, Salaries Part Time	180,242.35	186,400.00	178,949.32	200,222.00	216,030.00	
04-4550-5060-105-000	Library, Salaries Overtime	0.00	6,020.25	5,257.18	0.00	0.00	
04-4550-5060-108-000	Library, Fica	43,218.71	44,036.18	44,153.52	46,700.00	48,186.00	
04-4550-5060-112-000	Library, State Retirement	35,744.96	35,852.46	51,137.51	42,055.00	42,666.00	
04-4550-5060-121-000	Library, Flex Cash Benefits	31,018.67	29,040.44	34,538.77	33,730.00	38,930.00	
04-4550-5060-122-000	Library, Insurance Benefits	93,846.77	96,397.34	89,148.25	90,708.00	107,245.00	
04-4550-5060-202-000	Library, Small Equip Maint	7,781.44	5,460.97	8,375.14	6,500.00	8,500.00	
04-4550-5060-203-000	Library, Small Equip Repairs	838.21	887.95	654.80	1,000.00	1,000.00	
04-4550-5060-204-000	Library, Large Equip Maint	4,616.40	3,848.81	4,515.27	3,675.00	4,500.00	
04-4550-5060-205-000	Library, Large Equip Repairs	368.26	654.00	590.14	575.00	3,200.00	
04-4550-5060-206-000	Library, Electricity	21,663.78	24,431.51	20,155.08	23,750.00	24,000.00	
04-4550-5060-207-000	Library, Water and Sewer	4,831.48	4,288.00	4,732.85	4,280.00	4,800.00	
04-4550-5060-208-000	Library, Telephone	6,673.98	7,354.17	6,610.22	7,500.00	7,300.00	
04-4550-5060-209-000	Library, Heating Oil	4,678.29	6,969.37	4,687.96	0.00	6,000.00	
04-4550-5060-210-000	Library, Natural Gas	5,165.50	5,031.53	2,997.54	5,200.00	5,500.00	
04-4550-5060-214-000	Library, Notices/Newspaper Ads	47.60	0.00	196.00	200.00	200.00	
04-4550-5060-217-000	Library, Asso.Dues/Fees	1,213.00	1,262.00	1,300.00	1,300.00	1,460.00	
04-4550-5060-224-000	Library, Building Maint.	4,462.35	5,479.04	4,931.29	4,400.00	5,700.00	
04-4550-5060-233-000	Library, Mileage Reim.	1,731.11	2,028.59	2,040.58	2,540.00	2,540.00	
04-4550-5060-235-000	Library, Registration Fees	1,845.61	1,131.00	3,244.00	2,200.00	3,200.00	
04-4550-5060-236-000	Library, Education Reim.	0.00	32.73	1,848.75	2,000.00	2,000.00	
04-4550-5060-237-000	Library, Training	210.43	280.33	404.07	500.00	500.00	

Run: 10/14/16 12:01PM		FY1	8 Dept Hea Town of Hudso	•			Page: 104 kcarpentier ReportBudgetMF
		1 FY14 Actuals	2 FY15 Actuals	3 FY16 Actuals	4 FY17 Budget	5 FY18 Dept Head Budget	
		As of June 2014	As of June 2015	As of June 2016	As of June 2017		
04-4550-5060-238-000	Library, Postage	9,004.02	1,833.33	1,686.83	1,900.00	1,900.00	
04-4550-5060-241-000	Library, Printing	227.05	2,905.76	204.30	500.00	500.00	
04-4550-5060-247-000	Library, Library Programs	15,707.32	17,168.40	17,001.48	17,000.00	17,300.00	
04-4550-5060-250-000	Library, Book Binding	0.00	0.00	0.00	100.00	100.00	
04-4550-5060-253-000	Library, Pest Control	500.00	500.00	500.00	275.00	550.00	
04-4550-5060-269-000	Library, Sotware Maintenance	18,092.73	16,907.95	19,451.21	17,200.00	19,000.00	
04-4550-5060-301-000	Library, Paper	1,781.18	2,348.04	1,643.00	2,500.00	1,800.00	
04-4550-5060-303-000	Library, Office Supplies	10,861.19	10,344.69	11,529.31	11,000.00	12,000.00	
04-4550-5060-304-000	Library, Gasoline	103.23	127.04	56.92	150.00	100.00	
04-4550-5060-322-000	Library, Janitorial Supplies	4,604.17	5,532.59	4,393.33	5,350.00	5,100.00	
04-4550-5060-326-000	Library, Furniture	0.00	102.43	4,749.61	500.00	500.00	
04-4550-5060-327-000	Library, Library Materials	69,588.04	84,303.20	73,148.92	76,400.00	76,000.00	
04-4550-5060-329-000	Library, Audio/Visual Materials	11,914.22	10,605.21	12,843.64	10,800.00	13,000.00	
04-4550-5060-340-000	Library, Sm. Operating Materials	89.60	169.50	36.85	200.00	200.00	
04-4550-5060-403-000	Library, Sm. Equipment	875.49	4,169.83	818.09	1,500.00	1,500.00	
04-4550-5060-404-000	Library, Lrg. Equipment	0.00	0.00	0.00	500.00	500.00	
04-4550-5060-411-000	Library, Computer Equipment	20,565.93	15,561.80	11,244.23	15,000.00	15,000.00	
04-4550-5060-412-000	Library, Computer Software	2,691.17	4,104.28	2,769.51	5,000.00	3,500.00	
ibrary Total		980,826.91	1,010,657.27	1,004,778.71	1,021,411.00	1,076,927.00	

Cmdty	5060 Rodgers Memorial Library	Sub TTL	FY17	FY 18	% Change
			Budget	Proposed	
1XX	Salary and Benefits	827,977	789,916	827,977	4.8%
202	Small Equipment Maintenance - (Offset by revenue - \$4,000)		6,500	8,500	30.8%
	RML - Copiers - lease at 4yrs (2,050) (not including overages) town lease \$2,000	4,050			
	RML - Security system maintenance contract and monitoring- Monadnock Security	1,000			
	RML - Fire systems (Protection One)	2,200			
	HML - Fire System - Protection One	100			
	RML - Projector maintenance agreement (Single Source)	200			
	RML - Generator maintenance contract (Milton Cat)	600			
	RML - Sprinkler System (Metro Swift)	350			
203	Small Equipment Repairs		1,000	1,000	0.0%
203	Equipment not covered by maintenance agreements	500	1,000	1,000	0.070
	Lawn mowers (2) & snow blowers (2) service	500			
		500			
204	Large Equipment/Hardware Maintenance		3,675	4,500	22.4%
	HML - Furnace Inspection and cleaning (\$300), Air conditioning service (\$100),	400			
	RML - HAVC System Maintenance (Harry Wells, maintenance contract and repairs)	3,150			
	RML - State Elevator inspection (\$125) and service (\$500)	625			
	HML -Lift (Yearly inspection \$125 and NE Lift Service \$200)	325			
205	Large Equipment Repairs		575	3,200	456.5%
	RML - Generator, Heating and Elevator repairs Age of building is causing repairs to equipment.	3,000		,	
	HML - Furnace and/or chimney repair	200			
201			22 550	24.000	1 10/
206	Electricity - (Offset by HML revenue of \$910)		23,750	24,000	1.1%
	RML - Based on expenses plus inflation	22,600			
	HML - Electricity for year partially offset by revenue	1,400			
207	Water/Sewer - (Offset by HML revenue of \$150)		4,280	4,800	12.1%
	RML- Based on bills per month plus small increase for inflation	4,370			
	HML \$230	230			
	RML Flow Testing (twice a year \$95 ea)	200			
208	Telephone/Telecommunications		7,500	7,300	-2.7%
	RML Phone Service (INET yearly plan)	2,550	ŕ	,	
	HML Telephone - \$0	0			
	Fairpoint Communication (FAST Line)	3,100			
	Fairpoint Communication (Dedicated line security systems and elevator)	1,260			
	Cell Phone	150			

Cmdty	5060 Rodgers Memorial Library	Sub TTL	FY17	FY 18	% Change
209	Heating Oil - (Off set by HML revenue of \$3900)			6,000	100.0%
	HML heating oil - \$6000	6,000			
210	Natural Gas		5,200	5,500	5.8%
210	Based on cost of last year plus adjustment for inflation.	5,500	5,200	5,500	3.8%
	Based on cost of last year plus adjustment for inflation.	5,500			
214	Notices/Newspaper Ads		200	200	0.0%
	Newspaper ads for events and employment	200			
217	Association Dues and Fees		1,300	1,460	12.3%
	American Library Association	210	,	,	
	Meri Hill Rock Co-op	50			
	New England Library Association	50			
	New England Historical Gen. Society	50			
	New Hampshire Historical Society	60			
	New Hampshire Society of Genealogists	25			
	New Hampshire Library Assoc.	660			
	CHILIS	65			
	READS (Reference and Young Adult Services)	50			
	URBAN Libraries	60			
	NH Library Trustees Assoc.	180			
224	Building Maintenance		4,400	5,700	29.5%
	RML - Grounds Maintenance/ Bark Mulch	1,200	1,100	2,700	27.570
	HML - Grounds Maintence	1,200			
	RML - Lawn Seasonal fertilizer and insect control on lawn	1,600			
	RML - Carpet, Tiles and window cleaning (Estimate \$900 each)	2,700			
	HML - Roof repairs	100			
233	Mileage Reimbursement		2,540	2,540	0.0%
	Employee reimbursement using own vehicles for library business,	2,540			
235	Registration Fees		2,200	3,200	45.5%
	Fees and Registration for Conferences and Workshops for staff members	3,200			

Cmdty	5060 Rodgers Memorial Library	Sub TTL	FY17	FY 18	% Change
236	Education Reimbursement		2,000	2,000	0.0%
	Staff attending professional development classes.	2,000	, í	· · · ·	
237	Training		500	500	0.0%
	Staff Development Day (all of staff for 1 day)	500			
238	Postage		1,900	1,900	0.0%
200	Postage for overdues, newsletters, mailing out books and materials to patrons and shut-ins.	1,900	1,500	1,000	0.070
		1,700			
241	Printing		500	500	0.0%
	Stationary, signs, and special programming (includes off site printing of some items)	500			
247	Library Programs		17,000	17,300	1.8%
	A Children's Programming - attendance increased with larger facility	6,600	í	,	
	B YA Programming	3,000			
	C Museum Passes	4,700			
	D Adult Programming	2,300			
	E Community Outreach	700			
250			100	100	0.00/
250	Book Binding	100	100	100	0.0%
	Book Binding	100			
253	Pest Control		275	550	100.0%
	RML - twice per year, exterior only	450			
	HML - Pest Control	100			
269	Software Maintenance Contracts		17,200	19,000	10.5%
	Library database (Opensource Evergreen Support cost and development)	11,000			
	Wireless printing program for all laptops through CASSIE (20 Laptops)	1,000			
	Server License	1,700			
	CASSIE - PC Print Management (20 licenses for stations)	700			
	Web Programs	4,600			
301	Paper		2,500	1,800	-28.0%
	For program flyers/newssletters/letterhead/envelopes/business cards/patron packets/forms,etc.	1,800			
303	Other Office Supplies		11,000	12,000	9.1%
303	For computer and office supplies, including printer cartridges/toner/additional copies/paper/cables,etc.	12,000	11,000	12,000	9.170
304	Gasoline		150	100	-33.3%
	Gasoline for snow blowers, lawnmowers, trimmers, etc. at \$2.50 per gallon	100			
322	Janitorial Supplies		5,350	5,100	-4.7%
	RML - Building cleaning supplies and materials	5,000			
	HML - Cleaning supplies and materials - \$100	100			
326	Furniture		500	500	0.0%
520	Miscellaneous furniture	500	500	200	0.070
Year 2018 Bud					

Cmdty	5060 Rodgers Memorial Library	Sub TTL	FY17	FY 18	% Change
327	Library Materials (Offset by fines and other revenue - \$12,000)		76,400	76,000	-0.5%
	Standing Orders	3,800			
	YA Material	5,500			
	Children's Materials	14,000			
	Adult Reference/Non-fiction	10,700			
	Adult Fiction	12,000			
	Periodicals	9,500			
	Indices (online subscription databases) / Downloadable books and music	20,500			
329	A/V Materials (Offset by fines and other revenue - \$6,000)		10,800	13,000	20.4%
	Adult Books on tape, DVD's, CD's, Children's video's, Documentaries	13,000			
340	Small Operating Material (Offset by trust funds - \$100)		200	200	0.0%
	NH State Library and archival materials	100			
	Zylonis Trust - Programs and Flowers (Off set by Zylonis Trust - \$100)	100			
403	Small Equipment (Offset by small equipment revenue - \$1500)		1,500	1,500	0.0%
	Replacement of printers, book scanners, fax and DVD player -Wireless Printer HP CP 152nw	1,500		,	
404	Large Equipment		500	500	0.0%
	Large Equipment	500			
411	New Computers (Offset by small equipment revenue - 2,400)		15,000	15,000	0.0%
	To replace oldest PC's or Laptops on a 5-yr rotation schedule (out of 42 PC/Laptop system).	15,000	,		
412	Computer Software		5,000	3,500	-30.0%
	Tech Soup License	500	,	,	
	Constant Contact/and e-mail vendor	400			
	Plymouth Rocket/LibCal online access program	1,200			
	Misc programs for computer cleaning programs	1,400			
	Summary				
	Salary and Benefits		789,916	827,977	4.8%
	Operating Budget		231,495	248,950	7.5%
	Total	(0)	1,021,411	1,076,927	5.4%
	Revenue to offset expenss less Budget deductions for Hills \$10,500		(\$30,500)	(\$30,960)	
	Total Budget less Revenue		990,911	1,045,967	5.6%

Town of Hudson Employee Wage & Benefit Detail Fiscal Year 2018 Budget Department 5060 Rodgers Memorial Library

Employee Name	Employee Title	Date of Hire		Annual Wages	Flex	FICA/ Medicare	Pension	Health Insurance	Dental Insurance	Life & Disability Insurance	Total Benefits	Total Wage & Benefits
FULL TIME EM	IPLOYEES											
Butler, Kate	Librarian	FT 6/5/2011	20.14 per hour	\$41,891	\$12,429	\$4,155	\$4,767	\$0	\$1,876	\$451	\$2,327	\$65,570
Carle, Ann	Librarian	FT 6/1/2003	19.63 per hour	\$40,830	\$2,218	\$3,293	\$4,646	\$13,122	\$533	\$446	\$14,101	\$65,089
Open Position	Assistant Librarian		15,00 per hour	\$31,200	\$0	\$2,387	\$3,551	\$21,357	\$1,876	\$451	\$23,684	\$60,821
Gagnon, Robert	Custodian-Facilities	9/11/1978	21.67 per hour	\$45,074	\$0	\$3,448	\$5,129	\$21,357	\$1,876	\$494	\$23,727	\$77,379
Martel, Elizabeth	Librarian	1/3/2006	20.14 per hour	\$41,891	\$0	\$3,205	\$4,767	\$9,887	\$533	\$457	\$10,878	\$60,741
Matthews, Charles	s Director	3/26/2012	31.10 per hour	\$64,688	\$13,367	\$5,971	\$7,361	\$0	\$0	\$633	\$633	\$92,021
Paradise, Kristen	Assistant Librarian	2/28/2005	16.57 per hour	\$34,466	\$0	\$2,637	\$3,922	\$9,887	\$533	\$378	\$10,798	\$51,822
Pilla, Linda	Librarian	FT 6/15/2015	18.5 per hour	\$38,480	\$5,716	\$3,381	\$4,379	\$0	\$0	\$421	\$421	\$52,377
Sandin, Victoria	Librarian		17.50 per hour	\$36,400	\$5,200	\$3,182	\$4,142	\$0	\$1,876	\$388	\$2,264	\$51,189
	Total Full Time # 101		_	\$374,920	\$38,930	\$31,659	\$42,666	\$75,611	\$9,104	\$4,118	\$88,834	\$577,009
PART TIME EM	IPLOYEES		_									-
Balletto, Ruth	Library Page	4/18/2016	14 hrs X \$8.5	\$6.188	\$0	\$473	\$0	\$0	\$0	\$0	\$0	\$6.661
	Library Assistant	1/15/2014	14 hrs X 11.73	\$8,539	\$0	\$653	\$0	\$0	\$0	\$0	\$0	\$9,193
Ellis, Amanda	Library Assistant	3/12/2014	21 hrs X \$11.73	\$12,809	\$0	\$980	\$0	\$0	\$0	\$0	\$0	\$13,789
Friedman, Amy	Librarian	7/2/2004	28 hrs X \$19.12	\$27,839	\$0	\$2,130	\$0	\$17,715	\$696	\$0	\$18,412	\$48,380
, ,	Library Assistant	1/17/2013	28 hrs X \$11.98	\$17,443	\$0	\$1,334	\$0	\$0	\$0	\$0	\$0	\$18,777
Hewey, Brian	Systems Administrator	6/25/1997	14 hrs X \$22.95	\$16,708	\$0	\$1,278	\$0	\$0	\$0	\$0	\$0	\$17,986
Jasper, Laurie	Library Assistant	7/15/2013	18 hrs X \$11.73	\$10,979	\$0	\$840	\$0	\$0	\$0	\$0	\$0	\$11,819
Khalid. Aisha	Library Page	9/20/2014	8 hrs X \$8.67	\$3,607	\$0	\$276	\$0	\$0	\$0	\$0	\$0	\$3,883
King, Duane	Library Assistant	8/25/2011	28 hrs X \$12.49	\$18,185	\$0	\$1,391	\$0	\$0	\$0	\$0	\$0	\$19,577
Levesque, Sarah A	~	9/13/2011	12 hrs X \$8.67	\$5,410	\$0	\$414	\$0	\$0	\$0	\$0	\$0	\$5,824
Masse, Karyn	Library Assistant	5/13/2014	28 hrs X \$13.	\$18,928	\$0	\$1,448	\$0	\$0	\$0	\$0	\$0	\$20.376
Nappo, Karen	Library Assistant	11/30/2015	18 hrs X \$11.67	\$10,923	\$0	\$836	\$0	\$0	\$0	\$0	\$0	\$11,759
Richardson, Brett	•	5/9/2016	12 hrs X \$8.5	\$5,304	\$0	\$406	\$0	\$0	\$0	\$0	\$0	\$5,710
Rosenstein, Glenn	a Library Assistant	7/19/2010	20 hrs X \$12.75	\$13,260	\$0	\$1,014	\$0	\$0	\$0	\$0	\$0	\$14,274
	a Library Assistant	3/7/2006	28 hrs X \$13.00	\$18,928	\$0	\$1,448	\$0	\$0	\$0	\$0	\$0	\$20,376
Votour, Gina	Library Assistant	6/6/2016	14 hrs X \$11.5	\$8,372	\$0	\$640	\$0	\$0	\$0	\$0	\$0	\$9,012
Young, Lauren	Library Assistant	5/31/2016	14 hrs X \$11.5	\$8,372	\$0	\$640	\$0	\$0	\$0	\$0	\$0	\$9,012
Parttime Salary In				\$4,236	\$0	\$324	\$0	\$0	\$0	\$0	\$0	\$4,560
······,,	Total Part Time # 102		-	\$216,030	\$0	\$16,526	\$0	\$17,715	\$696	\$0	\$18,412	\$250,968
TOTAL 5060				\$590,950	\$38,930	\$48,186	\$42,666	\$93,327	\$9,800	\$4,118	\$107,245	\$827,977
			=			,	, ,. ,.			. ,	,	,

Run: 10/14/16 12:01PM		FY18 Dept Head Budget Town of Hudson, NH										
		1 FY14 Actuals	2 FY15 Actuals	3 FY16 Actuals	4 FY17 Budget	5 FY18 Dept Head Budget						
		As of June 2014	As of June 2015	As of June 2016	As of June 2017							
Conservation Fund												
5586 Conservation Commis	ssion											
06-4619-5586-202-000	Conserv Comm, Sm. Equipment Mtce.	289.33	0.00	31.98	300.00	300.00						
06-4619-5586-214-000	Conserv Comm, Notices, News Ads	156.98	0.00	0.00	100.00	100.00						
06-4619-5586-215-000	Consv Comm, Publications	80.00	56.00	0.00	100.00	100.00						
06-4619-5586-217-000	Conserv Comm, Assoc Dues/Fees	849.00	1,284.00	1,347.00	600.00	1,200.00						
06-4619-5586-235-000	Conserv Comm, Registration Fees	70.00	25.00	170.00	150.00	150.00						
06-4619-5586-238-000	Conserv Comm, Postage	0.00	0.00	0.00	200.00	200.00						
06-4619-5586-241-000	Conserv Comm, Printing, Stationary	240.00	0.00	0.00	300.00	300.00						
06-4619-5586-252-000	Conserv Comm, Prof Services	56,283.64	84,585.00	85,358.00	32,600.00	34,100.00						
06-4619-5586-303-000	Conserv Comm, Office Supplies	0.00	0.00	0.00	100.00	100.00						
06-4619-5586-450-000	Conserv Comm, CRF (Pond Reclamati	1.00	1.00	12,313.00	12,313.00	12,313.00						
Conservation Commission	Total	57,969.95	85,951.00	99,219.98	46,763.00	48,863.00						

Cmdty	5586 Conservation Commission	Unit	Price/Unit	Sub TTL	FY17	FY18	% Change
1XX	Temporary Part-time Salary and Taxes				0	0	0.0%
202	Small Equipment Maintenance			0	300	300	0.0%
214	Notices/News Ads			300	100	100	0.0%
215	Publications			100	100	100	0.0%
	11 Books - NH Planning and Land Use Regulation			100			
217	Assoc Dues and Fees NH Association of Conservation Commissions			1,200	600	1,200	100.0%
235	Registration Fees NH Conservation Commission Annual meetings and other related seminars			150	150	150	0.0%
238	Postage			150	200	200	0.0%
230	monthly committee meetings			200	200	200	0.0%
241	Printing Open Space Plan			300	300	300	0.0%
252	Other Professional Services			500	32,600	34,100	4.6%
	Volunteer Lake Assessment Program water testing			1,600	52,000	51,100	1.070
	Lake Host Program Invasive Weed Control (Herbicide at Ottarnic Pond and DASH at Robinson and Ottarnic Pond	ls)		4,500 25,000			
	Town Land Stewardship (NEW)			3,000			
303	Office Supplies notebooks, bindrs, etc for committee			100	100	100	0.0%
450	Capital Reserve Fund (Pond Reclamation)				12,313	12,313	0.0%
	note: this was a separate warrant article in FY11 for \$10,000 Consistent with Pond Remediation Plan submitted to BoS on 19 Feb 2013			12,313			
	Summary						
	Salary and Benefits				0	0	0.0%
	Operating Budget				46,763	48,863	4.5%
	Total			-	46,763	48,863	4.5%

Potential Revenue:

Control Grants for Exotic Aquatic Plants (NHDES) 40% refund of Exotic Aquatic Plants Control Expenditures (DASH Ops and Herbicide Treatment) = \$10,000

Town of Hudson, NH Town Clerk / Tax Collector Salary Increase Proposal Fiscal Year 2018

	_	Current Salary	Increase at 2.0%	Proposed Salary
Salary		\$54,921	\$1,098	\$56,019
FICA/Medicare	7.65%	\$4,201	\$84	\$4,285
Pension	11.38%	\$6,250	\$125	\$6,375
Total Cost	_	\$65,372	\$1,307	\$66,680
Tax Rate Impact			\$0.00	

Town of Hudson, NH Town Clerk / Tax Collector Salary History Fiscal Year 2018

	-	Current Salary	% Increase
Fiscal Year 2006		\$48,922	4.0%
Fiscal Year 2007		\$50,877	3.0%
Fiscal Year 2008	*	\$52,403	0.0%
Fiscal Year 2009		\$52,403	0.0%
Fiscal Year 2010		\$52,403	0.0%
Fiscal Year 2011		\$52,403	0.0%
Fiscal Year 2012		\$52,403	0.0%
Fiscal Year 2013		\$52,403	0.0%
Fiscal Year 2014		\$52,403	0.0%
Fiscal Year 2015		\$53,844	2.75%
Fiscal Year 2016		\$54,921	2.00%
Fiscal Year 2017		\$54,921	0.00%

* Patricia Barry appointed Town Clerk/Tax Collector July 10, 2007.

Fiscal Year 2018 Warrant Article Wage and Benefit Increases for Full Time Employees of Rodgers Memorial Library

Shall the Town vote to raise and appropriate the sum of \$8,925 which represents a 2% increase in wages and benefits for the nine full time employees of the Rodgers Memorial Library. (This appropriation is in addition to the Operating Budget.)

Town of Hudson Employee Wage & Benefit Detail Fiscal Year 2018 Budget Department 5060 Rodgers Memorial Library

Employee Name	Employee Title	Date of Hire		Annual Wages	Flex	FICA/ Medicare	Pension	Health Insurance	Dental Insurance	Life & Disability Insurance	Total Benefits	Total Wage & Benefits
FULL TIME EM	IPLOYEES											
Butler, Kate	Librarian	FT 6/5/2011	20.14 per hour	\$41,891	\$12,429	\$4,155	\$4,767	\$0	\$1,876	\$451	\$2,327	\$65,570
Carle, Ann	Librarian	FT 6/1/2003	19.63 per hour	\$40,830	\$2,218	\$3,293	\$4,646	\$13,122	\$533	\$446	\$14,101	\$65,089
Open Position	Assistant Librarian		15,00 per hour	\$31,200	\$0	\$2,387	\$3,551	\$21,357	\$1,876	\$451	\$23,684	\$60,821
Gagnon, Robert	Custodian-Facilities	9/11/1978	21.67 per hour	\$45,074	\$0	\$3,448	\$5,129	\$21,357	\$1,876	\$494	\$23,727	\$77,379
Martel, Elizabeth	Librarian	1/3/2006	20.14 per hour	\$41,891	\$0	\$3,205	\$4,767	\$9,887	\$533	\$457	\$10,878	\$60,741
Matthews, Charle	s Director	3/26/2012	31.10 per hour	\$64,688	\$13,367	\$5,971	\$7,361	\$0	\$0	\$633	\$633	\$92,021
Paradise, Kristen	Assistant Librarian	2/28/2005	16.57 per hour	\$34,466	\$0	\$2,637	\$3,922	\$9,887	\$533	\$378	\$10,798	\$51,822
Pilla, Linda	Librarian	FT 6/15/2015	18.5 per hour	\$38,480	\$5,716	\$3,381	\$4,379	\$0	\$0	\$421	\$421	\$52,377
Sandin, Victoria	Librarian	12/16/2014	17.50 per hour	\$36,400	\$5,200	\$3,182	\$4,142	\$0	\$1,876	\$388	\$2,264	\$51,189
	Total Full Time # 101		=	\$374,920	\$38,930	\$31,659	\$42,666	\$75,611	\$9,104	\$4,118	\$88,834	\$577,009

Recreation Department FY 2018 Warrant Article

Part Time to Full Time – Senior Services Coordinator

Shall the Town of Hudson raise and appropriate the sum of \$19,807 which represents the cost of wages and benefits to convert the Senior Services Coordinator position from part-time to full time. This full time position will allow for extended hours at the Senior Center to include opening on Fridays allowing for extended programming.

Town of Hudson, NH Senior Services Coordinator Position Upgrade FY 2018 Budget

	aagot	
		Full-time
	Now	w/ Opt Out
weekly hours	29.5	40
weeks	52	52
annual hours	1,534	2,080
Salary	24,659	33,436
Flex		5,716
Taxes (7.65%)	1,886	2,995
Pension (11.38%)		3,805
Health		-
Dental		-
Disability Insurance and Life		400
Total Expense	26,546	46,352
Annual Inc	crease	19,807

assume eligible for family flex

prepared by: K. Carpentier

Warrant Article

Funding for Capital Reserve Funds from Unassigned Fund Balance

Shall the Town of Hudson vote to raise and appropriate the sum of \$357,000 of which \$119,000 will be added to the Communications Equipment and Infrastructure Capital Reserve Fund previously established, \$119,000 will be added to the Recreation Field Construction Capital Reserve Fund previously established, and \$119,000 will be added to Major Repairs to Town Buildings Capital Reserve Fund previously established? This sum to come from the June 30, 2016 Unassigned Fund Balance. No amount to be raised from taxation. This appropriation is in addition to Article ____ the Operating Budget.

Warrant Article

Discontinue Capital Reserve Funds

Shall the Town of Hudson vote to discontinue the following Capital Reserve Funds:

Cable Access Center (TV) CRF	created in 2001
Future Senior Center CRF	created in 2009
Library Expansion CRF	created in 1987
Lowell/River Road CRF	created in 1989
Merrifield Park Pond CRF	created in 1992
Merrimack River Boat Ramp CRF	created in 1995

Said funds, with accumulated interest to date of withdrawal, are to be transferred to the Town of Hudson's General Fund Unassigned Fund Balance. The purposes of the above Capital Reserve Funds are no longer valid so a majority vote is needed to discontinue them. No amount to be raised from taxation.

Ş	5	ΤΟΫ	N OF HUD	SON	NUSSON NEW TRANSPORT
Ĺ	*	Truste Edmond Duchesne	es of the Trust Harry Schibanoff	E Fund Leonard T. Lathrop	ALL THE REAL PROPERTY OF THE R
4	12 Sc	1001 Street • Hudson, New	/ Hampshire 03051 • Tel:	: 603-886-6000 • Fax: 603	-598-6481

MEMORANDUM

	(ba)
TO:	Board of Selectmen
FROM:	Trustees of Trust Funds

- DATE: 4/25/16
- **RE:** Discontinue Old Capital Reserve Funds

The Trustees of Trust Funds would like to be placed on the next agenda to discuss the disposition of some older Capital Reserve Funds. Please see the attached proposed warrant article.

Cc: KC File

Cable Television Access Center CRF

Established: 3/13/2001

Donor: Town of Hudson

Initial Contribution: \$15,000.00

Purpose: Purchase/Lease Building To establish a Capital Reserve Fund under RSA 35:1 to purchase land and/or

Buildings to create a Cable Television Access Center and to raise and appropriate

\$15,000 to be placed in this fund. This sum is to come from the cable television

Franchise fees.

Agents to expend = Town Meeting Vote

Established, Town Election 3/13/2001, Warrant Article #33

Future Senior Center CRF

Established: 3/10/2009

Donor: Town of Hudson

Initial Contribution: \$50,000.00

Purpose:

The Town of Hudson voted to establish a Capital Reserve Fund under the Provisions of RSA 35:1 for the purposes of purchasing, building, leasing or renting a Facility for a Senior Center to be known as the "Senior Center Capital Reserve Fund" and to raise and appropriate the sum of \$50,000 to be placed in said fund. Agents to expend = BOS Town Meeting 3/10/09, Warrant Article 16

 Library Expansion CRF

 Established:
 6/30/1987

 Donor:
 Town of Hudson

 Initial Contribution:
 S18,000.00

 Purpose:
 Build or Expand Library

 R86-32 Resolution concerning the appropriation of \$18,000 to Capital Reserve Fund

 Created by Warrant Article #49, March 1985 Town meeting, for the purpose of

 Expanding or creating additional facilities of the town Library System.

 Agents to expend = Library Trustees

 Town Meeting 18 March 1985, Warrant Article #49

 Town Meeting 18 March 1995, Warrant Article #48

 Town Meeting 12 March 2002, Warrant Article #28

Lowell/River Road CRF
Established: 1/27/89
Donor: Town of Hudson
Initial Contribution: \$1,668.04 Purpose: Lowell River Road Upgrade
Resolved by the Town Council of the Town of Hudson that a Capital Reserve fund is
Hereby established for the purpose of funding improvements to the Lowell Road/River
Road corridor. The funds from the accounts, in conjunction with contributions from
Developments, affecting the corridor, shall be used only for those improvements
Recommended in the Lowell Road/River Road corridor study prepared by Vanesse/Hangen
Assoc. In 1984-85; or any amendment or update relating to that study; or any engineering
Or property acquisition related thereto; and further that any unexpended balance
Remaining from funds appropriated for the same purpose by Article #18, March 1985 Town
Meeting, be transferred into said Capital Reserve Fund.
Agents to expend = Town Meeting Vote

Merrifield Park Pond CRF

Established: 4/15/1992

Donor: Town of Hudson

Initial Contribution: \$750.00 Purpose: Restoration of Merrifield Park

R92-25 The town council accepts a donation from Wal-Mart Foundation in the amount of \$750 for Merrifield Park Pond project for city park restoration and clean up, and to deposit Those funds with the Trustees of Trust Funds to be used for the restoration and clean up of "Merrifield Park Pond Project", and that the Hudson governing body, be it Town council or Town Selectmen, be named as agents of the fund. Adopted 3/23/92. Agents to expend = BOS

Merrimack River Boat Ramp CRF	
Established: 7/1/1995	
Donor: Town of Hudson	
Initial Contribution: \$10,300.00	Purpose: Build Access to River
	To establish a Capital Reserve Fund under the provisions or RSA 35:1 for the purpose of
	Constructing a boat ramp and to raise and appropriate the sum of \$10,300 to be placed in
	The fund and to designate the Board of Selectmen as agents to expend. Article #30
	"Merrimack River Boat Ramp at Merrill Park Construction Project, Capital Reserve Fund".
	Agents to expend = BOS

Hudson Fire Department FY 2018 Warrant Article Construction of a New Fire Station

Shall the Town of Hudson vote to raise and appropriate the sum of \$2,900,000 for the design and construction of a new fire station on Town-owned land located on Lowell Road, and authorize the issuance of \$2,900,000 of bonds or notes in accordance with the provisions of Municipal Finance Act (RSA Chapter 33), and authorize the Board of Selectmen to issue and sell such bonds or notes and to determine the rate of interest thereon, and further raise and appropriate the sum of \$79,405 for the purpose of paying 2017-2018 bond issuance cost and interest on said general obligation bonds or notes.

NH Municipal Bond Bank 25 Triangle Park Drive Concord, NH 03301

LEVEL PRINCIPAL 10 YEAR **ESTIMATED** DEBT SCHEDULE FOR TOWN OF HUDSON

2015 ASSESSED VALUATION:	\$2,606,159,920
ESTIMATED YEARLY INCREASE:	0%
DATE PREPARED:	08/22/16
BONDS DATED: JUNE 2017	08/15/17
INTEREST START DATE: 211 Days	07/14/17
FIRST INTEREST PAYMENT:	02/15/18
NET INTEREST COST:	1.7300% *

DEDT									
DEBT	PERIOD	PRINCIPAL				TOTAL	CALENDAR YEAR	ASSESSED	CY-EST. TAX
YEAR	ENDING	OUTSTANDING	PRINCIPAL	RATE	INTEREST	PAYMENT	TOTAL PAYMENT	VALUATION	RATE INC.
	02/15/18				\$29,405.19	\$29,405.19			
1	08/15/18	\$2,900,000.00	\$300,000.00	1.730%	25,085.00	325,085.00	\$354,490.19	\$2,606,159,920	0.14
	02/15/19				22,490.00	22,490.00			
2	08/15/19	2,600,000.00	300,000.00	1.730%	22,490.00	322,490.00	344,980.00	2,606,159,920	0.13
	02/15/20				19,895.00	19,895.00			
3	08/15/20	2,300,000.00	300,000.00	1.730%	19,895.00	319,895.00	339,790.00	2,606,159,920	0.13
	02/15/21				17,300.00	17,300.00			
4	08/15/21	2,000,000.00	300,000.00	1.730%	17,300.00	317,300.00	334,600.00	2,606,159,920	0.13
	02/15/22				14,705.00	14,705.00			
5	08/15/22	1,700,000.00	300,000.00	1.730%	14,705.00	314,705.00	329,410.00	2,606,159,920	0.13
	02/15/23				12,110.00	12,110.00			
6	08/15/23	1,400,000.00	300,000.00	1.730%	12,110.00	312,110.00	324,220.00	2,606,159,920	0.12
	02/15/24				9,515.00	9,515.00			
7	08/15/24	1,100,000.00	300,000.00	1.730%	9,515.00	309,515.00	319,030.00	2,606,159,920	0.12
	02/15/25				6,920.00	6,920.00			
8	08/15/25	800,000.00	300,000.00	1.730%	6,920.00	306,920.00	313,840.00	2,606,159,920	0.12
	02/15/26				4,325.00	4,325.00			
9	08/15/26	500,000.00	250,000.00	1.730%	4,325.00	254,325.00	258,650.00	2,606,159,920	0.10
	02/15/27				2,162.50	2,162.50			
10	08/15/27	250,000.00	250,000.00	1.730%	2,162.50	252,162.50	254,325.00	2,606,159,920	0.10
	TOTALS	:	======================================	=	\$273,335.19	======================================	======================================		

*Interest rate received in our June 2016 bond issue. Subject to change if rates increase or decrease from now until June 20



Warrant Article Construction of a New Fire Station

Shall the Town of Hudson vote to raise and appropriate the sum of \$2,900,000 for the design and construction of a new fire station on Town-owned land located on Lowell Road, and authorize the issuance of \$2,900,000 of bonds or notes in accordance with the provisions of Municipal Finance Act (RSA Chapter 33), and authorize the Board of Selectmen to issue and sell such bonds or notes and to determine the rate of interest thereon, and further raise and appropriate the sum of \$79,405.19 for the purpose of paying 2017-2018 bond issuance cost and interest on said general obligation bonds or notes.

This Warrant Article represents the design and construction cost of a new fire station for South Hudson. This will replace the current facility located at 88 Burns Hill Road. As the Fire Department reviewed with the Capital Improvement Committee, there is a need to develop a long term plan for this facility.

Station 4 - 88 Burns Hill Road

- This station was built in 1981 and originally staffed by members of the Call Department
- In 2001 this station was opened on 24 hours a day, seven days a week
- Facility has had no major upgrades since being opened
- Currently operates on a private sewer and well, with an oil heating system

Proposed Station 4 - 204 Lowell Road

- Proposed facility would construct a modern fire station with much needed firematic support functions
- Proposed location would sit on Town owned property
- New facility would have Town of Hudson water and sewer, with a natural gas heating system
- New location supports the Fire Department deployment plan
- New location would offer an improved response district

HUDSON, MAR FIRE 1924 FIRE DEPT.

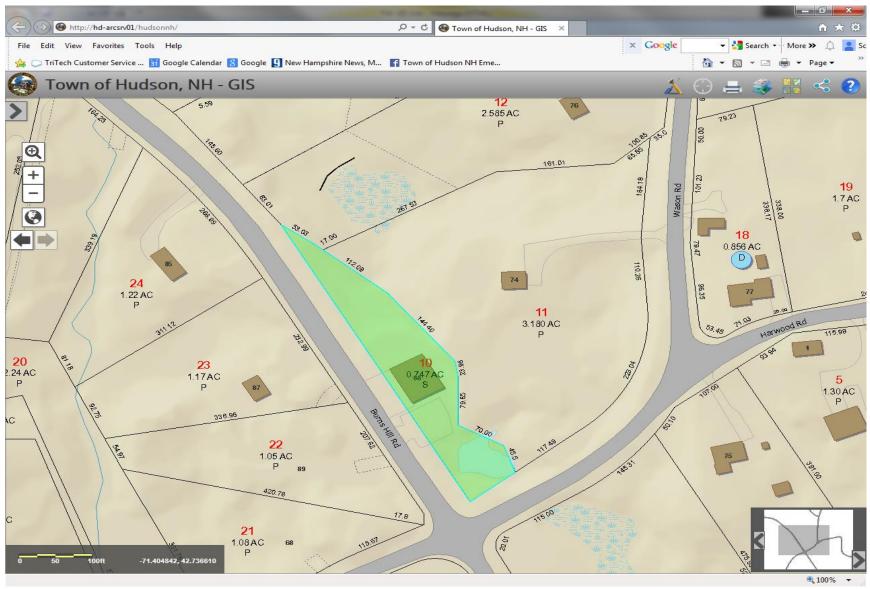
HUDSON FIRE DEPARTMENT

PROPOSED WARRANT CONSTRUCTION OF A NEW FIRE STATION

Burns Hill Fire Station - Current

- Station 4 88 Burns Hill Road
- This station was built in 1981 and originally staffed by members of the Call Department
- In 2001 this station was opened 24 hours a day, seven days a week
- This facility has not had any major updates since being opened
- Currently operates on a private sewer and well, with an oil heating system

Burns Hill Fire Station - Current



Burns Hill Fire Station

- Current facility does not lend itself to renovation without additional space being added
- Expansion at the current location would be difficult
- Investment into this location will not assist with response times in district 4

Protective Clothing Cleaning and Storage

Current Facility




New Facility



Apparatus Floor

Current Facility







Office Space

Current Facility



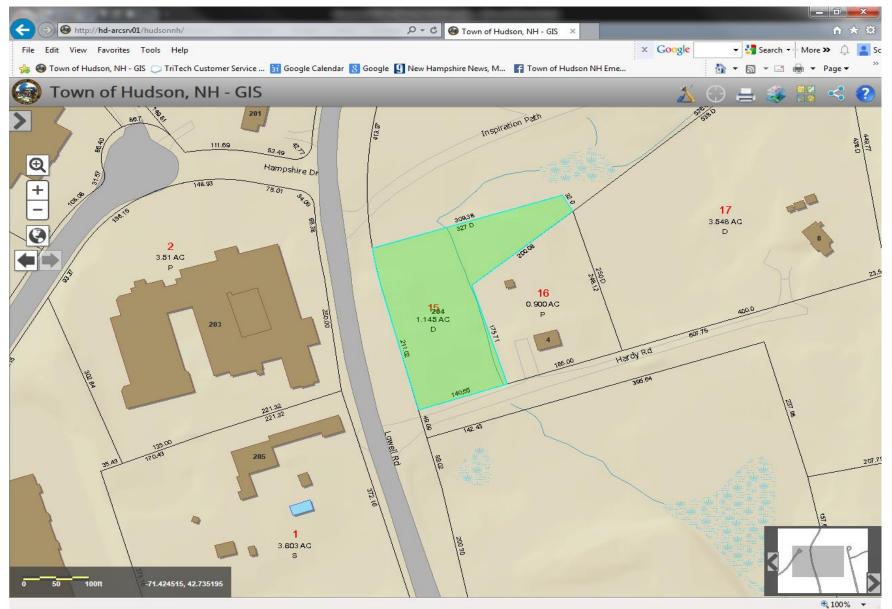




Proposed Facility

- New location 204 Lowell Road
- Proposed facility would construct a modern fire station with much needed firematic support functions
- Proposed location would sit on Town owned property
- New facility would have Town of Hudson water and sewer, with a natural gas heating system
- New location supports the Fire Department deployment plan
- New location would offer an improved response district

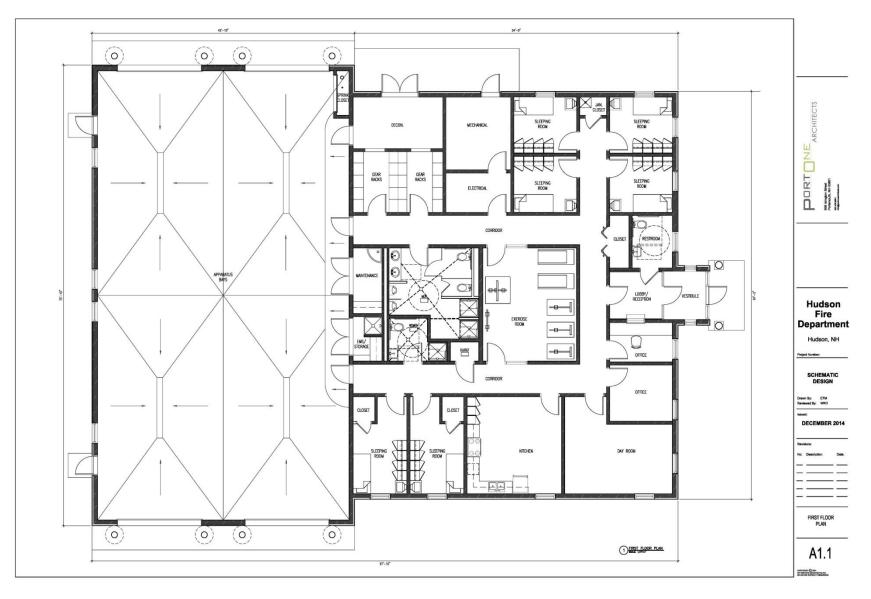
Proposed Location



Proposed Facility



Proposed Facility



Ambulance Replacement

Shall the Town of Hudson vote to raise and appropriate the sum of \$200,000 for the purpose of purchasing a replacement ambulance and to authorize the withdrawal of \$200,000 from the Ambulance Capital Reserve Account.

<u>Rationale</u>

This new ambulance would replace the 2009 AEV Ambulance that responds out of the Burns Hill Station.

The Town of Hudson maintains a capital reserve fund for the replacement of ambulances. The replacement program was established several years ago and continues to be successful. The Hudson Fire Department operates three front line ambulances. One out of each Fire Station. They are on a rotational replacement plan that has each ambulance being replaced every eight years. The funding of the project will come from the Ambulance Capital Reserve Account that was established to support the purchasing of Ambulance and Capital EMS Equipment.

This unit will be assigned to the Burns Hill Road Fire Station, serving as the front line ambulance for the southern end of Hudson.

EMS Program	FY 2018	FY 2019	FY 2020	FY 2021	FY 2022	FY 2023	FY 2024	FY 2025	FY 2026	FY 2027	FY 2028	FY 2029	FY 2030	FY 2031
2016 Ambulance Ford AEV							New Ambula nce							
2009 Ambulance Ford AEV	New Ambula nce									New Ambula nce				
2012 Ambulance Chevrolet Osage				New Ambula nce									New Ambula nce	

Pumper Replacement

Shall the Town of Hudson vote to raise and appropriate the sum of \$550,000 for the purpose of purchasing and fitting up a replacement pumper and to authorize the withdrawal of \$200,000 from the Fire Apparatus Capital Reserve Account and to appropriate \$350,000 from the unassigned fund balance.

Rationale

This new piece of equipment will replace two outdated pumpers that are currently part of the fleet. Both of these units were purchased as 15 year units in 1997 and 1998. They have served the town well and through our preventative maintenance program we have been able to extend their service life over the 15 year mark.

The requested piece of equipment will be the first out piece of fire apparatus at the Robinson Road Fire Station.

With the changes to our emergency response request and the changes to our deployment plan we believe this is the correct time to reduce our fleet by one pumper. So we are recommending to the Board of Selectmen that we trade both the 1997 and 1998 Emergency One pumpers in towards this purchase. This will not affect our overall ability to respond or impact our ISO rating.

We would further recommend that the Board of Selectmen consider lease purchasing of this unit. This would allow for the funding of this project to be spread out over a defined number of years.

Trucks (Heavy / Medium)	FY 2018	FY 2019	FY 2020	FY 2021	FY 2022	FY 2023	FY 2024	FY 2025	FY 2026	FY 2027	FY 2028	FY 2029	FY 2030	FY 2031
1995 Ladder HME Smeal (Scheduled FY 15)			New Ladder											
	<u>6889,220,000,000</u>	tine og stillet		un de la production L	eller solle en	<u>i esta de la comp</u>	and the second		Berensenta)				1999 and an and a state of the	New generation.
1997 Pumper Freightliner / E-One	New Pumper													
1998 Pumper Freightliner / E-One	New Pumper													
2006 Pumper KME Predator							New Pumper							
2008 Pumper Pierce Saber											New Pumper			
	aanta soo oo ka			- 1940 and a second sec				light starts mark the	Sector	e gangang				angegi processi (pr
2000 Brush Unit Ford F350														New Brush Unit
2001 Brush Unit Ford F350			Refurb Brush Unit											-
	an an Alberta	- pesselene	anti ang padi) <u>an e para s</u> ta est	<u> Addigene</u> us	. an Angeleige		a an	With the second of the
2011 Tanker International Pierce														New Tanker
2014 Squad Ford Alexis			New Chasis Refurb					New Squad					New Chasis Refurb	

